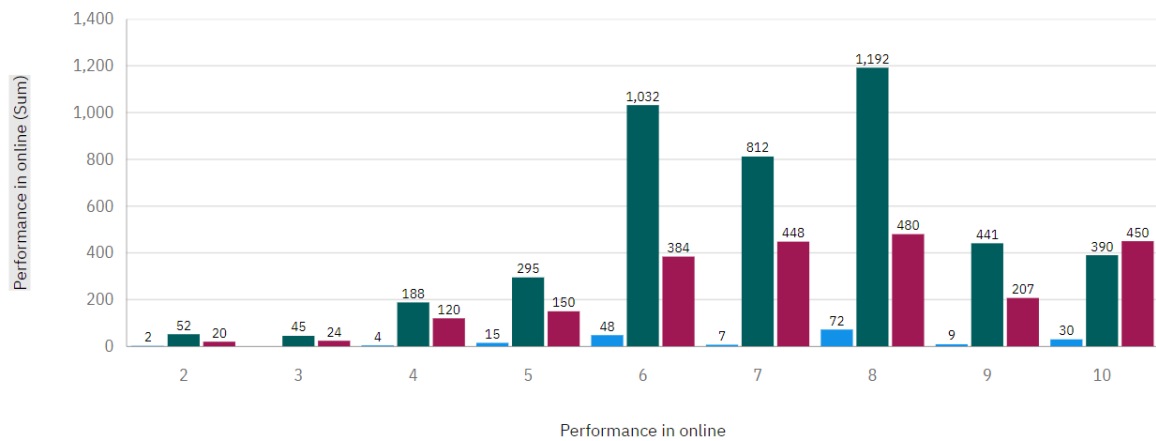


### Performance in online by Performance in online colored by Device type used to attend classes

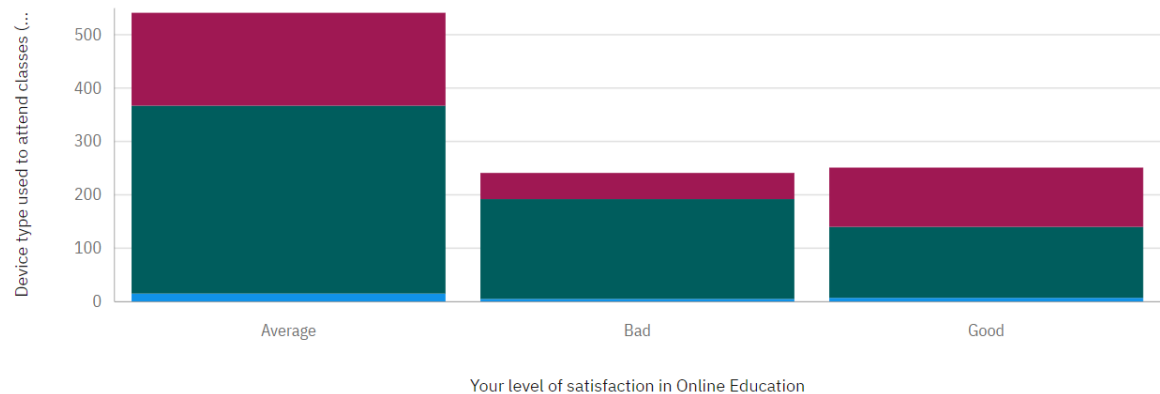


Device type used to attend classes  
 Desktop Laptop Mobile



### Device type used to attend classes by Your level of satisfaction in Online Education colored by Device type used to attend classes

Device type used to attend classes  
 Desktop Laptop Mobile

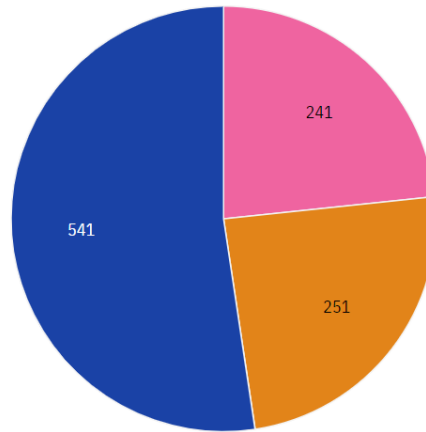


## Your level of satisfaction in Online Education by Your level of satisfaction in Online Education



Your level of satisfaction in Online Education

Bad Good Average



## Level of Education by Level of Education



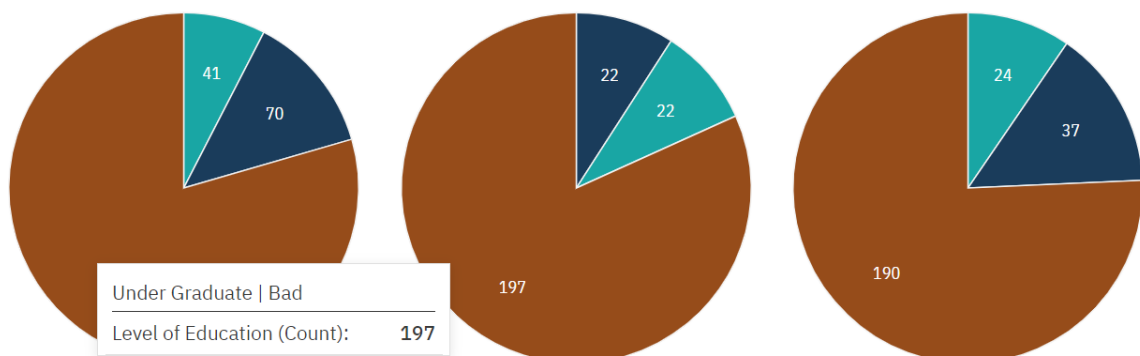
Level of Education

Post Graduate School Under Graduate

Average

Bad

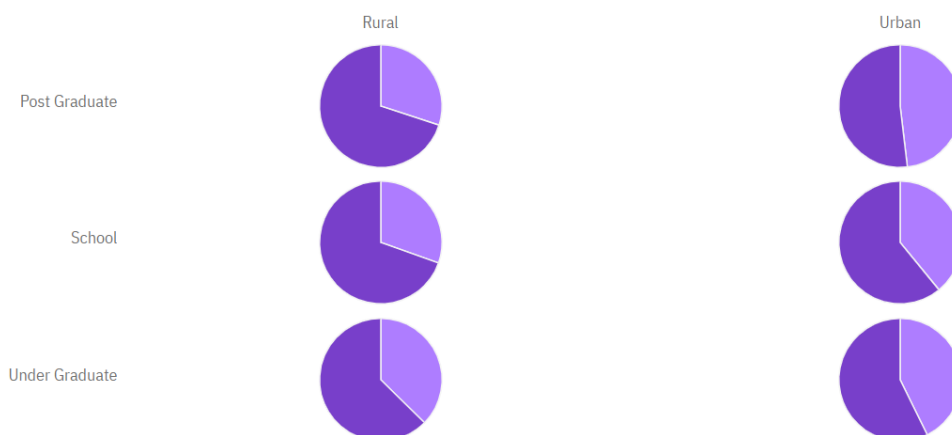
Good



## Gender by Gender



Gender  
● Female ● Male



## Device type used to attend classes for Device type used to attend classes, Gender and Economic status

| Device type used to attend classes |              | Desktop    | Laptop | Mobile | Summary |
|------------------------------------|--------------|------------|--------|--------|---------|
| Female                             | Middle Class | 7          | 249    | 129    | 385     |
|                                    | Poor         | (no value) | 4      | 16     | 20      |
|                                    | Rich         | (no value) | 13     | 1      | 14      |
|                                    | Summary      | 7          | 266    | 146    | 419     |
| Male                               | Middle Class | 20         | 377    | 172    | 569     |
|                                    | Poor         | (no value) | 14     | 15     | 29      |
|                                    | Rich         | (no value) | 15     | 1      | 16      |
|                                    | Summary      | 20         | 406    | 188    | 614     |
| Summary                            |              | 27         | 672    | 334    | 1,033   |

| Gender         | Level of Education | Level of Education | Number of Subjects |
|----------------|--------------------|--------------------|--------------------|
| Female         | Post Graduate      | 53                 | 14                 |
|                | School             | 32                 | 7                  |
|                | Under Graduate     | 334                | 13                 |
| <b>Summary</b> |                    | 419                | 17                 |
| Male           | Post Graduate      | 76                 | 14                 |
|                | School             | 55                 | 8                  |
|                | Under Graduate     | 483                | 18                 |
| <b>Summary</b> |                    | 614                | 18                 |
| <b>Summary</b> |                    | 1,033              | 20                 |

