



## ONLINE EDUCATION ANALYTICS STORY

How students are performing in online education system?

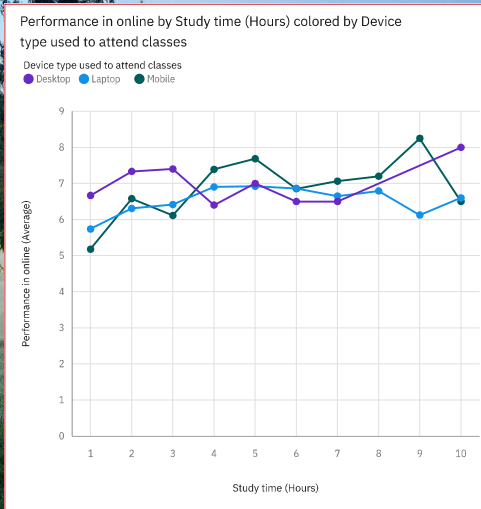
What is the impact of location on performance of student?

What is performance based on gender?

Let's Understand

# ONLINE EDUCATION ANALYTICS STORY

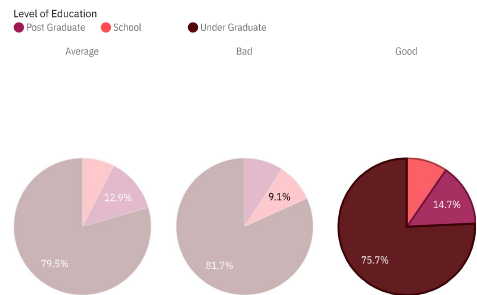
Performance in online is most unusual when the combinations of Study time (Hours) and Device type used to attend classes are 1 and Mobile, 5 and Mobile and 1 and Laptop.



# ONLINE EDUCATION ANALYTICS STORY

Level of Education by Level of Education

1



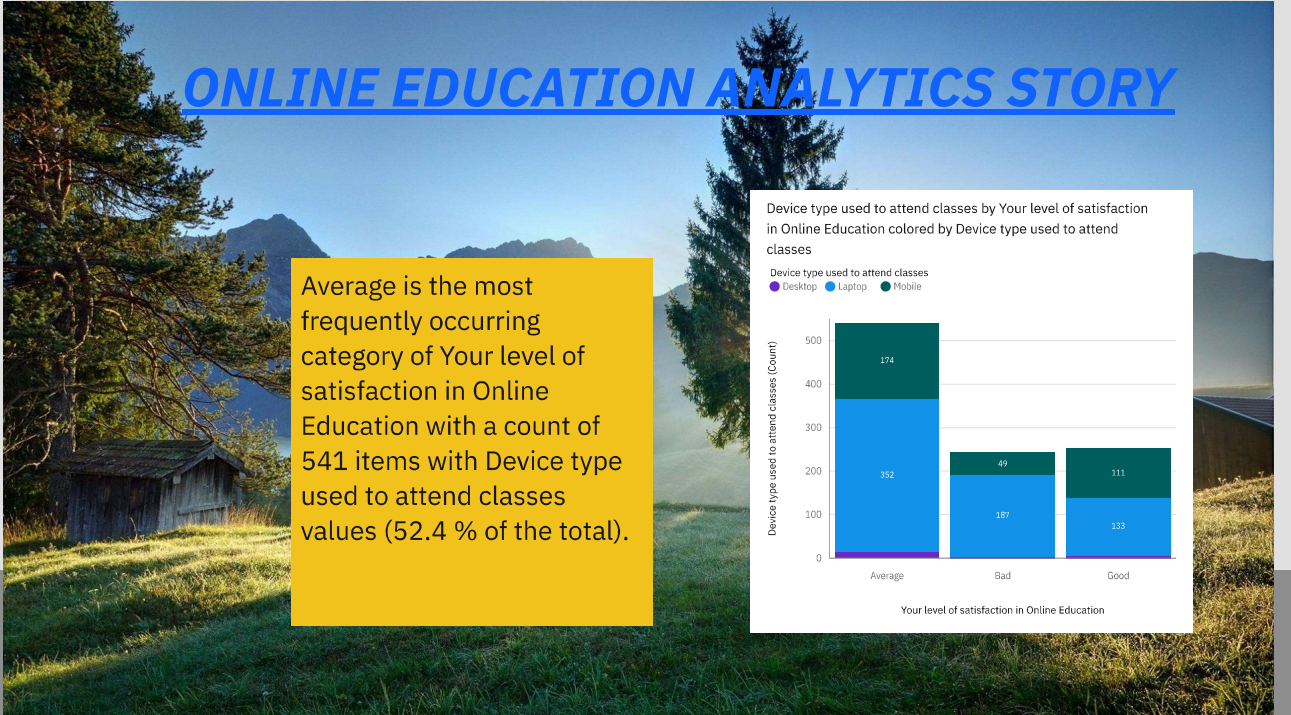
**Average is the most frequently occurring category of Your level of satisfaction in Online Education with a count of 541 items with Level of Education values (52.4 % of the total).**



Filter(s) applied to the visualization(s) on the previous page:

Widget 1

Your level of satisfaction in Online Education Includes: Good



# ONLINE EDUCATION ANALYTICS STORY

6 (23.6 %), 8 (21.1 %), and 7 (17.5 %) are the most frequently occurring categories of Performance in online with a combined count of 643 items with Performance in online values (62.2 % of the total).

