

## Online Education Analytics Story

*How the performance depend on the per performance of online*

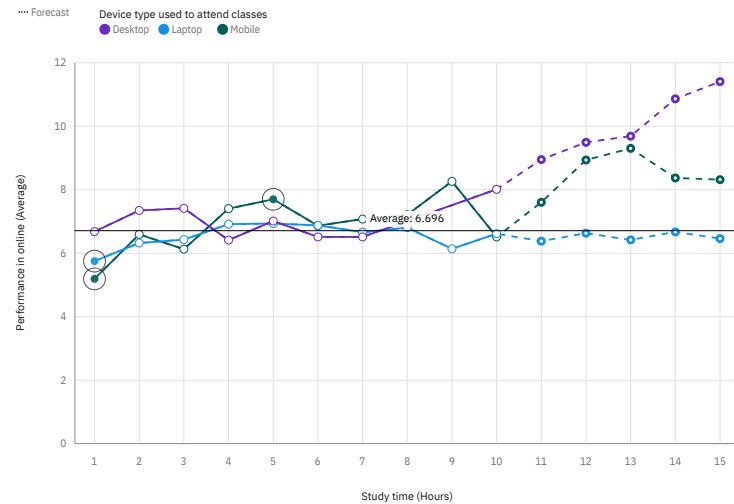
*What is impact of location on performance of student?*

*What is performance based on Gender*

*Lets Understand*

## Online Education Analytics Story

Performance in online by Study time (Hours)

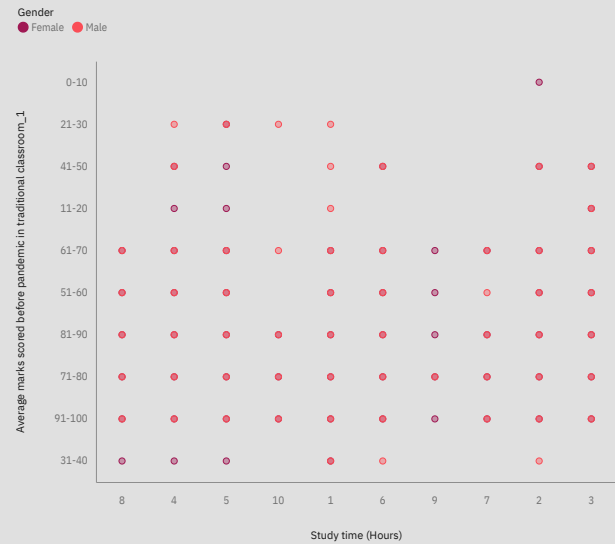


Based on the current forecasting, Performance in online may reach 6.915 by Study time (Hours) 12.

The average values of Performance in online range from 5.179 to 8.25.

## Online Education Analytics Story

Study time (Hours) by Average marks scored



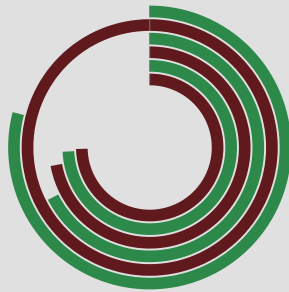
The overall number of results for Average marks scored before pandemic in traditional classroom\_1 is over a thousand

Study time (Hours) 4 has the highest Total Number of Subjects but is ranked #1 in Unaggregated Average marks scored before pandemic in traditional classroom\_1.

## Online Education Analytics Story

Performance in online by Economic status

Home Location  
● Rural ● Urban



Over all values of Economic status and Home Location, the average of Performance in online is 6.696.

The average values of Performance in online range from 6.071 to 9.

Urban is the most frequently occurring category of Home Location with a count of 679 items with Performance in online values (65.7 % of the total).

