

# Online Education Analytics Story

How students are performing in online education system?

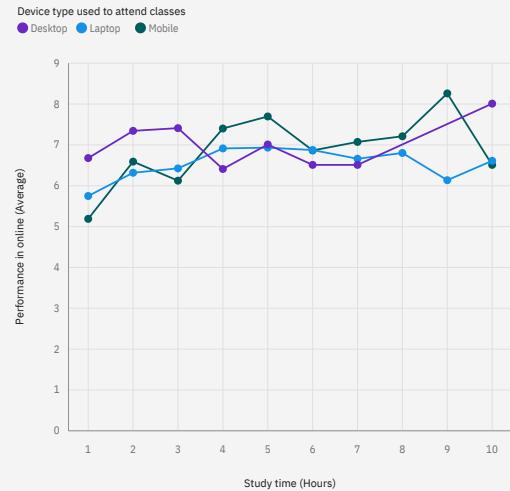
What are the features that were implemented by the students?

What is performance based on gender as per the report?

**Let's Understand**

# Online Education Analytics Story

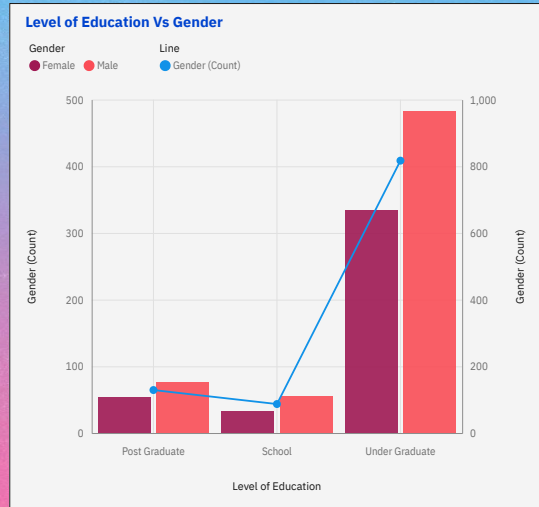
## Online Performance Vs Study Time



- Performance in online is most unusual when Study time (Hours) is 1 and 5.

- Device type used to attend classes Laptop has the highest Total Number of Subjects but is ranked #3 in Average Performance in online.

# Online Education Analytics Story



- Under Graduate is the most frequently occurring category of Level of Education with a count of 817 items with Gender values (79.1 % of the total).

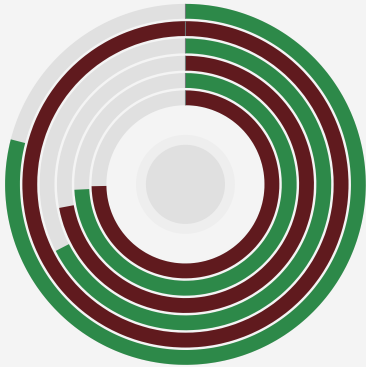
- Male is the most frequently occurring category of Gender with a count of 614 items with Gender values (59.4 % of the total)..

# Online Education Analytics Story

Performance in Online Vs Home Location

1

Home Location  
● Rural ● Urban



- Middle Class is the most frequently occurring category of Economic status with a count of 954 items with Performance in online values (92.4 % of the total)

- Urban is the most frequently occurring category of Home Location with a count of 679 items with Performance in online values (65.7 % of the total)