

## Online Education Analytics Story

What is the impact of location and performance?

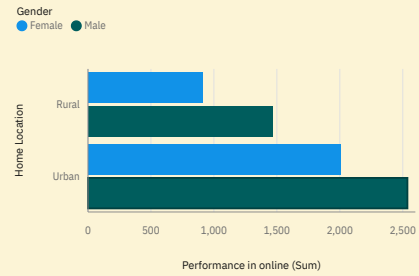
How students are performing in online education system?

What is the performance based on gender?

Let's understand..

## Online Education Analytics Story

Performance in online by Home Location colored by Gender

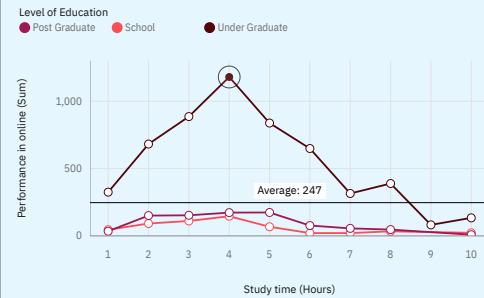


For Performance in online, the most significant value of Gender is Male, whose respective Performance in online values add up to over four thousand, or 57.9 % of the total.

For Performance in online, the most significant value of Home Location is Urban, whose respective Performance in online values add up to over 4500, or 65.6 % of the total.

# Online Education Analytics Story

Performance in online by Study time (Hours) colored by Level of Education



For Performance in online, the most significant value of Study time (Hours) is 4, whose respective Performance in online values add up to almost 1500, or 21.7 % of the total.

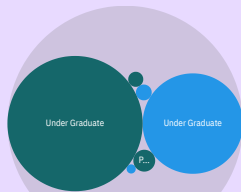
Performance in online is unusually high when the combination of Study time (Hours) and Level of Education is 4 and Undergraduate.

## Online Education Analytics Story

Level of Education hierarchy colored by Gender and sized by Performance in online

Performance in on...  
212 3,145

Gender  
Female Male



For Performance in online, the most significant value of Level of Education is Under Graduate, whose respective Performance in online values add up to nearly 3500, or 79.2 % of the total.