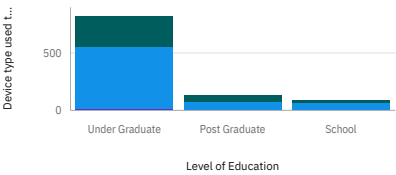


Online Education Analytics Story

Device type used to attend classes by Level of Education colored by Device type used to attend classes

Device type used to attend classes

Desktop Laptop Mobile



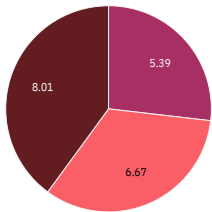
Laptop is the most frequently occurring category of Device type used to attend classes with a count of 672 items with Device type used to attend classes values

Online Education Analytics Story

Level of satisfaction in Online Education

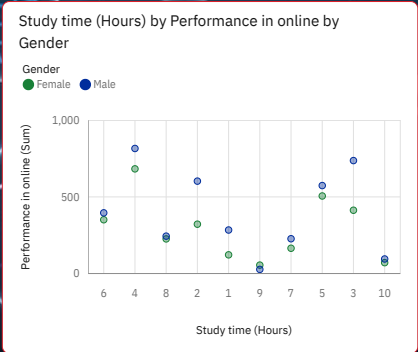
Your level of satisfaction in Online Education

Bad Average Good



Performance in online is unusually high when Your level of satisfaction in Online Education is Good

Online Education Analytics Story



Gender Male has the highest values of both Performance in online.

