

Title of the project

TEAM 8- The Vulnerability Assessors

STAGE I

Overview:-

In the present era, Cyber security is of paramount importance for academic organizations for several compelling reasons. We outline below a few major ones:

1. **Protection of Sensitive Data:** Academic institutions store vast amounts of sensitive data, including student records, research data, and intellectual property. Effective cyber security safeguards this information from theft, unauthorized access, and breaches, ensuring the confidentiality and integrity of valuable data.
2. **Research and Innovation:** Universities are hubs for research and innovation. Cyber-attacks can compromise on-going research projects, potentially leading to data loss, delayed discoveries, and damage to an institution's reputation within the academic community.
3. **Compliance and Legal Obligations:** Academic institutions often must adhere to regulatory requirements such as FERPA (Family Educational Rights and Privacy Act) and HIPAA (Health Insurance Portability and Accountability Act). Non-compliance can result in legal consequences and financial penalties.
4. **Protection of Intellectual Property:** Universities produce cutting-edge research, patents, and inventions. Cyber security measures are necessary to safeguard intellectual property from theft or espionage, preserving the institution's competitive edge and its ability to generate revenue from these innovations.
5. **Maintaining Trust:** Academic institutions rely on the trust of students, faculty, staff, and partners. A data breach can erode trust, leading to a loss of enrolment, research collaborations, and donor support.
6. **Operational Continuity:** Cyber-attacks, particularly ransom ware incidents, can disrupt operations, leading to downtime and financial losses. Ensuring the availability and resilience of critical systems through cyber security measures is essential for uninterrupted academic activities.
7. **Credential Theft Prevention:** Academic organizations often have numerous user accounts and credentials. Protecting these from theft is crucial to prevent unauthorized access and data breaches.
8. **Educational Resources:** The adoption of digital learning platforms and online resources has increased in academia. Ensuring the security of these platforms is essential to protect the integrity and availability of educational resources.
9. **Cyber security Education:** Academic institutions also play a vital role in educating future cyber security professionals. By prioritizing cyber security within their own

infrastructure, they set an example for students and contribute to building a skilled cyber security workforce.

In conclusion, the importance of cyber security for academic organizations cannot be overstated. It is essential not only for protecting sensitive data and maintaining the trust of stakeholders but also for fostering a secure and resilient academic environment conducive to research, innovation, and educational excellence.

List of teammates-

S.No.	Name	College	Contact
1.	Dr. RitikaWason	BVICAM, New Delhi	9818411596
2.	Dr. ParulArora	BVICAM, New Delhi	9899183726
3.	Ms. PreetiRai	BVICAM, New Delhi	8076546858
4.	Ms. Supriya Malhotra	BVICAM, New Delhi	9999808440

List of Vulnerability Table —

S.No.	Vulnerability Name	CWE - No
1.	Broken Access Control	
2.	Insufficient Logging	CWE-778
3.	Server-Side Request Forgery	CWE-918
4.	Insecure Design	CWE-444
5.	Security Misconfiguration	CWE-284
6.	Vulnerable and Outdated Components	CWE-1104
7.	Identification and Authentication Failures	CWE-295
8.	Software and Data Integrity Failures	CWE-830
9.	Security Logging and Monitoring Failures	CWE-223
10.	Server-Side Request Forgery (SSRF)	CWE-918

REPORT:-

Vulnerability Name: -Broken Access Control

CWE: -CWE-284

OWASP Category: -A01:2021 – Broken Access Control

Description: -The product does not restrict or incorrectly restricts access to a resource from an unauthorized actor.

Business Impact:: -Broken Access Control, often underestimated but perilous, can inflict severe business consequences. It arises when inadequate measures are in place to restrict user access, allowing unauthorized individuals to gain entry to sensitive data, systems, or functionality. This can result in data breaches, where confidential information is exposed, leading to regulatory penalties, loss of customer trust, and costly litigation. Furthermore, it disrupts business operations, causing downtime, financial losses, and reputational harm. Compliance with industry regulations becomes a challenge, potentially incurring significant fines. Additionally, the exploitation of broken access control can lead to intellectual property theft, eroding a company's competitive edge.

To mitigate these grave risks, businesses must prioritize robust access control mechanisms, employing robust user authentication and authorization procedures. Regular audits of permissions, coupled with comprehensive monitoring and logging, can help detect and respond to potential breaches promptly. By addressing broken access control, organizations can safeguard their data, maintain regulatory compliance, and protect their reputation, ultimately ensuring long-term business sustainability and growth.

Vulnerability Name:- Cryptographic Failures

CWE : - CWE-261

OWASP Category:-A02:2021 – Cryptographic Failures

Description:-Obscuring a password with a trivial encoding does not protect the password.

Business Impact::-Cryptographic failures can have significant business impacts, jeopardizing data security and integrity. When encryption and cryptographic protocols are not implemented correctly or are compromised, sensitive information becomes vulnerable to unauthorized access and manipulation. This can result in data breaches, financial losses, and regulatory fines. Moreover, customer trust can be eroded, impacting an organization's reputation and potentially leading to a loss of business. Cryptographic failures also pose risks to intellectual property protection, as encryption is often used to safeguard proprietary data. To mitigate these impacts, businesses must invest in robust cryptographic practices, stay updated on security standards, and conduct regular audits to ensure the integrity and effectiveness of their encryption methods, safeguarding both their data and their bottom line.

Vulnerability Name:-Injection**CWE : - CWE-564****OWASP Category:-A03:2021 - Injection**

Description:-Using Hibernate to execute a dynamic SQL statement built with user-controlled input can allow an attacker to modify the statement's meaning or to execute arbitrary SQL commands.

Business Impact:-Injection attacks, such as SQL injection and cross-site scripting (XSS), can wreak havoc on businesses. When malicious code is injected into an application's input, it can lead to unauthorized access, data theft, or manipulation. These attacks can compromise sensitive customer data, damage a company's reputation, and result in legal liabilities and regulatory fines due to non-compliance. Moreover, injection attacks can disrupt services, causing downtime and financial losses. To mitigate these risks, businesses must implement robust input validation, employ security best practices, and continuously monitor and test their applications for vulnerabilities. Failing to address injection vulnerabilities can have severe repercussions on a company's security, finances, and overall stability.

Vulnerability Name:-Insecure Design**CWE : - CWE-444****OWASP Category:-A04:2021 - Insecure Design**

Description:- The product acts as an intermediary HTTP agent (such as a proxy or firewall) in the data flow between two entities such as a client and server, but it does not interpret malformed HTTP requests or responses in ways that are consistent with how the messages will be processed by those entities that are at the ultimate destination.

Business Impact:-Insecure design choices can have detrimental consequences for businesses. When software or system architectures are not built with security in mind, vulnerabilities may be inadvertently introduced, leaving doors open for malicious actors to exploit. This can result in data breaches, financial losses, and a damaged reputation. Insecure design can also lead to long-term operational inefficiencies, as patching and remediation efforts become costly and time-consuming. Additionally, regulatory non-compliance may result in fines and legal repercussions. To mitigate these risks, businesses must prioritize secure design principles from the outset, conducting regular security assessments and audits to identify and rectify potential vulnerabilities. Neglecting secure design can prove costly and compromise an organization's long-term success.

Vulnerability Name:-Security Misconfiguration**CWE : - CWE-284****OWASP Category:-A05:2021 - Security Misconfiguration**

Description:-Weaknesses in this category are related to the A04 "Insecure Design" category in the OWASP Top Ten 2021.

Business Impact:-Security misconfigurations can have severe consequences for businesses. When systems, applications, or cloud services are not properly configured, they become easy targets for cyberattacks. Attackers can exploit these weaknesses to gain unauthorized access, steal sensitive data, or disrupt operations. Such misconfigurations can lead to data breaches, regulatory fines, loss of customer trust, and damage to the company's reputation. Moreover, misconfigurations can result in compliance issues, which may incur legal liabilities. To mitigate these risks, businesses must prioritize regular security audits, adopt secure configuration practices, and continuously monitor and update their systems to ensure they align with security best practices. Neglecting security configuration can have dire financial and reputational consequences for organizations.

Vulnerability Name:- Vulnerable and Outdated Components

CWE : - CWE-1104

OWASP Category:-A06:2021 – Vulnerable and Outdated Components

Description:-The product relies on third-party components that are not actively supported or maintained by the original developer or a trusted proxy for the original developer.

Business Impact:-The presence of vulnerable and outdated software components within a business's infrastructure can have profound and far-reaching impacts. Such components are enticing targets for cybercriminals seeking to exploit known vulnerabilities. When successful, this can lead to data breaches, financial losses, and legal repercussions, including regulatory fines. Additionally, outdated components may hinder performance, decrease productivity, and disrupt critical business operations. The damage isn't limited to the organization alone; it extends to customer trust and reputation, potentially resulting in a loss of clients and revenue. To mitigate these risks, businesses must prioritize robust software maintenance practices, including regular patching and updates, and employ vulnerability management strategies to promptly address known weaknesses. Ignoring these components can jeopardize a company's security, stability, and long-term success.

Vulnerability Name:-Identification and Authentication Failures

CWE : - CWE-295

OWASP Category:-A07:2021 – Identification and Authentication Failures

Description:-The product does not validate, or incorrectly validates, a certificate.

Business Impact:-Identification and authentication failures can inflict significant harm on businesses. When weak or flawed authentication methods are employed, unauthorized individuals may gain access to sensitive systems and data. This can lead to data breaches, financial losses, and regulatory non-compliance, resulting in fines and reputational damage. Furthermore, failing to correctly identify and authenticate users can disrupt business operations, causing downtime and productivity losses. Customer trust may erode if their personal information is compromised. To mitigate these risks, businesses must implement robust identification and authentication measures, including multi-factor authentication and

periodic security assessments. Neglecting these crucial security practices can result in dire consequences for an organization's security, compliance, and overall stability.

Vulnerability Name:- Software and Data Integrity Failures

CWE : - CWE-830OWASP Category:- A08:2021 - Software and Data Integrity Failures

Description:-The product includes web functionality (such as a web widget) from another domain, which causes it to operate within the domain of the product, potentially granting total access and control of the product to the untrusted source.

Business Impact:-Software and data integrity failures can have devastating effects on businesses. When the integrity of software code or data is compromised, it opens the door to errors, corruption, and cyberattacks. These failures can result in system outages, data loss, and costly downtime, disrupting critical operations and affecting customer service. Worse yet, compromised integrity can lead to the dissemination of inaccurate information, eroding trust among customers and partners. In highly regulated industries, such as healthcare and finance, integrity failures can result in severe compliance violations and significant fines. To safeguard against these impacts, businesses must implement strong data integrity controls, regularly audit software and data, and prioritize cybersecurity measures to maintain the trust and reliability of their systems and operations. Ignoring these integrity concerns can have far-reaching consequences on an organization's reputation, finances, and overall viability.

Vulnerability Name:-Security Logging and Monitoring Failures

CWE : - CWE-223

OWASP Category:-A09:2021 - Security Logging and Monitoring Failures

Description:-The product does not record or display information that would be important for identifying the source or nature of an attack, or determining if an action is safe.

Business Impact:-Security logging and monitoring failures can have serious repercussions for businesses. When an organization lacks the ability to effectively track and analyze security events, it becomes blind to potential threats and vulnerabilities. This can result in delayed incident detection, allowing cyberattacks to go undetected for extended periods. As a consequence, data breaches, unauthorized access, and other security incidents can occur, leading to data loss, financial damages, and regulatory fines. Additionally, the absence of adequate logging and monitoring can hinder post-incident investigations and the organization's ability to respond promptly, potentially exacerbating the impact of security breaches. To mitigate these risks, businesses must invest in robust logging and monitoring practices, including the use of security information and event management (SIEM) systems, to ensure proactive threat detection and response, safeguarding their data and reputation. Neglecting security logging and monitoring can leave a company vulnerable to significant security breaches and their associated consequences.

Vulnerability Name:- Server-Side Request Forgery (SSRF)

CWE : - CWE-918

OWASP Category:-A10:2021 – Server-Side Request Forgery (SSRF)

Description:-The web server receives a URL or similar request from an upstream component and retrieves the contents of this URL, but it does not sufficiently ensure that the request is being sent to the expected destination.

Business Impact:-Server-Side Request Forgery (SSRF) poses a substantial threat to businesses. When attackers exploit SSRF vulnerabilities, they can manipulate a server to make unauthorized requests, often targeting internal resources or external systems. This can result in data exposure, system compromise, and the potential for sensitive information leakage. SSRF attacks may also lead to service disruptions, causing downtime and financial losses. Furthermore, SSRF can be leveraged to pivot into an organization's internal network, increasing the risk of more severe breaches. To mitigate these risks, businesses must employ robust input validation, restrict server access, and regularly patch software to prevent SSRF vulnerabilities. Neglecting these precautions can lead to data breaches, operational disruptions, and significant financial and reputational damage.

STAGE II

Overview:-

Nessus is a widely recognized and versatile vulnerability scanning tool that plays a crucial role in assessing and improving the cyber security posture of organizations. Developed by Tenable, Nessus has been a staple in the cyber security community for several years and is highly regarded for its capabilities.

Key Features and Functions:

- 1. Vulnerability Scanning:** Nessus scans networks, systems, and applications to identify vulnerabilities and security weaknesses. It provides detailed reports on discovered vulnerabilities, their severity, and potential remediation steps.
- 2. Comprehensive Coverage:** Nessus supports a wide range of platforms, devices, and technologies, making it suitable for scanning diverse IT environments, including cloud, on-premises, and hybrid infrastructures.
- 3. Plugin Architecture:** It boasts an extensive library of plugins that cover a vast spectrum of vulnerabilities and compliance checks, ensuring thorough assessments.
- 4. Compliance Auditing:** Nessus can assess systems against various compliance standards, such as CIS, DISA STIGs, and PCI DSS, helping organizations meet regulatory requirements.
- 5. Customization:** Users can customize scans, configure scan policies, and filter results to focus on specific vulnerabilities or assets.

6. Integration: Nessus integrates with other security tools and platforms, allowing for streamlined workflows and automated vulnerability management.

Use Cases:

1. Vulnerability Management: Nessus assists organizations in identifying and prioritizing vulnerabilities, enabling them to proactively mitigate security risks.

2. Penetration Testing: It is often used by ethical hackers and penetration testers to identify weaknesses in systems and networks.

3. Compliance Assessment: Nessus helps organizations maintain compliance with industry-specific and regulatory standards.

4. Asset Inventory: It aids in discovering and tracking assets within an organization's infrastructure.

5. Continuous Monitoring: Nessus can be used for continuous monitoring to ensure that vulnerabilities are promptly addressed as new ones emerge.

Overall, Nessus is a versatile and powerful tool that is instrumental in enhancing the security posture of organizations, protecting against cyber threats, and ensuring compliance with industry standards. Its extensive feature set, comprehensive coverage, and flexibility make it an essential component of modern cyber security programs.

Target website — <http://www.vishalbharti.com/>

Target ip address:- 103.195.185.104

List of vulnerabilities —

S. No	Vulnerability name	Severity	plugins	Description	Solution	Business Impact	Port
1	10028: DNS Server BIND version Directive Remote Version Detection	N/a	53 / udp / dns	The remote host is running BIND or another DNS server that reports its version number when it receives a special request for the text 'version.bind' in the domain 'chaos'. This version is not necessarily	It is possible to hide the version number of BIND by using the 'version' directive in the 'options' section in named.conf.	DNS Server BIND version directive remote version detection is crucial for businesses. Knowing the BIND version helps ensure up-to-date security and software patches.	53

				accurate and could even be forged, as some DNS servers send the information based on a configuration file.		Vulnerable outdated versions can lead to disruptions, data breaches, or network compromise, emphasizing the need for proactive detection and updates to maintain network integrity and customer trust.	
2	22964: Service Detection	N/a	21 / tcp / ftp, 587 / tcp / smtp	Nessus was able to identify the remote service by its banner or by looking at the error message it sends when it receives an HTTP request.	-	Service Detection is essential for businesses as it identifies and manages network services effectively. Accurate detection optimizes resource allocation, ensures service availability, and facilitates vulnerability response. This proactive	21

						<p>approach enhances network efficiency, strengthens security, and ensures operational continuity, safeguarding data, reputation, and customer trust.</p>	
3	11219: Nessus SYN scanner	N/a	21 / tcp / ftp	<p>This plugin is a SYN 'half-open' port scanner. It shall be reasonably quick even against a firewalled target.</p> <p>Note that SYN scans are less intrusive than TCP (full connect) scans against broken services, but they might cause problems for less robust firewalls and also leave unclosed connections on the remote target, if the network is loaded.</p>	Protect your target with an IP filter.	<p>The Nessus SYN scanner has a significant business impact by identifying network vulnerabilities. It aids in proactive security assessments, helping organizations detect and address weaknesses. This enhances cybersecurity, minimizes risks, and safeguards sensitive data, ultimately</p>	21

						preserving business reputation and maintaining operational continuity.	
4	10263: SMTP Server Detection	None	25 / tcp / smtp	<p>The remote host is running a mail (SMTP) server on this port.</p> <p>Since SMTP servers are the targets of spammers, it is recommended you disable it if you do not use it.</p>	Disable this service if you do not use it, or filter incoming traffic to this port.	SMTP Server Detection has substantial business implications. It identifies vulnerable Simple Mail Transfer Protocol (SMTP) servers that could be exploited for spam, phishing, or email-based attacks. Such threats can tarnish a company's reputation, disrupt email services, and compromise communication, emphasizing the need for robust email security measures to protect data	25

						and trust.	
5	11002: DNS Server Detection	None	53 / tcp / dns	The remote service is a Domain Name System (DNS) server, which provides a mapping between hostnames and IP addresses.	Disable this service if it is not needed or restrict access to internal hosts only if the service is available externally.	DNS server detection can significantly impact businesses by ensuring the reliability and security of their online presence. Identifying and monitoring DNS servers allows companies to optimize website performance, prevent downtime, and bolster cybersecurity. This proactive approach aids in maintaining seamless online operations, enhancing user experiences, and safeguarding against potential cyber threats, ultimately	53

						safeguarding a business's reputation and bottom line.	
6	10185: POP Server Detection	None	110 / tcp / pop3, 995 / tcp / pop3	The remote host is running a server that understands the Post Office Protocol (POP), used by email clients to retrieve messages from a server, possibly across a network link.	Disable this service if you do not use it.	POP server detection holds substantial business implications, especially for companies relying on email communication. It enables efficient management of incoming mail servers, ensuring reliable email delivery and minimizing downtime. Accurate POP server detection aids in maintaining uninterrupted communication, preventing message loss, and upholding productivity, which are crucial for business operations and	110

						customer interactions.	
7	12053: Host Fully Qualified Domain Name (FQDN) Resolution	None	Tcp/0	Nessus was able to resolve the fully qualified domain name (FQDN) of the remote host.	n/a	Host Fully Qualified Domain Name (FQDN) resolution is integral to businesses' network operations. It ensures seamless connectivity, enabling systems to locate and communicate with resources efficiently. Reliable FQDN resolution enhances user experiences, facilitates resource access, and supports critical applications. Inaccuracies can lead to disruptions, impacting productivity, customer interactions, and overall	0

						business performance.	
8	11153: Service Detection (HELP Request)	None	3306 / tcp / mysql	It was possible to identify the remote service by its banner or by looking at the error message it sends when it receives a 'HELP' request.	-	Service Detection (HELP Request) can have a substantial impact on businesses by providing insights into the availability and status of critical services. This information is vital for maintaining operational continuity, swiftly addressing issues, and ensuring optimal service delivery. Timely detection helps businesses prevent service interruptions, minimize downtime, and uphold customer	3306

						satisfaction, all of which are pivotal for success in today's competitive landscape.	
9	42088: SMTP Service STARTTLS Command Support	25 / tcp / smtp	None	The remote SMTP service supports the use of the 'STARTTLS' command to switch from a cleartext to an encrypted communications channel.	-	SMTP Service STARTTLS command support is essential for businesses to secure email communications. It enables the encryption of sensitive data during transmission, safeguarding against unauthorized access and data breaches. This feature builds trust with customers and partners, ensures compliance with data protection regulations, and protects a company's reputation, making it	25

						indispensable for secure and compliant email communication.	
10	25220: TCP/IP Timestamps Supported	None	Tcp/0	The remote host implements TCP timestamps, as defined by RFC1323. A side effect of this feature is that the uptime of the remote host can sometimes be computed.	-	The support of TCP/IP Timestamps in business networks has a significant impact on monitoring and troubleshooting network performance. Timestamps help businesses analyze packet flow, diagnose network issues, and enhance security by identifying and tracking potential threats. This feature aids in maintaining network reliability, minimizing downtime, and ensuring seamless	0

						operations, which are crucial for productivity and customer satisfaction.	
--	--	--	--	--	--	------------------------------------------------------------------------------------------	--

STAGE III

Achieving Proactive Cyber security with SOC and SIEM Integration

Achieving proactive cyber security through the integration of a Security Operations Center (SOC) and Security Information and Event Management (SIEM) system is critical in today's digital landscape. This approach enables organizations to anticipate and mitigate cyber threats more effectively. Here are several compelling reasons to pursue this integration:

- 1. Real-Time Threat Detection:**Integrating a SIEM with a SOC allows for real-time monitoring and analysis of security events and incidents across an organization's network. This rapid detection capability is essential for identifying emerging threats before they can cause significant damage.
- 2. Centralized Visibility:**A SIEM system consolidates data from various sources, such as firewalls, intrusion detection systems, and antivirus solutions. When integrated with a SOC, this centralized visibility provides security analysts with a comprehensive view of the entire network, making it easier to identify patterns and anomalies indicative of potential threats.
- 3. Efficient Incident Response:**A SOC with integrated SIEM can streamline incident response processes. When a security event is detected, it can be automatically correlated with relevant data, helping SOC analysts make faster, more informed decisions about how to respond. This reduces the time it takes to contain and mitigate threats.
- 4. Advanced Analytics:**SIEM systems are equipped with advanced analytics and machine learning capabilities that can help identify subtle and complex threats. Integrating these capabilities with a SOC enhances an organization's ability to detect sophisticated attacks like zero-day exploits and advanced persistent threats.
- 5. Threat Intelligence Integration:** Many SIEM solutions offer integration with external threat intelligence feeds. By incorporating these feeds into a SOC, organizations can stay up-to-date on

the latest threat indicators and use this information to proactively adjust their security measures.

6. Compliance and Reporting: Organizations often need to comply with industry regulations and data protection standards. A SOC-SIEM integration can help automate compliance monitoring and reporting, ensuring that the organization is meeting its legal and regulatory obligations.

7. Reduced Dwell Time: Dwell time refers to the duration a cyber-threat remains undetected in an organization's network. The faster a threat is detected, the shorter its dwell time. Integrating a SOC with a SIEM system reduces dwell time by enabling rapid threat detection, which minimizes potential damage.

8. Cost-Effective Resource Allocation: By automating routine tasks and leveraging the power of machine learning and automation in SIEM solutions, organizations can optimize their SOC resources. This allows skilled analysts to focus on more complex and high-value tasks, ultimately reducing operational costs.

9. Continuous Improvement: The integration of a SOC and SIEM facilitates continuous improvement of an organization's cyber security posture. The insights gained from analyzing security incidents can be used to refine security policies, update threat detection rules, and enhance overall security strategies.

10. Business Continuity: Proactive cyber security measures help ensure business continuity by preventing or minimizing disruptions caused by cyber attacks. This not only protects an organization's data and assets but also safeguards its reputation and customer trust.

In conclusion, achieving proactive cyber security through SOC and SIEM integration is essential for modern organizations facing an ever-evolving threat landscape. It empowers organizations to detect, respond to, and mitigate threats swiftly and effectively, ultimately safeguarding their digital assets and ensuring the continuity of their operations.

SoC

A Security Operations Center (SOC) is the cornerstone of a robust cybersecurity strategy in today's digital landscape. Its importance cannot be overstated. Serving as the nerve center for monitoring, detecting, and responding to security incidents, a SOC provides invaluable real-time insights into the organization's digital environment. Through a combination of advanced technologies, threat intelligence, and skilled analysts, a SOC stands as the first line of defense against a myriad of cyber threats. Its role in early threat detection, rapid incident response, and continuous improvement of security measures is instrumental in safeguarding sensitive data,

maintaining business continuity, and protecting the organization's reputation. In a world where cyber threats are ever-evolving, a SOC is not just an asset, but a necessity for any organization looking to thrive in the digital age.

SoC Life Cycle

The System on Chip (SoC) life cycle encompasses the entire journey of a semiconductor chip from its inception to its eventual obsolescence. It begins with the conceptualization and design phase, where engineers outline the chip's architecture, functionalities, and specifications. This phase involves critical decisions regarding the choice of components, integration of various subsystems, and power management strategies. Once the design is finalized, the fabrication or manufacturing phase commences, where the physical chip is produced using advanced semiconductor manufacturing processes. Following successful production, the chip undergoes rigorous testing and validation to ensure it meets performance, quality, and reliability standards. Subsequently, the chip is integrated into electronic devices during the assembly phase, becoming a core component of various products. Throughout its operational life, the chip is subject to maintenance, updates, and patches to enhance its functionality and security. As technology advances, the chip may eventually enter an end-of-life phase, where it is replaced by newer, more advanced models. This phase necessitates careful planning for product transitions and considerations for legacy support. The SoC life cycle, therefore, represents a comprehensive and meticulously managed process that spans from ideation to retirement, ensuring the chip's optimal performance and relevance within the rapidly evolving technology landscape. The same is depicted in Fig 1 below:

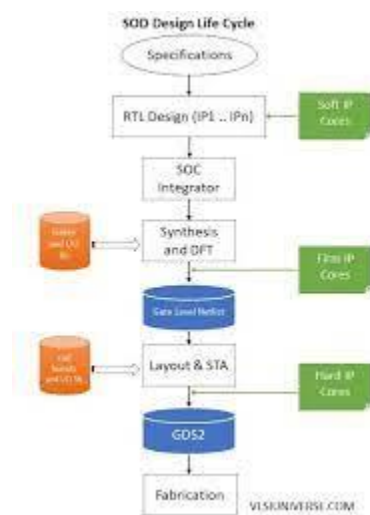


Fig 1: The SOC Life Cycle

SIEM

A Security Information and Event Management (SIEM) system is a crucial component of modern cyber security infrastructure. It acts as a centralized hub for collecting, analyzing, and correlating security-related data from various sources across an organization's network. This includes logs from firewalls, intrusion detection systems, servers, applications, and more. SIEM employs advanced analytics, machine learning, and threat intelligence to detect suspicious activities and potential security incidents in real-time. It provides security teams with a comprehensive view of the organization's digital environment, allowing them to identify patterns, anomalies, and potential threats. Additionally, SIEM enables efficient incident response by automating the process of alerting and providing actionable insights to security analysts. By offering continuous monitoring, rapid threat detection, and insightful reporting capabilities, SIEM plays a critical role in enhancing an organization's cyber security posture and ensuring a proactive approach to mitigating cyber threats.

Implementing a Security Information and Event Management (SIEM) system offers a multitude of benefits for organizations seeking to fortify their cybersecurity posture. Firstly, SIEM provides centralized visibility across an organization's digital ecosystem, aggregating and correlating data from various sources. This allows for a comprehensive view of security events, enabling faster detection of threats and anomalies. Additionally, SIEM employs advanced analytics and machine learning algorithms to identify patterns indicative of potential cyber threats in real-time. This proactive approach helps in preventing breaches and minimizing potential damage. SIEM systems also streamline incident response by automating alerting and providing actionable insights to security teams, thereby reducing response times and containment efforts. Furthermore, SIEM aids in compliance management by facilitating the tracking and reporting of security events, ensuring that organizations adhere to regulatory requirements and industry standards. Overall, the adoption of SIEM significantly bolsters an organization's ability to detect, respond to, and mitigate cyber threats, ultimately enhancing its overall cyber security resilience.

Future of SIEM

The future of Security Information and Event Management (SIEM) promises to be dynamic and transformative. As the threat landscape continues to evolve with increasing sophistication and complexity, SIEM solutions are expected to become even more advanced. Machine learning and artificial intelligence will play a more prominent role in SIEM systems, enabling them to detect subtle and previously unseen patterns indicative of cyber threats. Additionally, SIEM platforms are likely to integrate more seamlessly with other security technologies, creating a unified defense strategy. This convergence could involve closer integration with endpoint detection and response (EDR) solutions, threat intelligence platforms (TIPs), and cloud security tools to provide a comprehensive and holistic view of an organization's security posture. Furthermore, SIEM systems may evolve to incorporate more proactive threat hunting capabilities, enabling security teams to actively seek out and neutralize potential threats before they manifest. Finally, the future of SIEM is likely to involve greater automation and orchestration, allowing for faster

response times and more efficient incident handling. In essence, the future of SIEM is one where advanced technology, integrated solutions, and proactive strategies work in tandem to create a formidable defense against the ever-evolving cyber threat landscape.

SIEM Life-Cycle

The Security Information and Event Management (SIEM) life cycle encompasses the stages and processes involved in the deployment, operation, and management of a SIEM system. Here is an overview of the typical SIEM life cycle:

- 1. Planning and Requirements Gathering:** The life cycle begins with careful planning and requirements gathering. This involves defining the organization's security needs, compliance requirements, and specific use cases for the SIEM system. It's crucial to establish clear goals and objectives for the SIEM implementation.
- 2. Design and Architecture:** In this phase, the SIEM solution is designed based on the gathered requirements. This includes determining the hardware and software components needed, network configurations, data sources to be integrated, and the overall system architecture. The design should align with the organization's security policies and infrastructure.
- 3. Implementation and Integration:** The SIEM solution is deployed and integrated into the organization's existing security infrastructure. This involves configuring data sources (such as firewalls, IDS/IPS, endpoints, etc.) to forward logs and events to the SIEM platform. Integration with other security tools and technologies, like threat intelligence feeds, may also occur in this phase.
- 4. Data Ingestion and Normalization:** Once integrated, the SIEM collects and normalizes data from various sources. This process ensures that the data is standardized and structured for effective analysis. Logs and events are parsed, enriched, and correlated to provide a unified view of the security landscape.
- 5. Configuration and Rule Tuning:** Security analysts configure rules and correlation policies within the SIEM to detect specific security incidents and anomalies. These rules define what events should trigger alerts and how they should be prioritized. This phase may involve iterative tuning to reduce false positives and enhance accuracy.
- 6. Monitoring and Alerting:** The SIEM system continuously monitors incoming data for security events and incidents. When a predefined threshold or pattern indicative of a security threat is detected, the SIEM generates alerts. Security analysts receive these alerts and take appropriate action, such as investigating the incident and initiating a response.
- 7. Incident Investigation and Response:** When an alert is triggered, security analysts conduct thorough investigations to determine the nature and scope of the incident. They analyze the

relevant data, conduct forensics, and assess the impact. Based on their findings, they formulate a response plan to contain, mitigate, and recover from the incident.

8. Reporting and Compliance: The SIEM platform generates reports that provide insights into security events, trends, and incidents. These reports are crucial for compliance with industry regulations and internal security policies. They also serve as a valuable resource for security audits and risk assessments.

9. Maintenance and Optimization: Regular maintenance tasks include software updates, patch management, and performance optimization. Additionally, the SIEM system should be periodically reviewed to ensure it aligns with evolving security requirements and the changing threat landscape.

10. Retirement or Upgrade: As technology advances, the SIEM solution may reach the end of its lifecycle. Organizations may choose to upgrade to a newer version or replace the SIEM with a more advanced platform to keep up with emerging threats and technologies.

The SIEM life cycle is a continuous and iterative process that requires ongoing attention to ensure the SIEM remains effective in detecting and responding to evolving cyber threats. The Life cycle is depicted in figure 2 below:

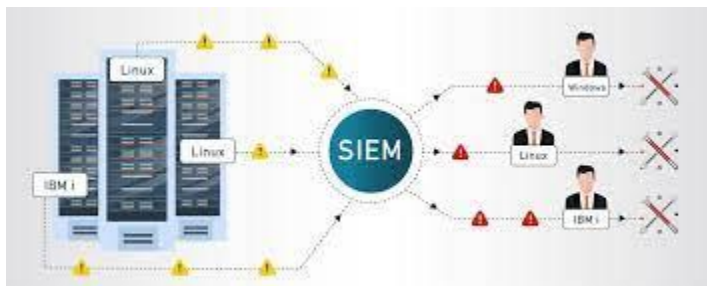


Fig 2. The SIEM Life Cycle

MISP

MISP, which stands for Malware Information Sharing Platform & Threat Sharing, is an open-source threat intelligence platform designed to improve the sharing of structured threat information. Developed by the MISP Project, it serves as a collaborative platform for cybersecurity professionals, allowing them to gather, share, and analyze threat data. MISP enables the standardized representation of threat intelligence, making it easier for organizations to exchange information about indicators of compromise (IoCs), tactics, techniques, and procedures (TTPs), and other critical threat details. It also supports the correlation of events and indicators across multiple sources, aiding in the detection and response to cyber threats. With its flexible data model and integration capabilities, MISP has become a valuable tool for

enhancing collective cybersecurity efforts and strengthening the overall resilience of organizations against cyber threats.

Features of MISP

MISP, or the Malware Information Sharing Platform & Threat Sharing, boasts a comprehensive set of features that make it an invaluable tool for threat intelligence sharing and analysis. Firstly, MISP offers a flexible data model, allowing users to define their own data structures to capture a wide range of threat information. It supports the sharing of indicators of compromise (IoCs), threat actors, attack patterns, and much more. The platform also provides a robust event management system, enabling users to categorize, tag, and organize threat information for easy retrieval and analysis. MISP's intelligence correlation capabilities allow for the automatic detection of relationships and patterns across different threat data sources, helping to uncover complex attack scenarios. Additionally, MISP supports data enrichment, allowing users to augment their threat intelligence with additional context and information from various external sources. The platform's integrated STIX and TAXII support ensures compatibility with industry-standard threat information exchange protocols. Moreover, MISP offers a user-friendly interface, role-based access control, and the ability to export and import data in various formats, making it a versatile and collaborative platform for sharing and analyzing cyber threat intelligence.

Deploying SoC at BVICAM

Deploying a Security Operations Center (SOC) at BVICAM (Bharati Vidyapeeth's Institute of Computer Applications and Management) involves careful planning, technical setup, and operational procedures. Here's a step-by-step guide to help you with the deployment:

1. Needs Assessment and Planning:- Identify the specific security needs and requirements of BVICAM. Determine the scope of the SOC, including the size of the team, technologies required, and the types of threats to monitor.
2. Infrastructure Setup: - Establish a dedicated physical or virtual space for the SOC. This should be equipped with the necessary hardware, including servers, workstations, and network equipment.
3. Software and Tool Selection: - Choose the essential tools and technologies for the SOC. This includes a Security Information and Event Management (SIEM) system, intrusion detection/prevention systems (IDS/IPS), firewalls, antivirus solutions, and threat intelligence platforms.
4. SIEM Implementation: - Install and configure the SIEM system. Integrate it with various data sources such as firewalls, network devices, servers, and applications. Configure correlation rules and alerting mechanisms.

5. Network Monitoring and Data Collection:- Set up continuous monitoring of network traffic and collect logs and events from critical infrastructure components. This includes firewalls, routers, switches, servers, and endpoints.

6. Threat Intelligence Integration: - Integrate threat intelligence feeds and services to enrich the SOC's knowledge base. This will enhance its ability to detect and respond to emerging threats.

7. Incident Response Plan:- Develop and document an incident response plan outlining the steps to be taken in the event of a security incident. Define roles, responsibilities, and communication procedures.

8. Team Training and Skill Development: - Ensure that the SOC team receives adequate training on the tools, technologies, and processes. This may involve workshops, certifications, and simulated exercises.

9. Monitoring and Analysis: - Implement continuous monitoring of security events and incidents using the SIEM system. Analysts should actively review alerts, investigate potential threats, and respond accordingly.

10. Threat Hunting and Analysis: - Proactively hunt for potential threats that may not be detected through automated alerts. This involves conducting in-depth analysis of logs and events to identify anomalous activities.

11. Documentation and Reporting: - Maintain thorough documentation of incidents, investigations, and response actions. Generate regular reports summarizing the SOC's activities, key metrics, and notable findings.

12. Regular Testing and Evaluation: - Conduct periodic assessments and simulations to test the effectiveness of the SOC's processes and technologies. Identify areas for improvement and make necessary adjustments.

13. Compliance and Policy Adherence:- Ensure that the SOC operations adhere to relevant industry compliance standards and organizational security policies.

By following these steps, BVICAM can successfully deploy a SOC to bolster its cyber security posture and better defend against emerging cyber threats. Remember that ongoing monitoring, training, and adaptation to evolving threat landscapes are essential for maintaining the effectiveness of the SOC.

THREAT INTELLIGENCE

Threat intelligence refers to the knowledge and insights gained from analyzing cyber threats and vulnerabilities. It provides organizations with valuable information about potential risks, including tactics, techniques, and procedures employed by threat actors. This data helps in understanding and mitigating security risks, enabling proactive measures against cyberattacks. Threat intelligence sources include open-source data, specialized feeds, and internal security logs. By leveraging threat intelligence, organizations can enhance their cybersecurity posture, detect threats more effectively, and respond with precision, ultimately fortifying their defenses in an ever-evolving digital landscape.

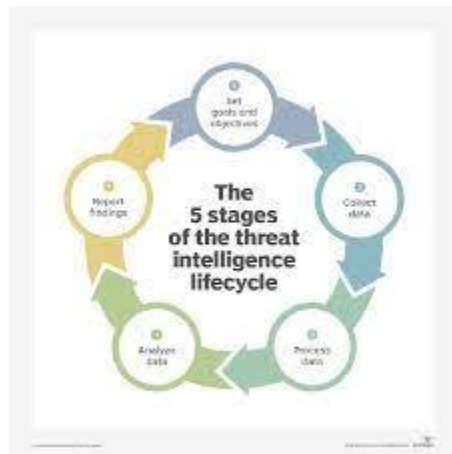


Fig 3- Threat Intelligence Stages

Stages of threat intelligence

The five stages of threat intelligence form a structured process for organizations to effectively gather, analyze, and respond to cyber threats. These stages are:

1. **Data Collection:** The first stage involves gathering raw data from various sources, including open-source intelligence, internal logs, and specialized feeds. This data may include indicators of compromise (IoCs), tactics, techniques, and procedures (TTPs), and other threat-related information.
2. **Processing and Normalization:** In this stage, the collected data is processed, standardized, and normalized to ensure consistency. This allows for efficient analysis and correlation across different sources and types of threat intelligence.
3. **Analysis:** The processed data is then analyzed to identify patterns, trends, and potential threats. Security analysts assess the significance of the intelligence and its relevance to the organization, aiming to distinguish between noise and actionable information.

4. ****Integration and Correlation****: Threat intelligence is integrated into the organization's security infrastructure, including Security Information and Event Management (SIEM) systems. This enables the correlation of threat indicators with real-time events, enhancing the detection and response capabilities.

5. **Dissemination and Action**: The final stage involves sharing the analyzed threat intelligence with relevant stakeholders, including security teams and decision-makers. This information guides informed decision-making, allowing for the implementation of targeted security measures and response strategies.

By following these five stages, organizations can effectively harness threat intelligence to strengthen their cybersecurity posture and proactively defend against evolving cyber threats. This structured approach ensures a comprehensive and informed response to potential risks.

INCIDENT RESPONSE

Incident response is a structured approach to managing and mitigating cybersecurity incidents. It involves a coordinated effort to detect, respond to, and recover from security breaches or cyberattacks. The process typically includes preparation, identification, containment, eradication, recovery, and lessons learned phases. During preparation, organizations establish incident response plans, designate response teams, and implement security measures. Identification involves recognizing and classifying incidents, while containment aims to limit the damage and prevent further spread. Eradication focuses on removing the root cause, followed by recovery to restore normal operations. Finally, lessons learned involve analyzing the incident to improve future response efforts. A well-executed incident response plan is critical in minimizing damage and safeguarding an organization's digital assets and reputation.

Steps of Effective Incident Response

Effective incident response involves a systematic approach to handling cybersecurity incidents. The six steps are:

1. **Preparation**: This phase involves establishing a robust incident response plan, which includes defining roles and responsibilities, assembling an incident response team, and outlining communication protocols. It also includes regular training, simulations, and ensuring necessary tools and technologies are in place.

2. Identification: Promptly recognizing an incident is crucial. This involves monitoring for unusual activities, analyzing logs, and utilizing intrusion detection systems. Suspicious activities or anomalies are flagged for further investigation.

3. Containment: Once an incident is confirmed, immediate action is taken to limit its impact. This may involve isolating affected systems, blocking malicious activity, or temporarily disabling compromised accounts. The goal is to prevent further damage or unauthorized access.

4. Eradication: In this phase, the root cause of the incident is identified and removed. This could involve patching vulnerabilities, removing malware, or closing off unauthorized access points. The objective is to ensure that the same incident cannot recur.

5. Recovery: After the incident is contained and eradicated, the affected systems and services are restored to normal operation. This may involve restoring data from backups, reconfiguring systems, and conducting thorough testing to ensure everything is functioning correctly.

6. Lessons Learned: This final step involves a post-incident review. The incident response team evaluates the incident handling process, identifies areas for improvement, and updates the incident response plan accordingly. Lessons learned contribute to strengthening future incident response efforts.

Following these six steps helps organizations effectively respond to and recover from cyber security incidents. It minimizes damage, reduces downtime, and enhances the organization's overall cyber security posture. Regularly reviewing and updating the incident response plan ensures that it remains effective in the face of evolving cyber threats.

What is the NIST Incident Response model?

The NIST (National Institute of Standards and Technology) incident response model is a widely recognized framework that provides guidance on how organizations can effectively respond to and manage cyber security incidents. It outlines a systematic approach consisting of four key phases:

1. Preparation: This phase involves establishing an incident response capability within the organization. It includes developing an incident response policy, defining roles and responsibilities, establishing communication protocols, and providing training to incident response team members. Additionally, organizations in this phase conduct risk assessments to identify potential threats and vulnerabilities.

2. Detection and Analysis: In this phase, organizations focus on identifying and confirming security incidents. This involves continuous monitoring of networks and systems for suspicious activities or anomalies. Security tools and technologies like intrusion detection systems (IDS), intrusion prevention systems (IPS), and security information and event management (SIEM)

solutions are often employed to aid in the detection process. Once an incident is detected, it undergoes initial analysis to understand the nature and scope of the event.

3. **Containment, Eradication, and Recovery**:** This phase involves taking immediate action to limit the impact of the incident. Containment aims to prevent further damage or unauthorized access. After containment, efforts shift to eradicating the root cause of the incident. Once eradication is complete, the focus shifts to the recovery process, which involves restoring systems and services to normal operation. This may include data restoration from backups and thorough testing.

4. **Post-Incident Activity:** After the incident has been contained, eradicated, and recovery is underway, it's crucial to conduct a thorough post-incident analysis. This includes documenting the entire incident response process, identifying lessons learned, and determining areas for improvement. These findings are used to update incident response procedures, adjust security controls, and enhance overall cyber security preparedness.

The NIST incident response model provides a structured and adaptable framework for organizations to effectively manage and respond to cyber security incidents. It helps ensure that incidents are handled in a systematic and coordinated manner, minimizing damage and facilitating a quicker return to normal operations.

Qradar & understanding about tool

IBM QRadar is a security information and event management (SIEM) system developed by IBM. It's designed to help organizations monitor and manage their security infrastructure by providing a centralized platform for collecting, analyzing, and correlating security event data from various sources across an enterprise.

Here are some key features and functions of QRadar:

1. **Log Management:** QRadar collects and normalizes log data from a wide range of sources, including network devices, servers, applications, and more. It can handle large volumes of data, making it suitable for enterprises with complex IT environments.

2. **Event Correlation:** The system applies sophisticated analytics to the collected data to identify patterns and anomalies. It correlates events to provide a comprehensive view of potential security incidents.

3. **Incident Detection and Response:** QRadar helps identify suspicious activities and potential security breaches. It uses predefined rules and can also learn from historical data to detect abnormal behavior.

4. **Threat Intelligence Integration:** It integrates with various threat intelligence feeds, allowing organizations to stay updated about the latest threats and vulnerabilities. This helps in proactive defense measures.
5. **Vulnerability Management:** QRadar can integrate with vulnerability assessment tools to identify and prioritize security vulnerabilities within an organization's network.
6. **User Activity Monitoring:** It can track and monitor user activities to detect any unusual behavior that may indicate a security threat.
7. **Compliance Management:** QRadar helps organizations meet regulatory compliance requirements by providing reports and alerts related to specific compliance standards.
8. **Dashboard and Reporting:** It offers customizable dashboards and reporting features, allowing security teams to visualize and analyze data in a way that's meaningful for their specific needs.
9. **Integration with Other Security Tools:** QRadar can be integrated with a variety of other security tools, such as firewalls, endpoint protection, and identity and access management systems.
10. **AI and Machine Learning Capabilities:** Depending on the version and updates, QRadar may incorporate artificial intelligence and machine learning techniques to enhance its ability to detect and respond to security threats.

In summary, IBM QRadar is a comprehensive SIEM solution that provides advanced capabilities for security monitoring, event correlation, threat detection, and compliance management. It plays a crucial role in helping organizations safeguard their digital assets and respond effectively to security incidents.

[Working on IBM Qradar](#)

Working with IBM QRadar typically involves several stages, which can be broadly outlined as follows:

1. **Planning and Deployment:**
 - **Requirement Gathering:** Understand the organization's specific security needs, infrastructure, and compliance requirements.
 - **Architecture Design:** Design the QRadar deployment, considering factors like network topology, log sources, event flow, and scalability.
 - **Hardware/VM Sizing:** Determine the necessary hardware or virtual machine resources to support the anticipated data volume and processing requirements.

- Installation and Configuration: Set up the QRadar platform according to the planned architecture, including initial system configuration, database setup, and integration with existing infrastructure.

2. Log Source Integration:

- Adding Log Sources: Configure QRadar to collect logs from various sources, such as firewalls, servers, network devices, applications, and more. This can involve setting up protocols, ports, and credentials for each source.

- Normalization: Normalize the collected logs to a common format for consistent analysis and correlation.

3. Rule and Offense Creation:

- Rule Configuration: Define rules to specify conditions and triggers for events that should be flagged as potential security incidents.

- Tuning: Fine-tune rules to reduce false positives and ensure that the system accurately identifies genuine security threats.

- Creating Offenses: QRadar generates offenses based on rule matches, grouping related events into a single incident for easier investigation.

4. Correlation and Analysis:

- Event Correlation: Use QRadar's correlation engine to analyze and correlate events from various sources, helping to identify patterns and potential security incidents.

- Custom Queries and Searches: Perform ad-hoc queries and searches to investigate specific events or patterns.

5. Threat Intelligence Integration:

- Feeds and Integrations: Configure QRadar to ingest threat intelligence feeds, providing up-to-date information on known threats and vulnerabilities.

6. User and Entity Behavior Analytics (UEBA):

- Configuring UEBA Rules: Set up rules to monitor user and entity behavior for abnormal activities, which may indicate a security threat.

7. Reporting and Dashboards:

- Creating Reports: Generate regular reports to summarize security events, compliance status, and other relevant metrics.

- Dashboard Customization: Customize dashboards to display key performance indicators and security insights tailored to the organization's needs.

8. Alerting and Notification:

- Setting Up Alerts: Configure alerts to notify security teams of critical events or offenses that require immediate attention.

9. Incident Response and Mitigation:

- Investigation: Use QRadar's tools and interfaces to investigate and analyze security incidents.

- Response Planning: Develop and implement response plans for different types of incidents, outlining steps for containment, eradication, recovery, and lessons learned.

10. Continuous Monitoring and Maintenance:

- Ongoing Log Source Management: Regularly review and update log source configurations to accommodate changes in the environment.

- Rule and Offense Review: Periodically assess and refine rules to adapt to evolving threats and reduce false positives.

- Software Updates and Patching: Keep QRadar up-to-date with the latest software updates and security patches.

11. Training and Knowledge Transfer:

- User Training: Provide training to security personnel on how to effectively use QRadar for monitoring and responding to security incidents.

12. Compliance and Auditing:

- Continuous Compliance Monitoring: Use QRadar to maintain compliance with relevant industry regulations and standards, generating reports as needed for audits.

These stages represent a comprehensive overview of the typical workflow involved in implementing and operating a QRadar SIEM solution. Keep in mind that the specific details and steps may vary based on the organization's unique requirements and environment.

Malwarebytes is a prominent cybersecurity software designed to detect and remove various forms of malware from computers and networks. Here's a brief overview of its key functions:

1. Malware Detection and Removal:

- Malwarebytes specializes in identifying and eliminating a wide range of malicious software, including viruses, Trojans, worms, spyware, adware, ransomware, and potentially unwanted programs (PUPs).

2. Real-Time Protection:

- The software provides real-time scanning and monitoring of files, processes, and network traffic to proactively identify and block threats before they can compromise a system.

3. Behavioral Analysis:

- Malwarebytes uses heuristic and behavioral analysis techniques to detect malware based on suspicious activities and patterns, even if the specific malware signature is not known.

4. Web Protection:

- It offers protection against malicious websites and phishing attempts, helping to prevent users from inadvertently visiting harmful sites or falling victim to online scams.

5. Exploit Mitigation:

- Malwarebytes includes features to identify and block exploits, which are techniques used by cybercriminals to take advantage of vulnerabilities in software and gain unauthorized access.

6. Ransomware Protection:

- The software helps defend against ransomware attacks by monitoring for suspicious file encryption behavior and blocking known ransomware strains.

7. Scheduled Scans:

- Users can set up automated scans on a regular basis to ensure ongoing protection and to catch any potential threats that may have been missed during real-time monitoring.

8. Customizable Scanning Options:

- Malwarebytes allows users to perform full system scans, quick scans, or custom scans targeting specific files, folders, or drives.

9. Quarantine and Remediation:

- Detected threats are quarantined, preventing them from causing further harm. Users have the option to review and restore items from quarantine if necessary.

10. Report Generation:

- The software provides detailed reports of scan results, including information about detected threats, their locations, and actions taken.

11. Multi-Platform Support:

- Malwarebytes is available for various operating systems, including Windows, macOS, Android, and iOS, allowing users to protect a wide range of devices.

12. Integration with Other Security Tools:

- Malwarebytes can be used in conjunction with other security software and tools to create a comprehensive cybersecurity defense strategy.

13. Frequent Updates:

- The software regularly receives updates to its database of known threats and malware definitions, ensuring it can effectively detect and remove the latest forms of malicious software.

Malwarebytes is widely recognized for its effectiveness in combating malware and providing an additional layer of security to complement existing antivirus solutions. It's a valuable tool for both individual users and businesses looking to safeguard their digital environments from evolving cyber threats.