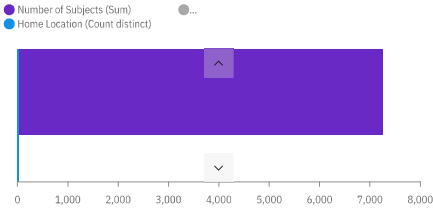


# DATA VISUALISATION

Click to add text

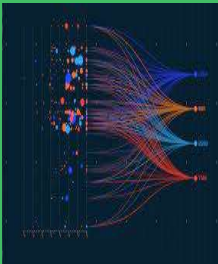


Number of Subjects compared to Home Location with Device type used to attend classes minimum

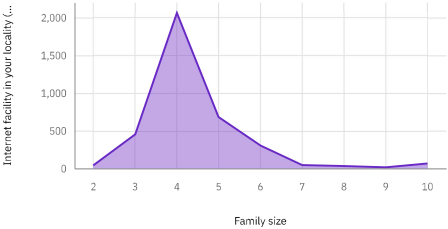


# DATA VISUALISATION

• IM



Internet facility in your locality by Family size



# DATA VISUALISATION

• IM2




Sleep time (Hours) and Time spent on social media (Hours)

Sleep time (Ho...	Time spent on...
1	16
2	17
3	20
4	54

Drag and drop fields to build a visualization

Create a visualization

Sleep time (Hours), Study time (Hours)



# DATA VISUALISATION

Click to refresh view



Interested in Gaming?

●...



0 0.2 0.4 0.6 0.8 1 1.2 1.4 1.6 1.8 2

# DATA VISUALISATION

• LETS CHECKOUT THE VIDEO



Click → edit text

