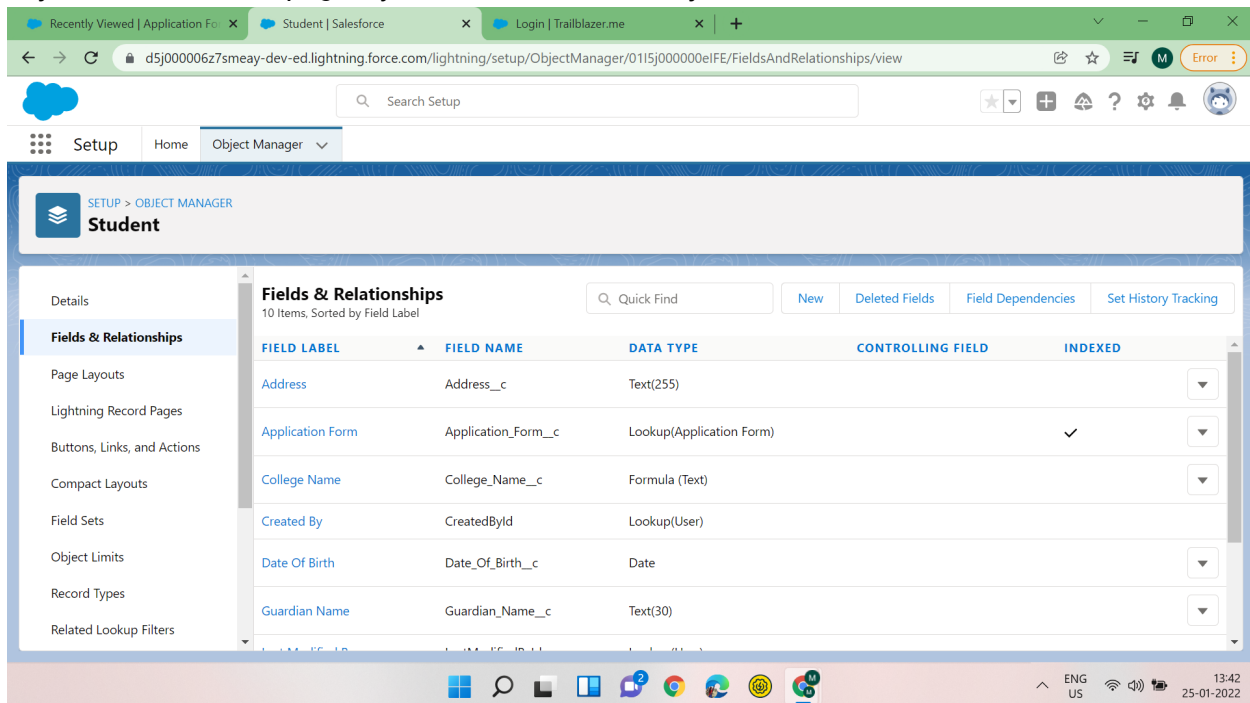


DAY 3:

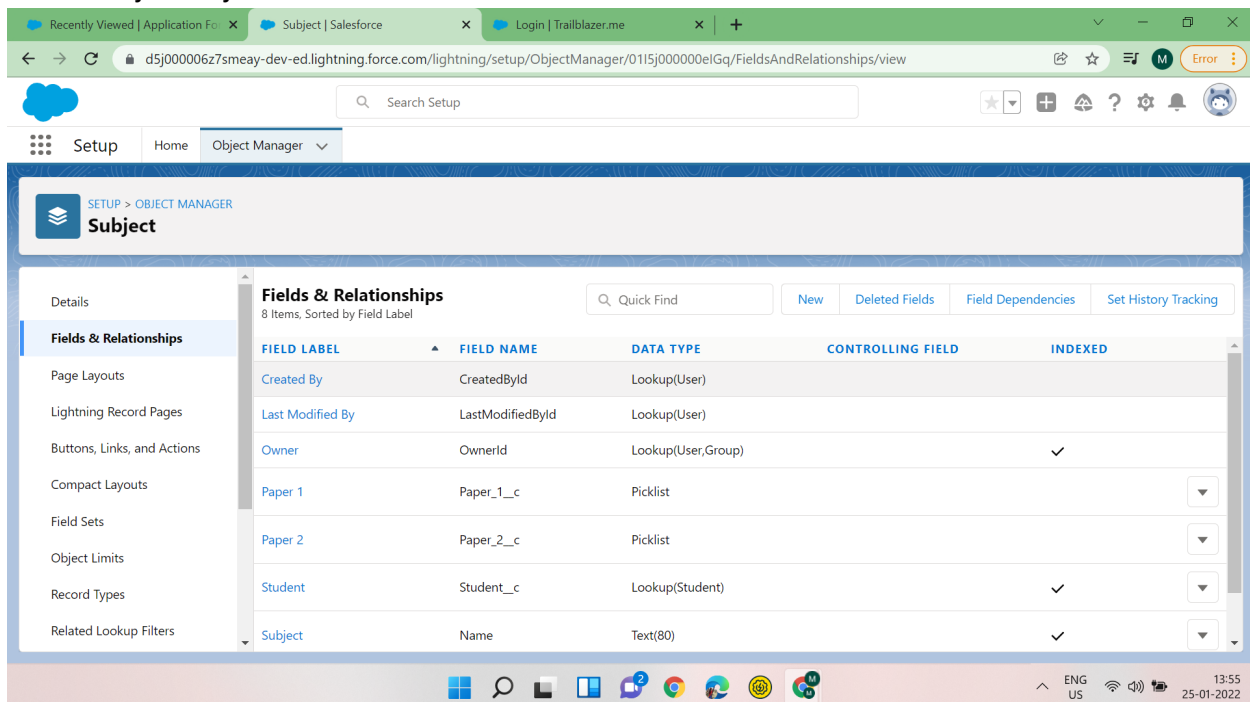
I have created student as a custom object and I have created certain fields for the student object. And I have set page layouts for the student object.



The screenshot shows the Salesforce Setup interface for the 'Student' object. The left sidebar contains a navigation menu with options: Details, Fields & Relationships (selected), Page Layouts, Lightning Record Pages, Buttons, Links, and Actions, Compact Layouts, Field Sets, Object Limits, Record Types, and Related Lookup Filters. The main content area is titled 'Fields & Relationships' and shows 10 items, sorted by Field Label. The table below lists the fields:

FIELD LABEL	FIELD NAME	DATA TYPE	CONTROLLING FIELD	INDEXED
Address	Address__c	Text(255)		
Application Form	Application_Form__c	Lookup(Application Form)		✓
College Name	College_Name__c	Formula (Text)		
Created By	CreatedById	Lookup(User)		
Date Of Birth	Date_Of_Birth__c	Date		
Guardian Name	Guardian_Name__c	Text(30)		

then I have created subject custom object in that I have created subject id, paper1, paper2 fields to the subject object.



The screenshot shows the Salesforce Setup interface for the 'Subject' object. The left sidebar contains a navigation menu with options: Details, Fields & Relationships (selected), Page Layouts, Lightning Record Pages, Buttons, Links, and Actions, Compact Layouts, Field Sets, Object Limits, Record Types, and Related Lookup Filters. The main content area is titled 'Fields & Relationships' and shows 8 items, sorted by Field Label. The table below lists the fields:

FIELD LABEL	FIELD NAME	DATA TYPE	CONTROLLING FIELD	INDEXED
Created By	CreatedById	Lookup(User)		
Last Modified By	LastModifiedById	Lookup(User)		
Owner	OwnerId	Lookup(User,Group)		✓
Paper 1	Paper_1__c	Picklist		
Paper 2	Paper_2__c	Picklist		
Student	Student__c	Lookup(Student)		✓
Subject	Name	Text(80)		✓

then I have created a new profile as test profile

Recently Viewed | Application Fo x Profiles | Salesforce x Login | Trailblazer.me x +

d5j000006z7smeay-dev-ed.lightning.force.com/lightning/setup/EnhancedProfiles/page?address=%2F00e5j000000dSeb

Search Setup

Setup Home Object Manager

prof

Users

Profiles

Didn't find what you're looking for? Try using Global Search.

SETUP Profiles

If your organization uses Record Types, use the Edit links in the Record Type Settings section below to make one or more record types available to users with this profile.

Login IP Ranges [0] | Enabled Apex Class Access [0] | Enabled Visualforce Page Access [0] | Enabled External Data Source Access [0] | Enabled Named Credential Access [0] | Enabled Custom Metadata Type Access [0] | Enabled Custom Setting Definitions Access [0] | Enabled Flow Access [0] | Enabled Service Presence Status Access [0] | Enabled Custom Permissions [0]

Profile Detail

Edit Clone Delete View Users

Name	Test profile		
User License	Salesforce	Custom Profile	<input checked="" type="checkbox"/>
Description			
Created By	madha mahi, 1/25/2022, 1:04 AM	Modified By	madha mahi, 1/25/2022, 1:04 AM

Page Layouts

Standard Object Layouts			
Global	Global Layout [View Assignment]	Legal Entity	Legal Entity Layout [View Assignment]
Email Application	Not Assigned [View Assignment]	Macro	Macro Layout [View Assignment]
Home Page Layout	DE Default [View Assignment]	Metric	Varies by Record Type [View Assignment]
Account	Account Layout [View Assignment]	Metric Data Link	Metric Data Link Layout [View Assignment]

I have created recorder typed business account and saving account.

Recently Viewed | Application Fo x Account | Salesforce x Login | Trailblazer.me x +

d5j000006z7smeay-dev-ed.lightning.force.com/lightning/setup/ObjectManager/Account/RecordTypes/view

Search Setup

Setup Home Object Manager

SETUP > OBJECT MANAGER Account

Details

Fields & Relationships

Page Layouts

Lightning Record Pages

Buttons, Links, and Actions

Compact Layouts

Field Sets

Object Limits

Record Types

Related Lookup Filters

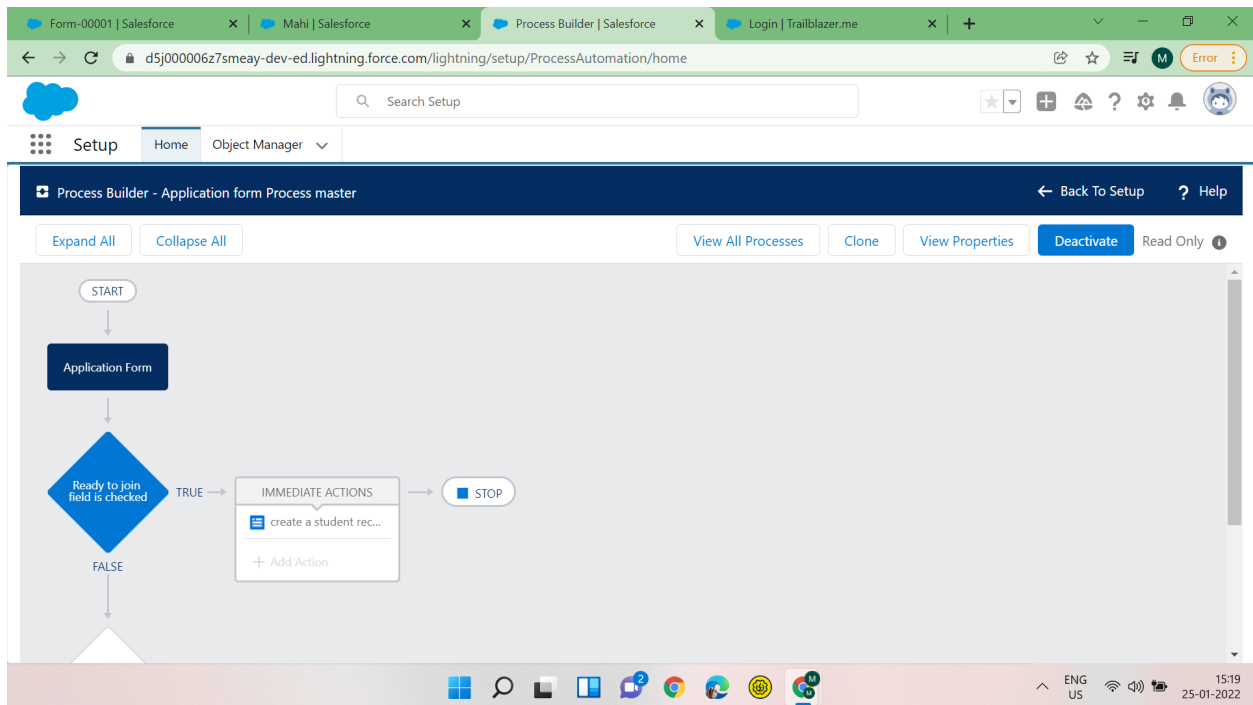
Record Types

2 Items, Sorted by Record Type Label

Quick Find New Page Layout Assignment

RECORD TYPE LABEL	DESCRIPTION	ACTIVE	MODIFIED BY
Business Account		<input checked="" type="checkbox"/>	madha mahi, 1/25/2022, 1:18 AM
Saving Account		<input checked="" type="checkbox"/>	madha mahi, 1/25/2022, 1:16 AM

I have created a process builder as process builder automation master,



and I have created an email alert for the process builder.

The screenshot shows the Salesforce Setup page for 'Email Alerts'. The left sidebar contains a search bar with 'EMAIL ALERTS' and a list of navigation items: 'Process Automation', 'Workflow Actions', and 'Email Alerts'. The main content area displays the 'Email Alert' configuration for 'TEST EMAIL'. The configuration includes fields for 'Description', 'Unique Name', 'From Email Address', 'Recipients', 'Email Template', 'Object', 'Created By', and 'Modified By'. The 'Recipients' field lists 'User: madha.mahli', 'User: mahli.guest', 'User: Integration User', and 'User: Security User'. The 'Email Template' is 'Marketing_Product Inquiry Response' and the 'Object' is 'Application Form'. The 'Created By' and 'Modified By' fields both show 'madha.mahli' on 1/25/2022, 1:54 AM. The bottom section shows 'Rules Using This Email Alert' with a link to 'Rules Using This Email Alert Help'.