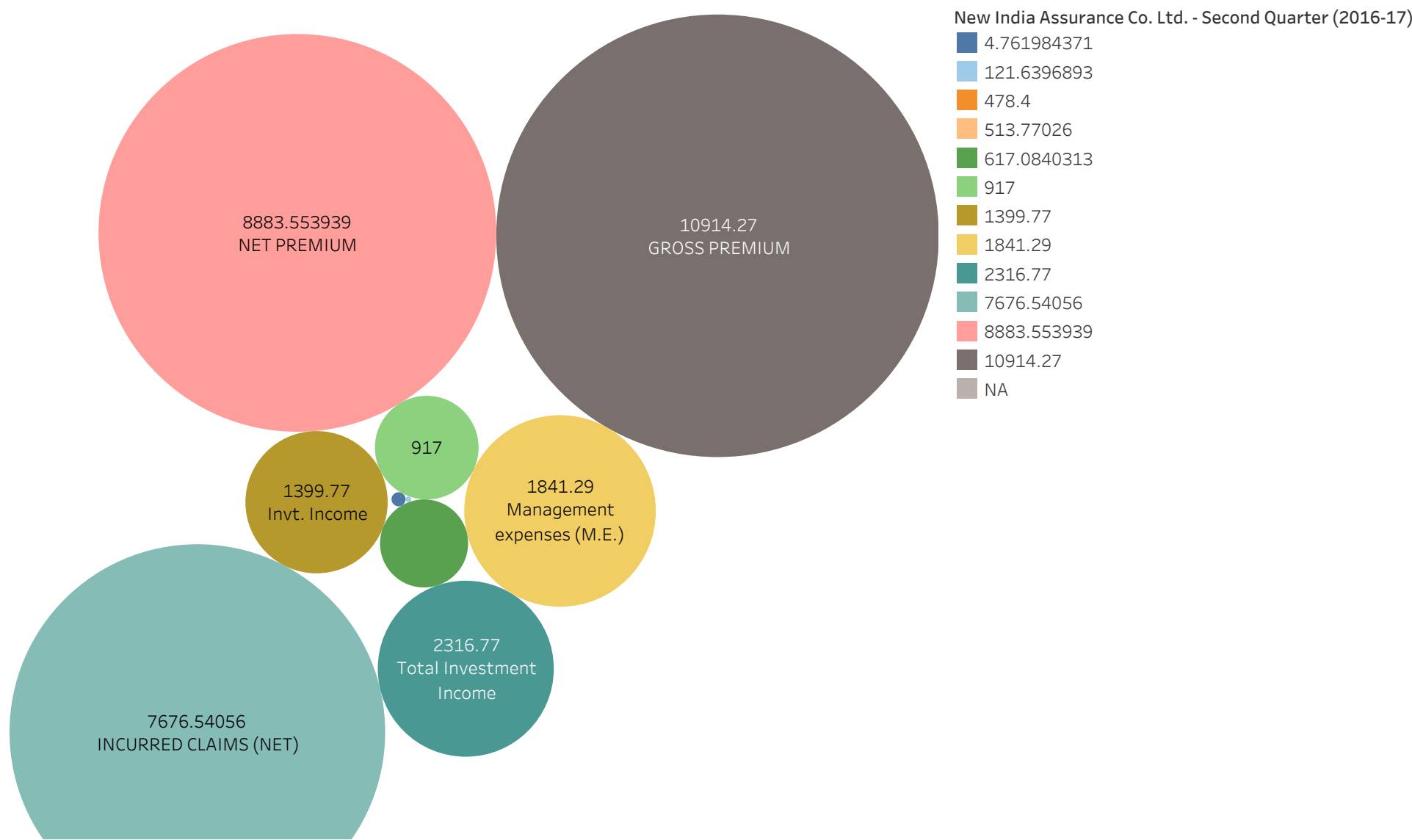


Comparison (2016-17)data visualization



New India Assurance Co. Ltd. - Second Quarter (2016-17) and PARTICULARS (Amt. in Rs. Crs.). Color shows details about New India Assurance Co. Ltd. - Second Quarter (2016-17). Size shows sum of United Insurance Co. Ltd. - Second Quarter (2016-17). The marks are labeled by New India Assurance Co. Ltd. - Second Quarter (2016-17) and PARTICULARS (Amt. in Rs. Crs.). The view is filtered on Exclusions (New India Assurance Co. Ltd. - Second Quarter (2016-17),PARTICULARS (Amt. in Rs. Crs.)), which keeps 13 members.

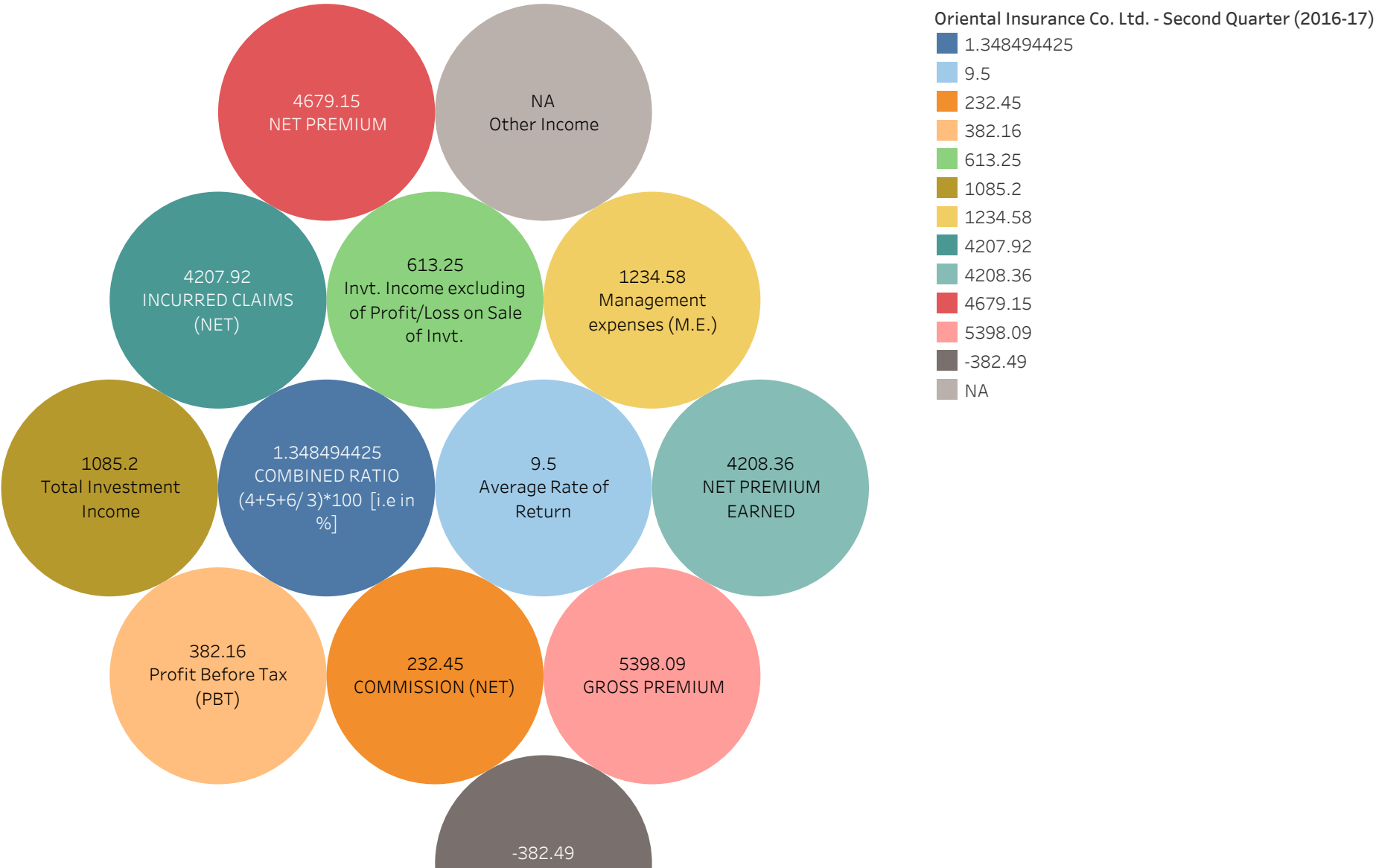
Comparison (2016-17)data visualization



New India Assurance Co. Ltd. - Second Quarter (2016-17) and PARTICULARS (Amt. in Rs. Crs.). Color shows details about New India Assurance Co. Ltd. - Second Quarter (2016-17). Size shows sum of United Insurance Co. Ltd. - Second Quarter (2016-17). The marks are labeled by New India Assurance Co. Ltd. - Second Quarter (2016-17) and PARTICULARS (Amt. in Rs. Crs.). The view is filtered on Exclusions (New India Assurance Co. Ltd. - Second Quarter (2016-17),PARTICULARS (Amt. in Rs. Crs.)), which keeps 13 members.

New India Assurance Co. Ltd. - Second Quarter (2016-17)	
<div></div>	4.761984371
<div></div>	121.6396893
<div></div>	478.4
<div></div>	513.77026
<div></div>	617.0840313
<div></div>	917
<div></div>	1399.77
<div></div>	1841.29
<div></div>	2316.77
<div></div>	7676.54056
<div></div>	8883.553939
<div></div>	10914.27
<div></div>	NA

Data of Oriental Insurance Co Ltd (2015-17)



Oriental Insurance Co. Ltd. - Second Quarter (2016-17) and PARTICULARS (Amt. in Rs. Crs.). Color shows details about Oriental Insurance Co. Ltd. - Second Quarter (2016-17). Size shows count of Oriental Insurance Co. Ltd. - Second Quarter (2015-16). The marks are labeled by Oriental Insurance Co. Ltd. - Second Quarter (2016-17) and PARTICULARS (Amt. in Rs. Crs.). The view is filtered on Exclusions (Oriental Insurance Co. Ltd. - Second Quarter (2016-17),PARTICULARS (Amt. in Rs. Crs.)), which keeps 13 members.

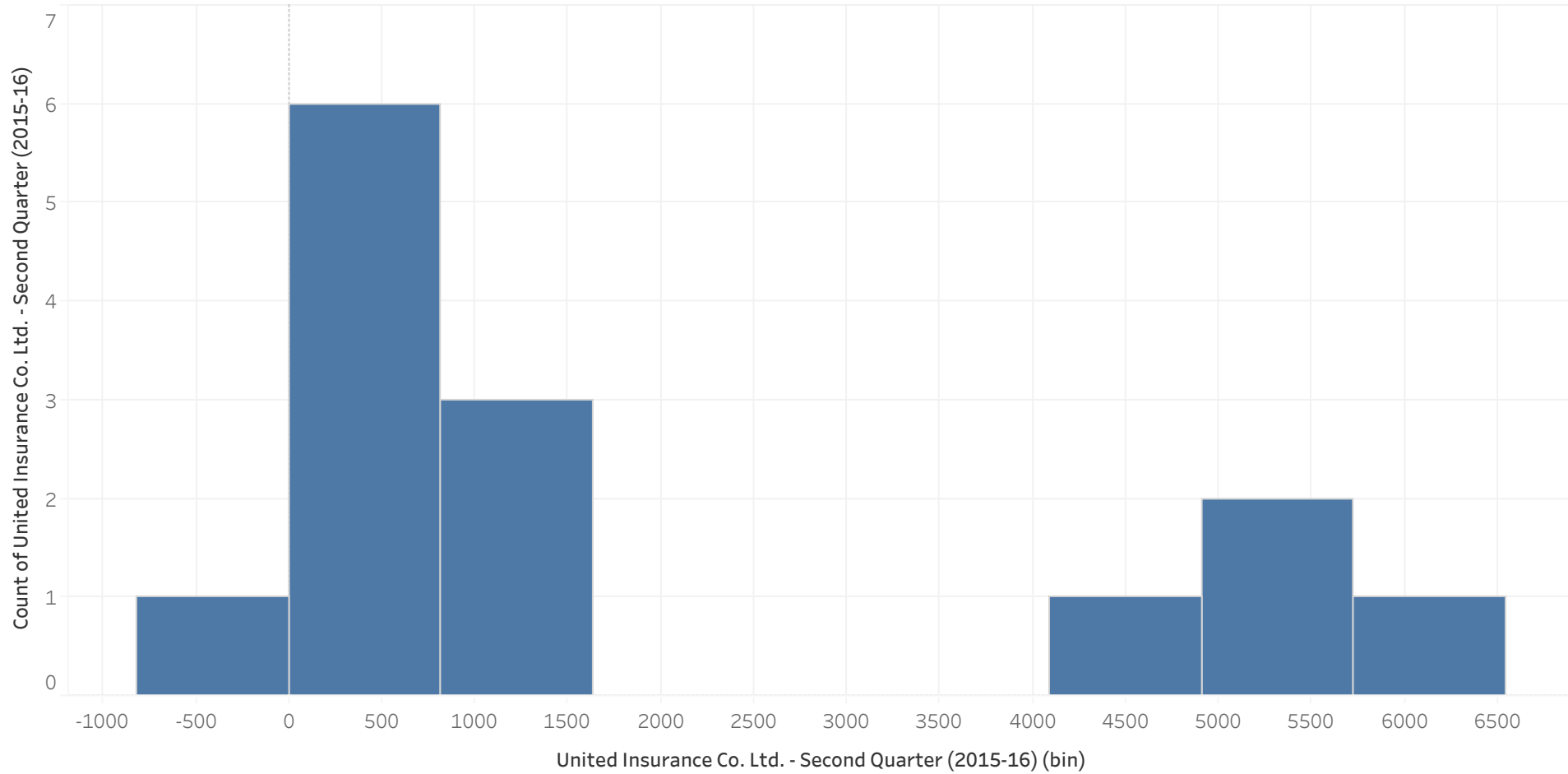
Data of Oriental Insurance Co Ltd (2015-17)



Oriental Insurance Co. Ltd. - Second Quarter (2016-17) and PARTICULARS (Amt. in Rs. Crs.). Color shows details about Oriental Insurance Co. Ltd. - Second Quarter (2016-17). Size shows count of Oriental Insurance Co. Ltd. - Second Quarter (2015-16). The marks are labeled by Oriental Insurance Co. Ltd. - Second Quarter (2016-17) and PARTICULARS (Amt. in Rs. Crs.). The view is filtered on Exclusions (Oriental Insurance Co. Ltd. - Second Quarter (2016-17),PARTICULARS (Amt. in Rs. Crs.)), which keeps 13 members.

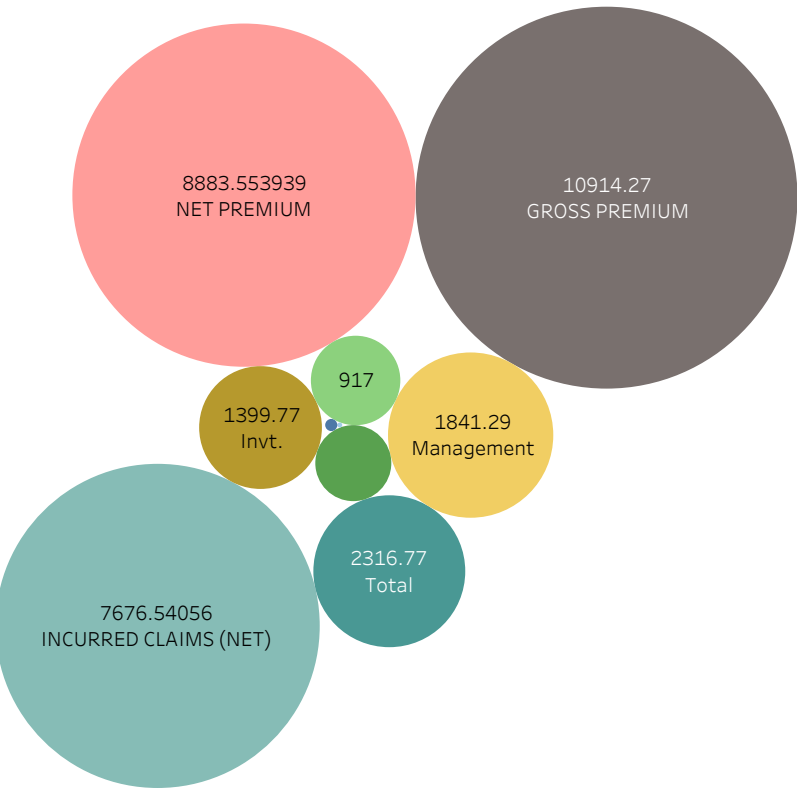
Oriental Insurance Co. Ltd. - Second Quarter (2016-17)

- 1.348494425
- 9.5
- 232.45
- 382.16
- 613.25
- 1085.2
- 1234.58
- 4207.92
- 4208.36
- 4679.15
- 5398.09
- 382.49
- NA

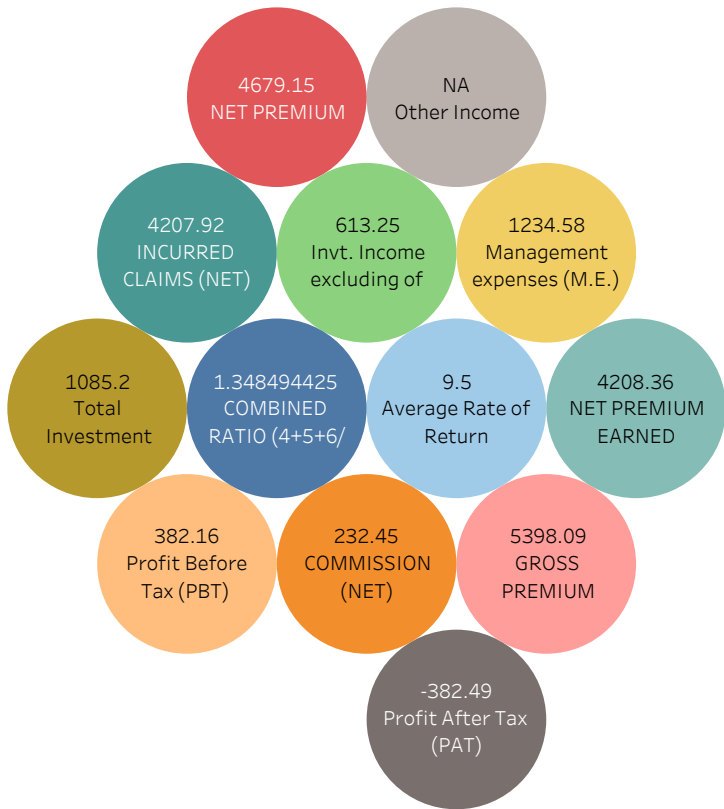


The trend of count of United Insurance Co. Ltd. - Second Quarter (2015-16) for United Insurance Co. Ltd. - Second Quarter (2015-16) (bin).

Comparison (2016-17)data visualization



Data of Oriental Insurance Co Ltd (2015-17)



- New India Assurance Co. ...
- 4.761984371
 - 121.6396893
 - 478.4
 - 513.77026
 - 617.0840313
 - 917
 - 1399.77
 - 1841.29
 - 2316.77
 - 7676.54056
 - 8883.553939
 - 10914.27
 - N/A
- Oriental Insurance Co. Lt..
- 1.348494425
 - 9.5
 - 232.45
 - 382.16
 - 613.25
 - 1085.2
 - 1234.58
 - 4207.92
 - 4208.36
 - 4679.15
 - 5398.09
 - 382.49
 - N/A