

Data Analytics

Details_of_Tank_Ponds_O...

Search

Tables

Name of the Region

Type

Measure Names

Any other remarks relevant ...

How many No. of Water Bo...

How many under the Contr...

How many under the Contr...

How many under the Contr...

How many under the Contr...

No. of Ooranis

No. of Ponds

No. of Tanks

Other Water Bodies if any

Total No. of Water Bodies

Details_of_Tank_Ponds_Oo...

Measure Values

Pages

Columns

Name of the Region

Rows

Measure Values

Filters

Measure Names

SUM(Total No. of ..

Name of the Region

Marks

Automatic

Color

Size

Label

Detail

Tooltip

Measur..

Measure Values

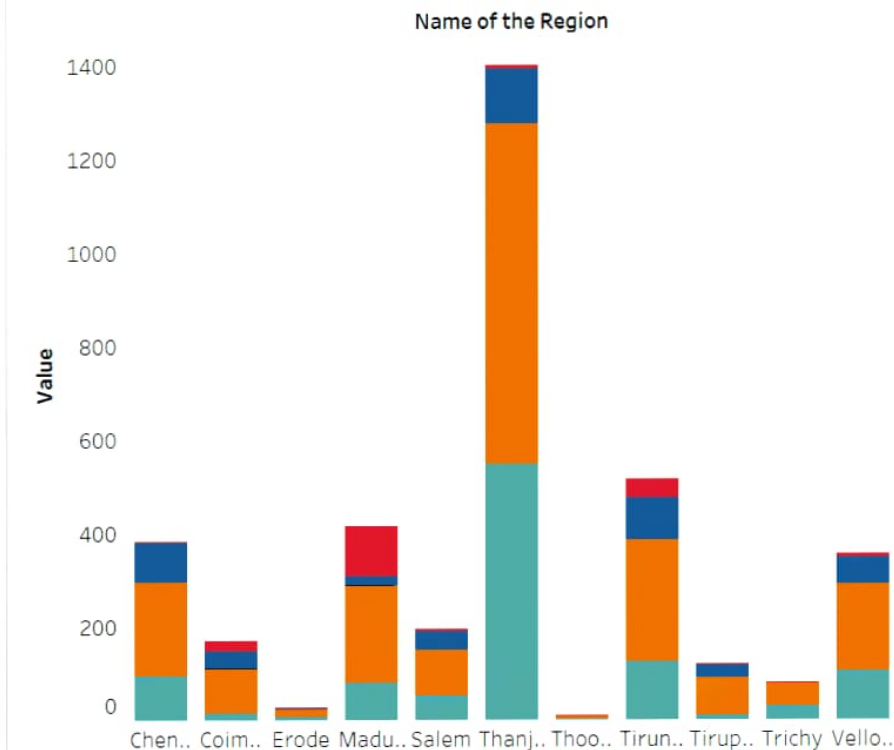
SUM(No. of Oorani..

SUM(No. of Ponds)

SUM(Total No. of ..

SUM(No. of Tanks)

Sheet 2



■ No. of Ooranis
■ No. of Ponds
■ Total No. of Water Bo..
■ No. of Tanks

Layout <

Phone

Device Preview

Desktop Browser (1000 x 800) ▼

Sheet 1

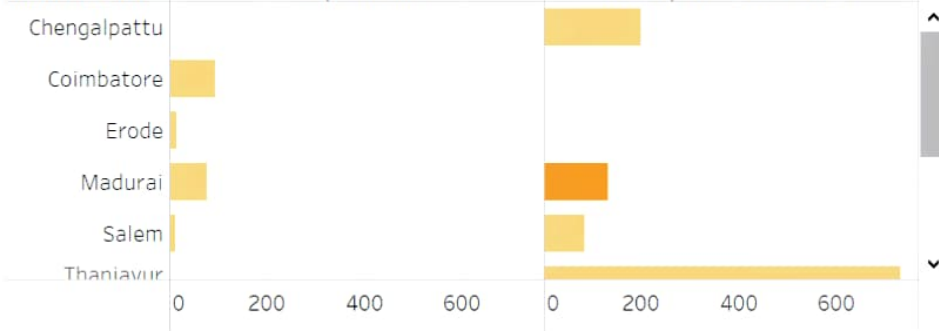
Sheet 2

- Horizontal
- Vertical
- Text
- Image
- Web Page
- Blank
- Navigation
- Download
- Extension

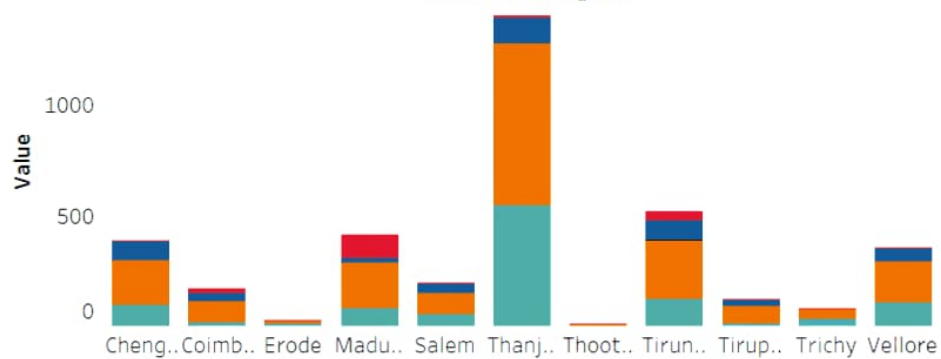
Tiled	Floating
	

☐ Show dashboard title

Name of the R...	Type
Corporations	Municipalities and Others

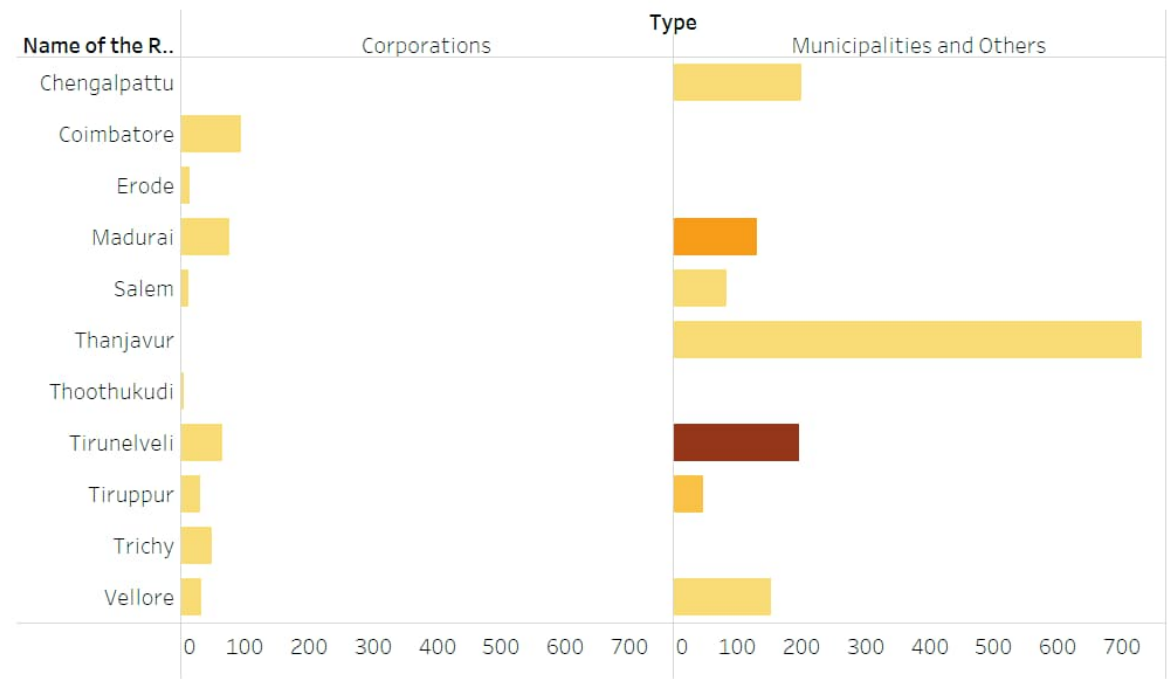


Name of the Region



📄 Data Source
📄 Sheet 1
📄 Sheet 2
📊 Dashboard 1
📖 Story 1
📄
📄
📄

< There are more no. of issues in Tirunelveli (municipalities) Thanjavur has more no. of water bodies compare to other In thanjavur their are more no. of ponds | >





Thanjavur has more no. of water bodies compare to other

In thanjavur their are more no. of ponds

In Thoothukudi their are less no. of water bodies

