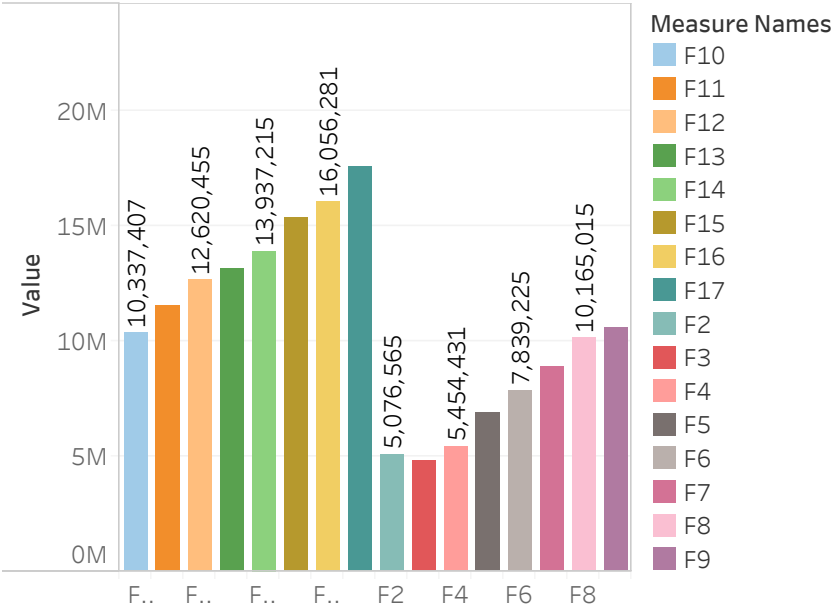
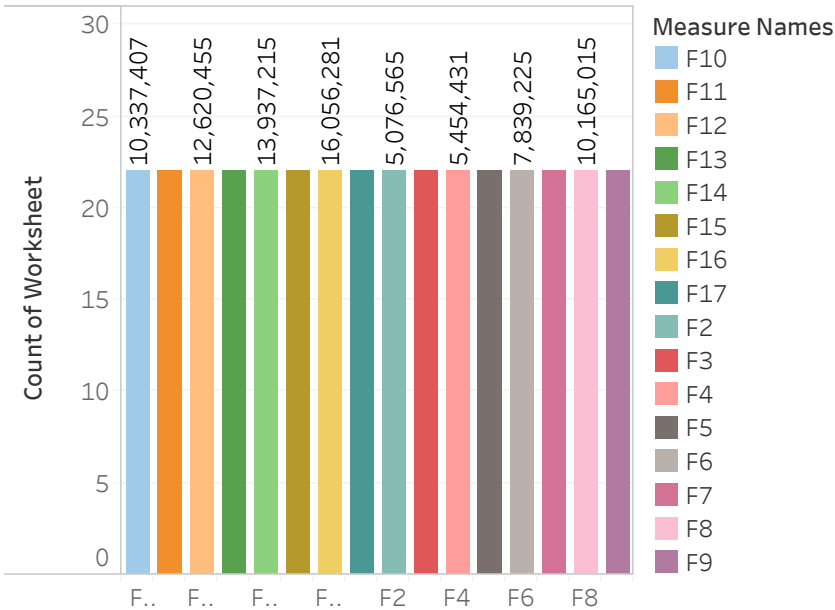


Sheet 1



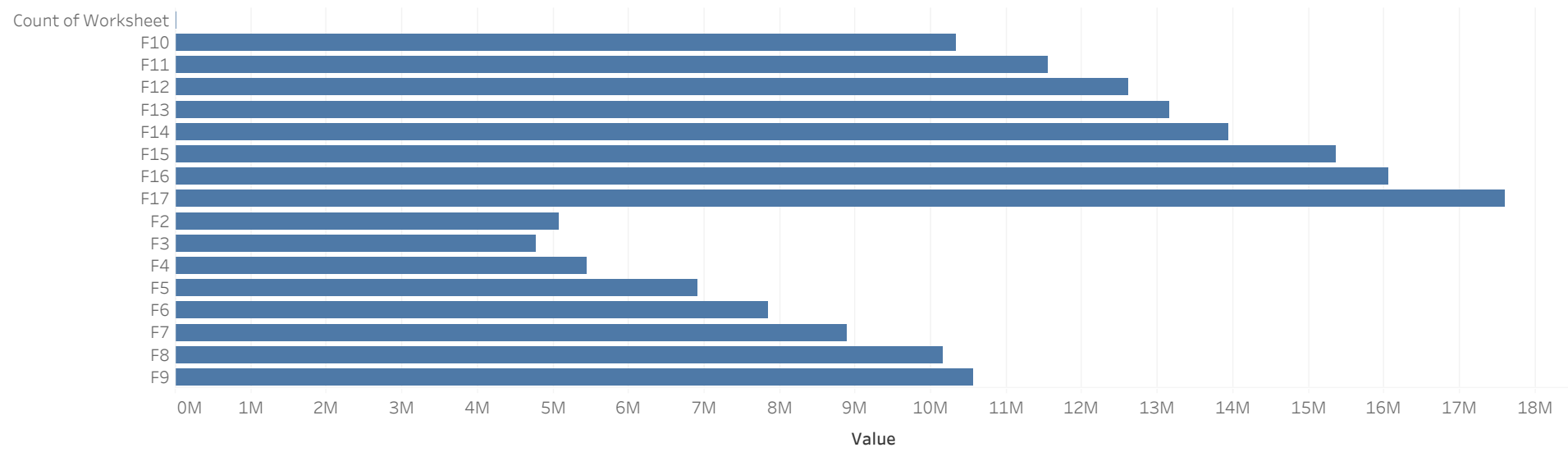
F10, F11, F12, F13, F14, F15, F16, F17, F2, F3, F4, F5, F6, F7, F8, F9 and count of Worksheet. Color shows details about F10, F11, F12, F13, F14, F15, F16, F17, F2, F3, F4, F5, F6, F7, F8 and F9. The marks are labeled by F10, F11, F12, F13, F14, F15, F16, F17, F2, F3, F4, F5, F6, F7, F8 and F9.

Sheet 1



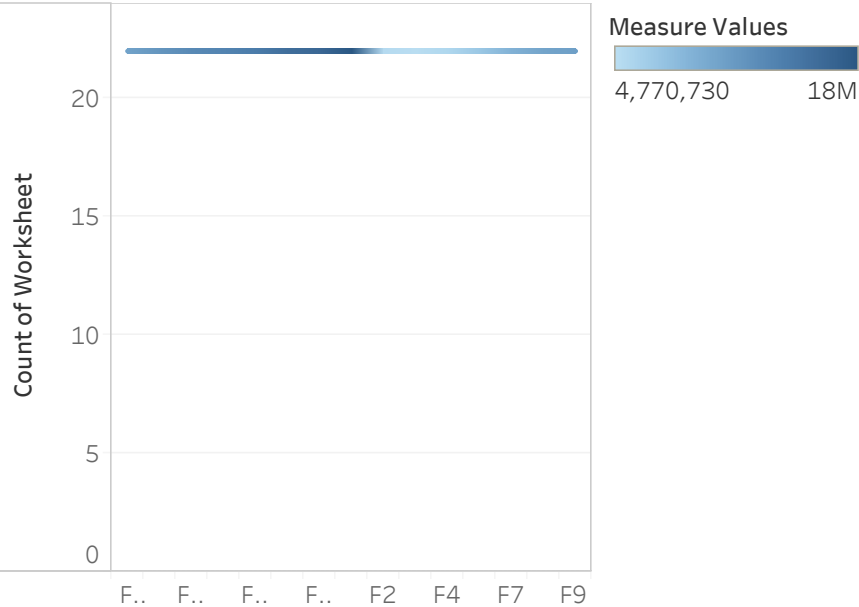
F10, F11, F12, F13, F14, F15, F16, F17, F2, F3, F4, F5, F6, F7, F8, F9 and count of Worksheet. Color shows details about F10, F11, F12, F13, F14, F15, F16, F17, F2, F3, F4, F5, F6, F7, F8 and F9. The marks are labeled by F10, F11, F12, F13, F14, F15, F16, F17, F2, F3, F4, F5, F6, F7, F8 and F9.

Sheet 2



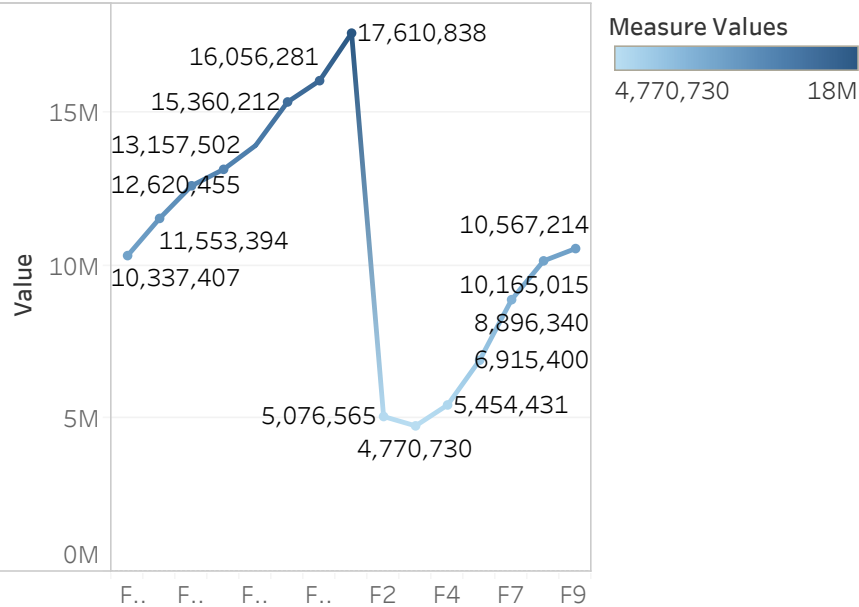
F10, F11, F12, F13, F14, F15, F16, F17, F2, F3, F4, F5, F6, F7, F8, F9 and count of Worksheet.

Sheet 3



Count of Worksheet, F10, F11, F12, F13, F14, F15, F16, F17, F2, F3, F4, F5, F7, F8 and F9. Color shows F10, F11, F12, F13, F14, F15, F16, F17, F2, F3, F4, F5, F7, F8 and F9. For pane Measure Values: The marks are labeled by F10, F11, F12, F13, F14, F15, F16, F17, F2, F3, F4, F5, F7, F8 and F9.

Sheet 3



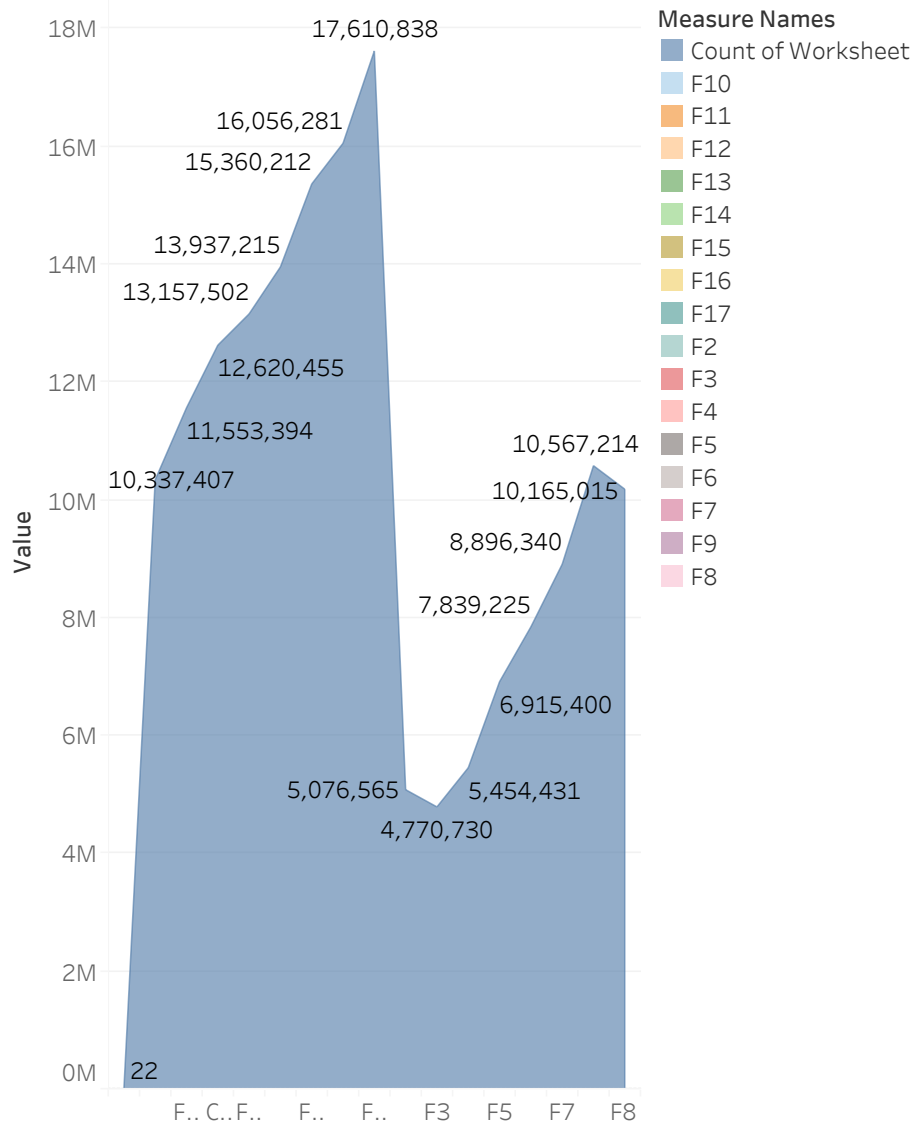
Count of Worksheet, F10, F11, F12, F13, F14, F15, F16, F17, F2, F3, F4, F5, F7, F8 and F9. Color shows F10, F11, F12, F13, F14, F15, F16, F17, F2, F3, F4, F5, F7, F8 and F9. For pane Measure Values: The marks are labeled by F10, F11, F12, F13, F14, F15, F16, F17, F2, F3, F4, F5, F7, F8 and F9.

Sheet 4

Count of Worksheet		22
F10	10,337,407	<div>Measure Values</div> <div>22<div></div>18M</div>
F11	11,553,394	
F12	12,620,455	
F13	13,157,502	
F14	13,937,215	
F15	15,360,212	
F16	16,056,281	
F17	17,610,838	
F2	5,076,565	
F3	4,770,730	
F4	5,454,431	
F5	6,915,400	
F6	7,839,225	
F7	8,896,340	
F8	10,165,015	
F9	10,567,214	

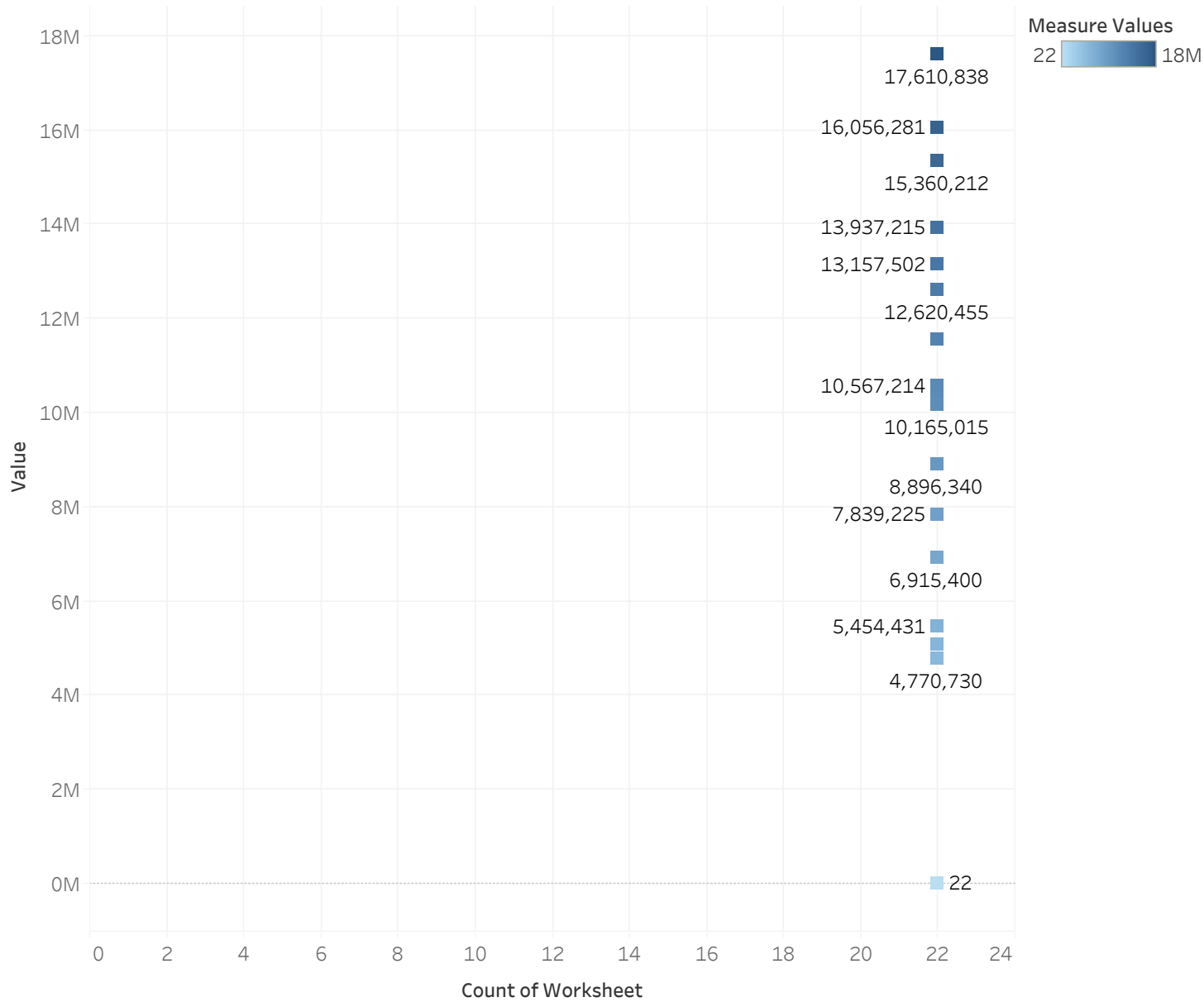
F10, F11, F12, F13, F14, F15, F16, F17, F2, F3, F4, F5, F6, F7, F8, F9 and count of Worksheet. Color shows F10, F11, F12, F13, F14, F15, F16, F17, F2, F3, F4, F5, F6, F7, F8, F9 and count of Worksheet.

Sheet 5



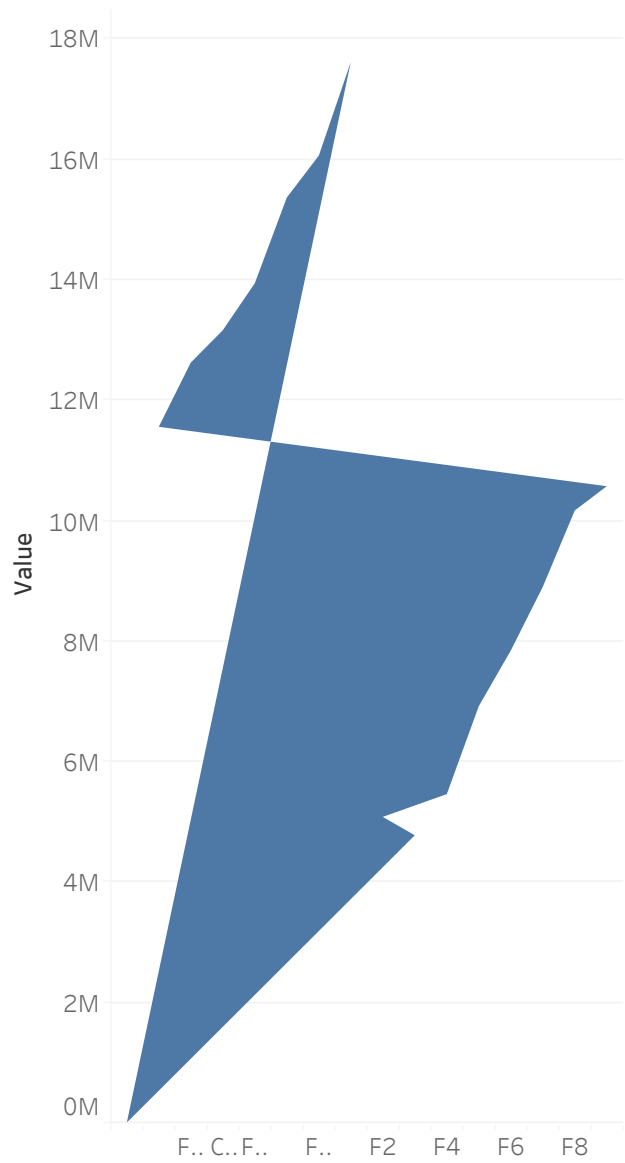
F10, F11, F12, F13, F14, F15, F16, F17, F2, F3, F4, F5, F6, F7, F8, F9 and count of Worksheet. Color shows details about F10, F11, F12, F13, F14, F15, F16, F17, F2, F3, F4, F5, F6, F7, F8, F9 and count of Worksheet. The marks are labeled by F10, F11, F12, F13, F14, F15, F16, F17, F2, F3, F4, F5, F6, F7, F8, F9 and count of Worksheet.

Sheet 6

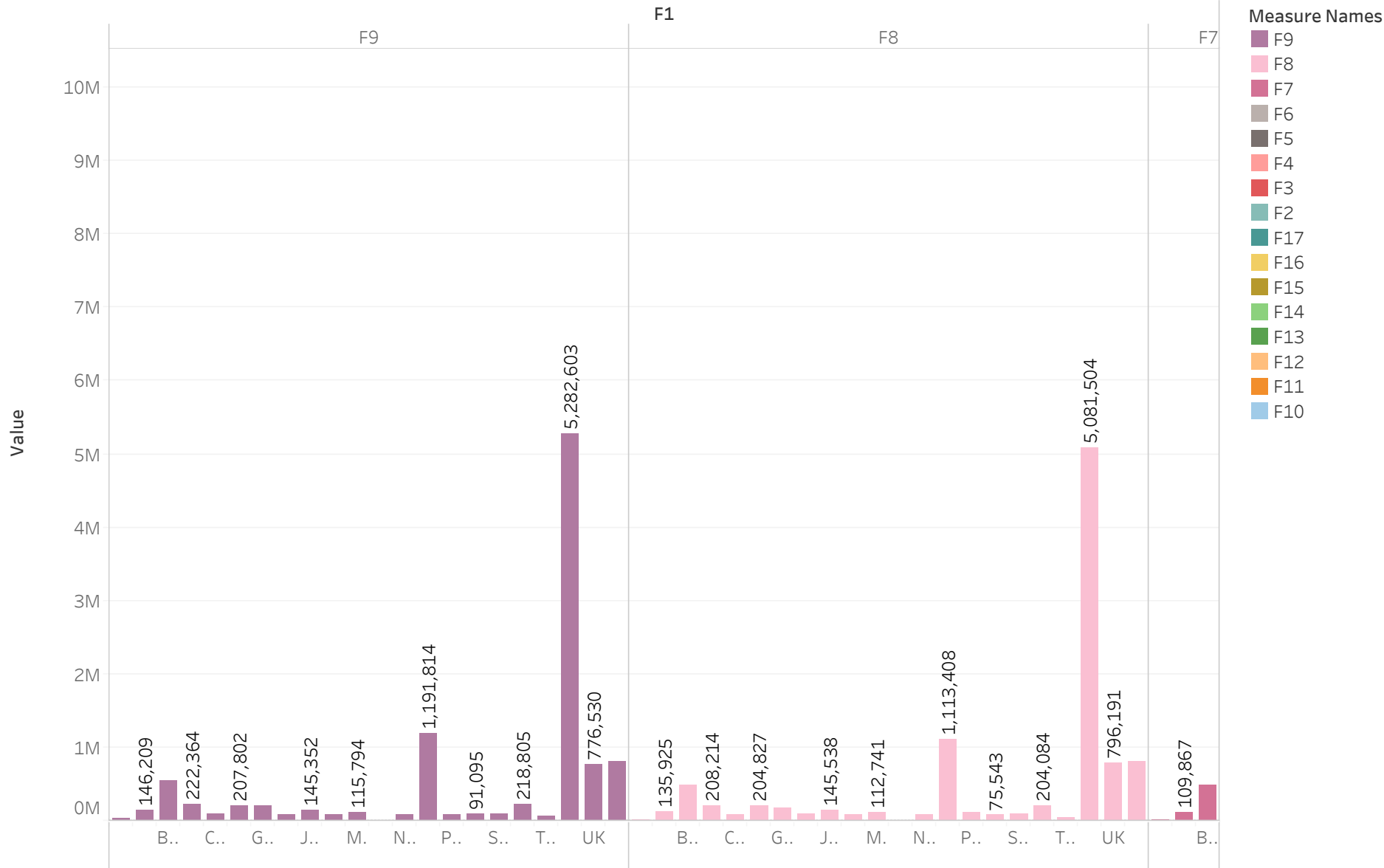


Count of Worksheet vs. F10, F11, F12, F13, F14, F15, F16, F17, F2, F3, F4, F5, F6, F7, F8, F9 and count of Worksheet. Color shows F10, F11, F12, F13, F14, F15, F16, F17, F2, F3, F4, F5, F6, F7, F8, F9 and count of Worksheet. The marks are labeled by F10, F11, F12, F13, F14, F15, F16, F17, F2, F3, F4, F5, F6, F7, F8, F9 and count of Worksheet.

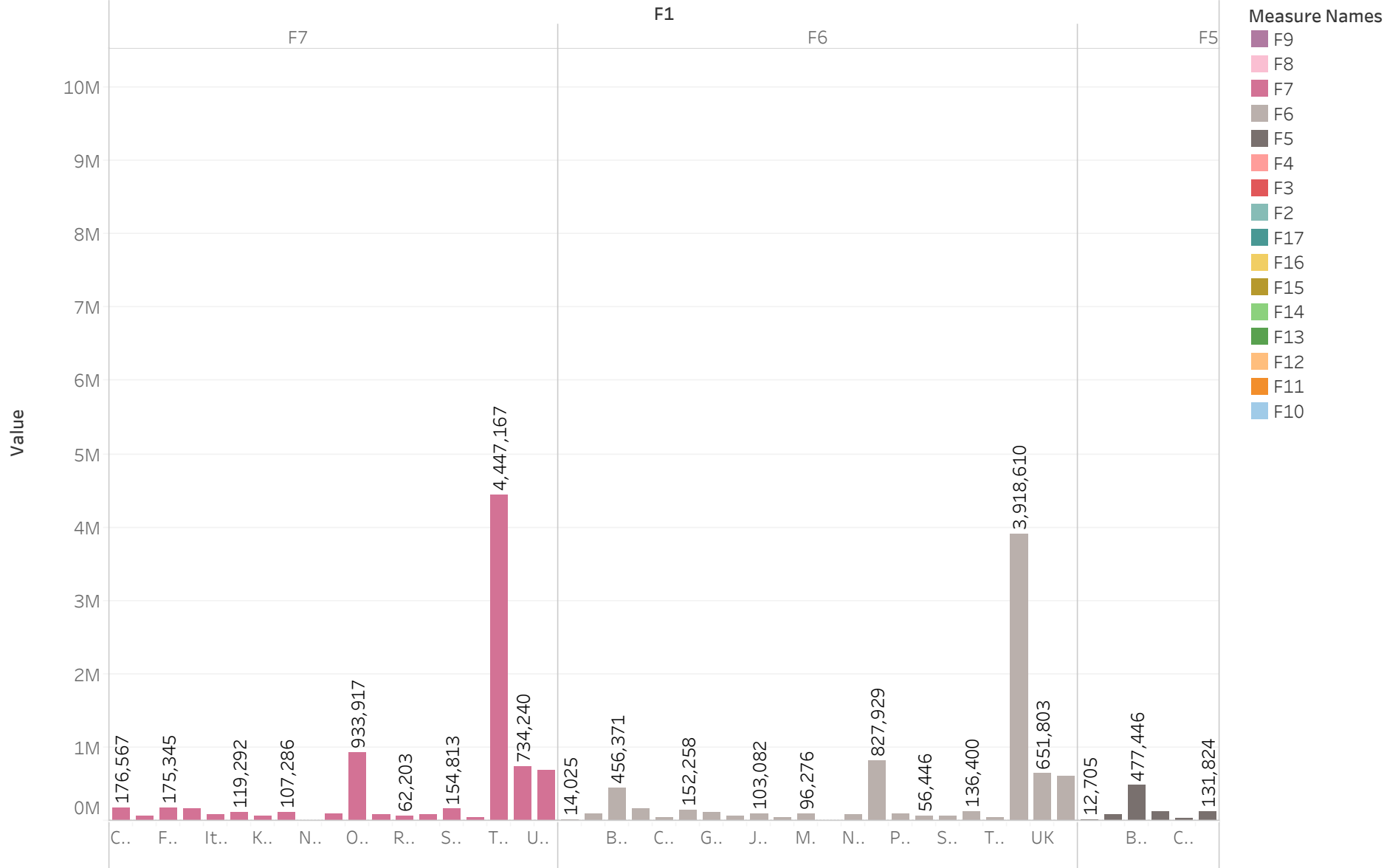
Sheet 7



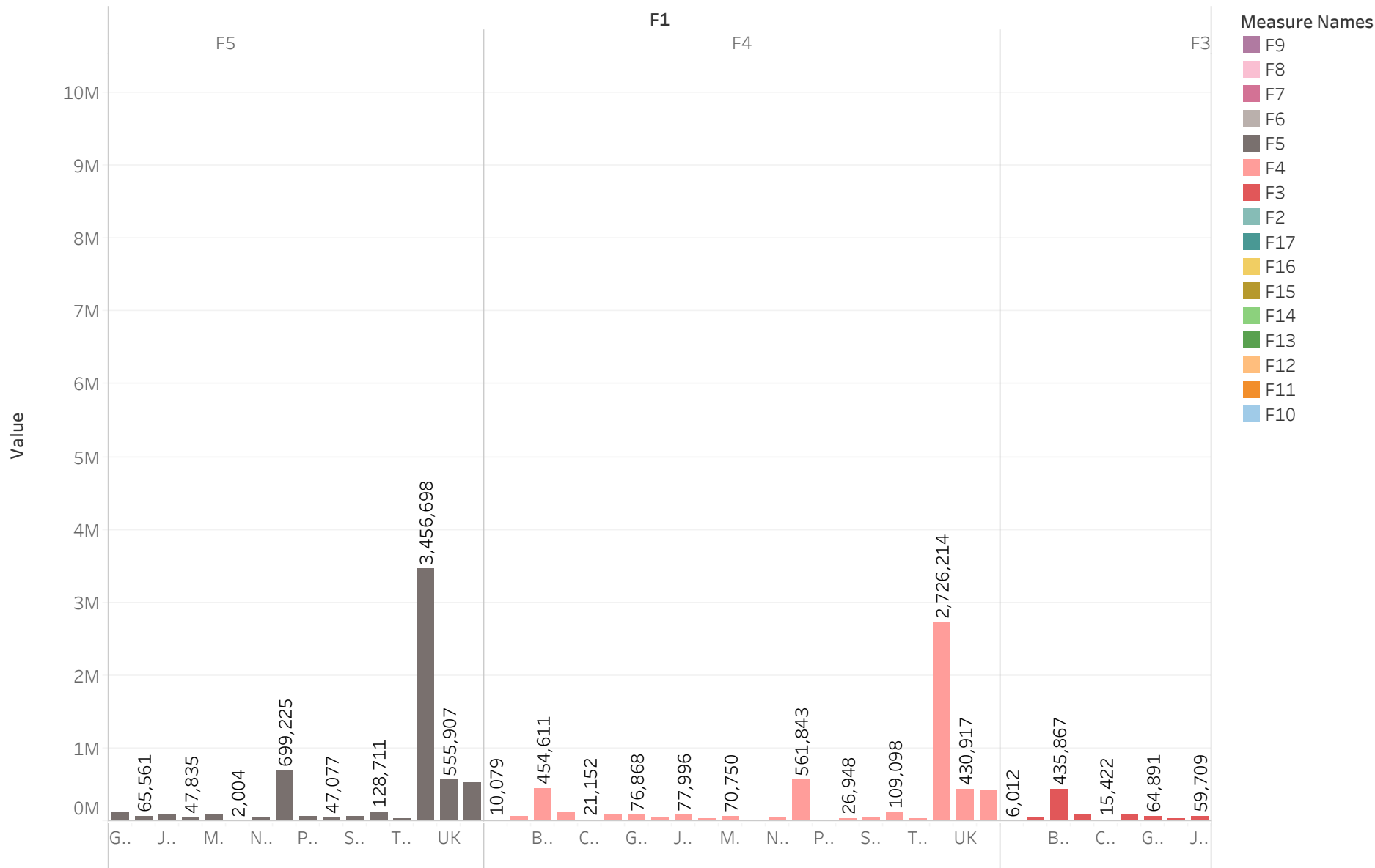
Count of Worksheet, F11, F12, F13, F14, F15, F16, F17, F2, F3, F4, F5, F6, F7, F8 and F9.



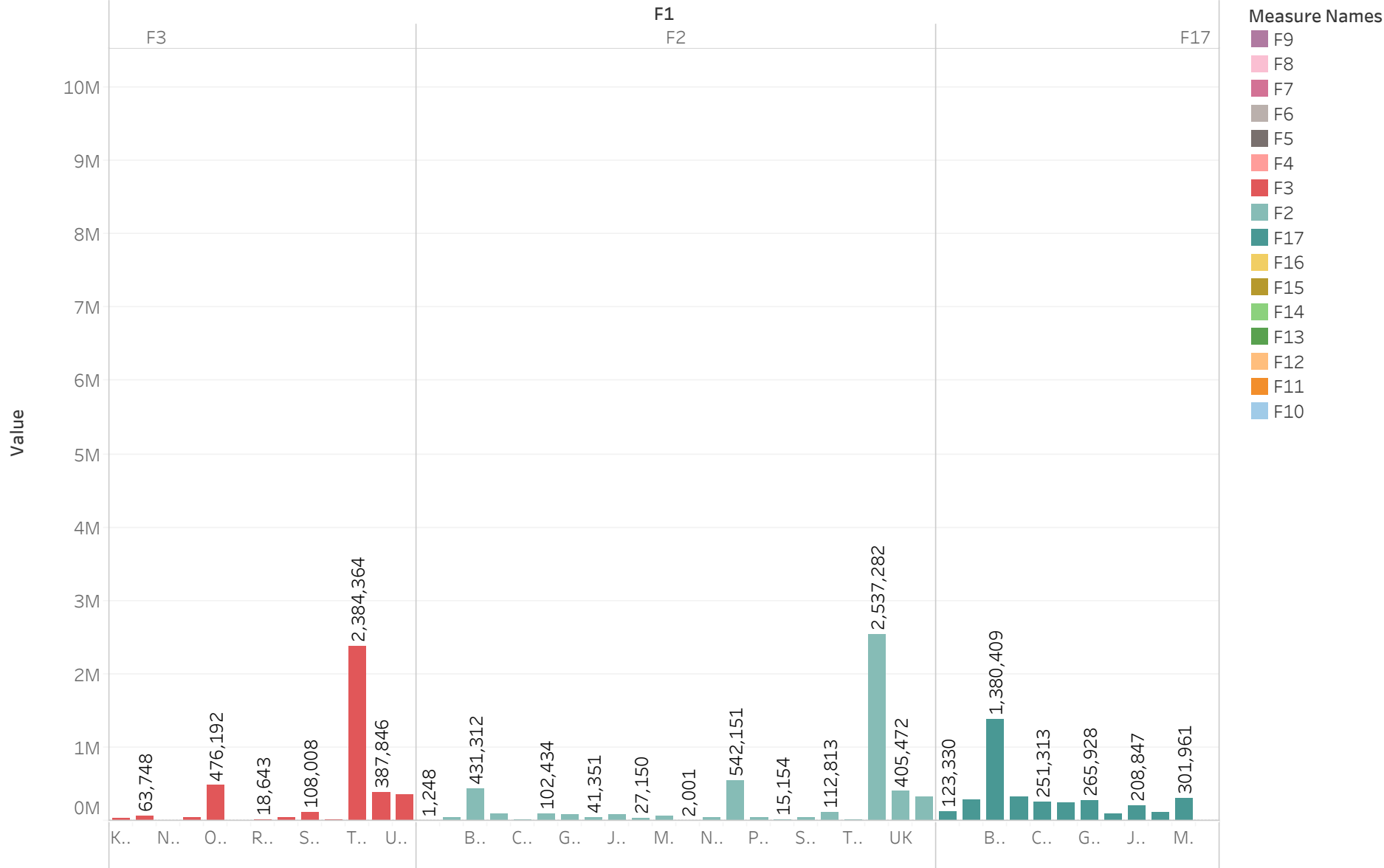
F10, F11, F12, F13, F14, F15, F16, F17, F2, F3, F4, F5, F6, F7, F8 and F9 for each F1. Color shows details about F10, F11, F12, F13, F14, F15, F16, F17, F2, F3, F4, F5, F6, F7, F8 and F9. The marks are labeled by F10, F11, F12, F13, F14, F15, F16, F17, F2, F3, F4, F5, F6, F7, F8 and F9.



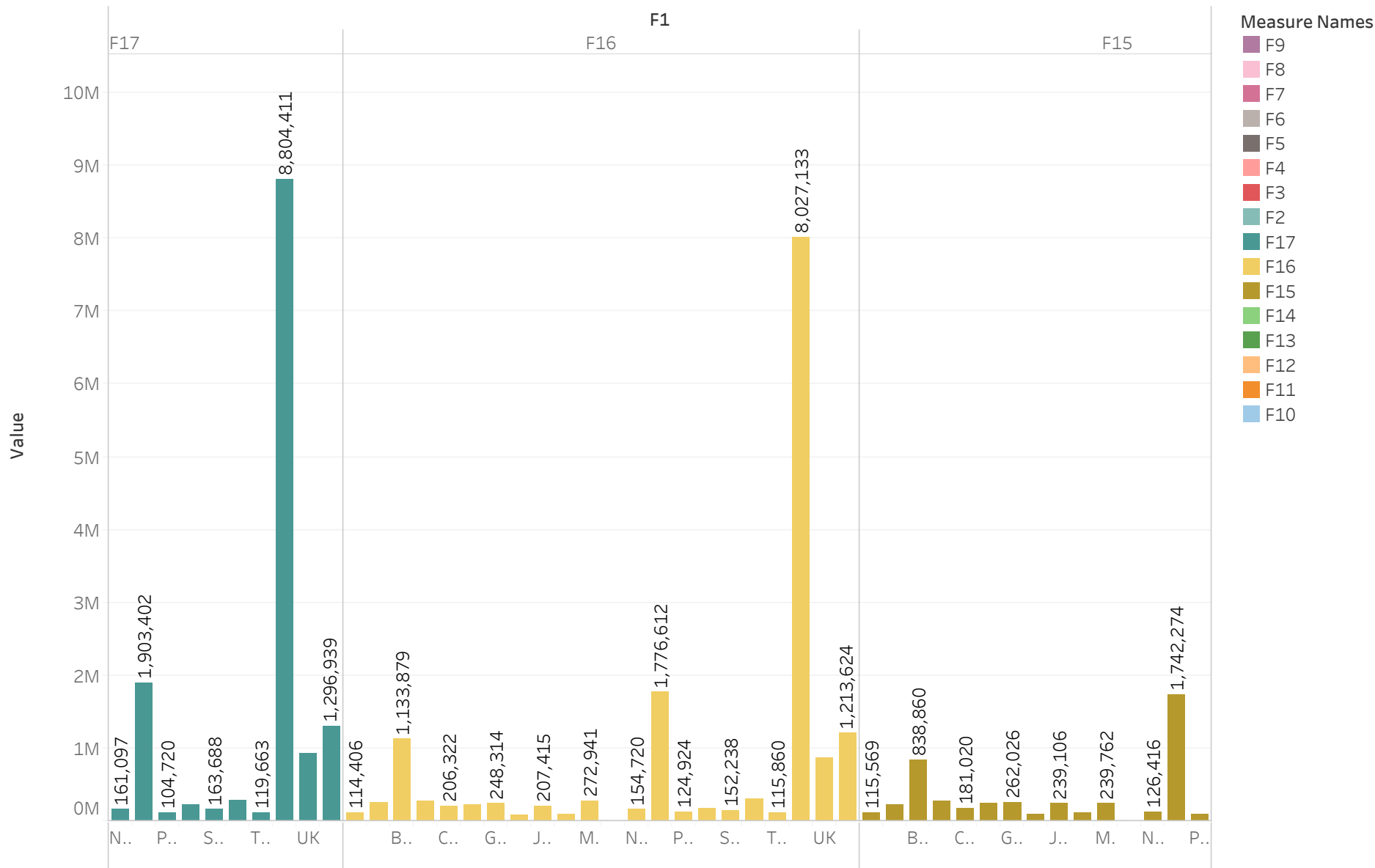
F10, F11, F12, F13, F14, F15, F16, F17, F2, F3, F4, F5, F6, F7, F8 and F9 for each F1. Color shows details about F10, F11, F12, F13, F14, F15, F16, F17, F2, F3, F4, F5, F6, F7, F8 and F9. The marks are labeled by F10, F11, F12, F13, F14, F15, F16, F17, F2, F3, F4, F5, F6, F7, F8 and F9.



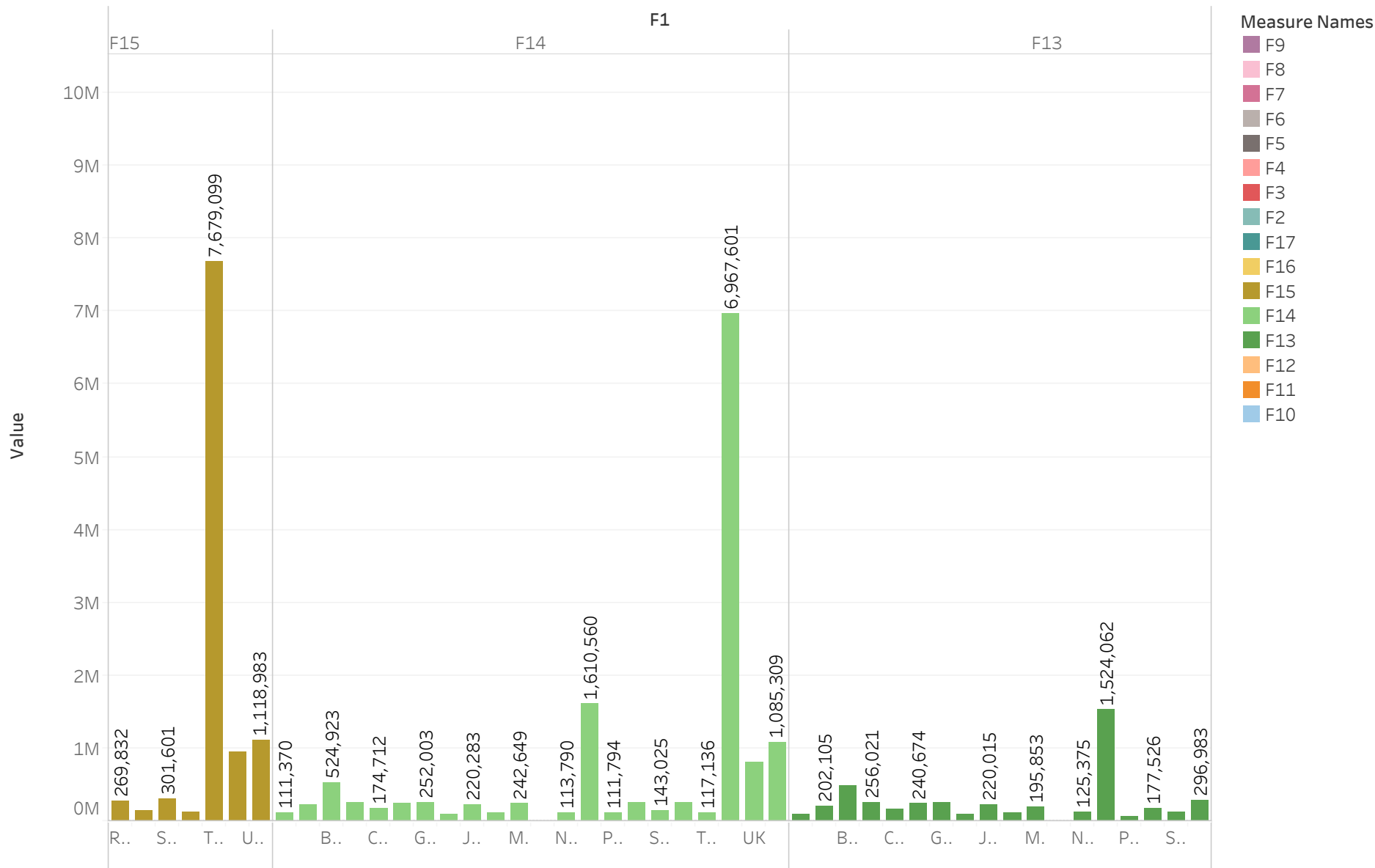
F10, F11, F12, F13, F14, F15, F16, F17, F2, F3, F4, F5, F6, F7, F8 and F9 for each F1. Color shows details about F10, F11, F12, F13, F14, F15, F16, F17, F2, F3, F4, F5, F6, F7, F8 and F9. The marks are labeled by F10, F11, F12, F13, F14, F15, F16, F17, F2, F3, F4, F5, F6, F7, F8 and F9.



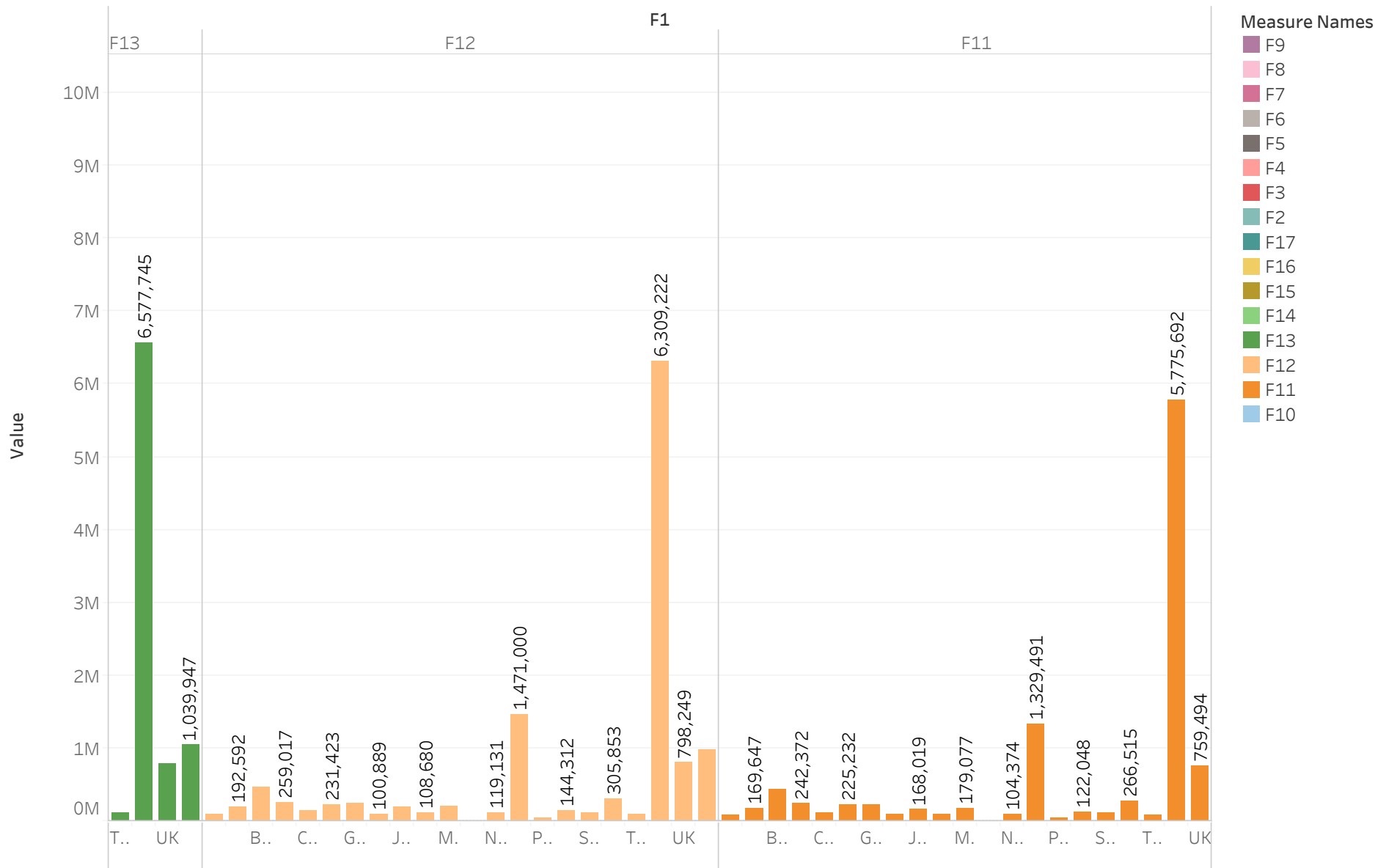
F10, F11, F12, F13, F14, F15, F16, F17, F2, F3, F4, F5, F6, F7, F8 and F9 for each F1. Color shows details about F10, F11, F12, F13, F14, F15, F16, F17, F2, F3, F4, F5, F6, F7, F8 and F9. The marks are labeled by F10, F11, F12, F13, F14, F15, F16, F17, F2, F3, F4, F5, F6, F7, F8 and F9.



F10, F11, F12, F13, F14, F15, F16, F17, F2, F3, F4, F5, F6, F7, F8 and F9 for each F1. Color shows details about F10, F11, F12, F13, F14, F15, F16, F17, F2, F3, F4, F5, F6, F7, F8 and F9. The marks are labeled by F10, F11, F12, F13, F14, F15, F16, F17, F2, F3, F4, F5, F6, F7, F8 and F9.

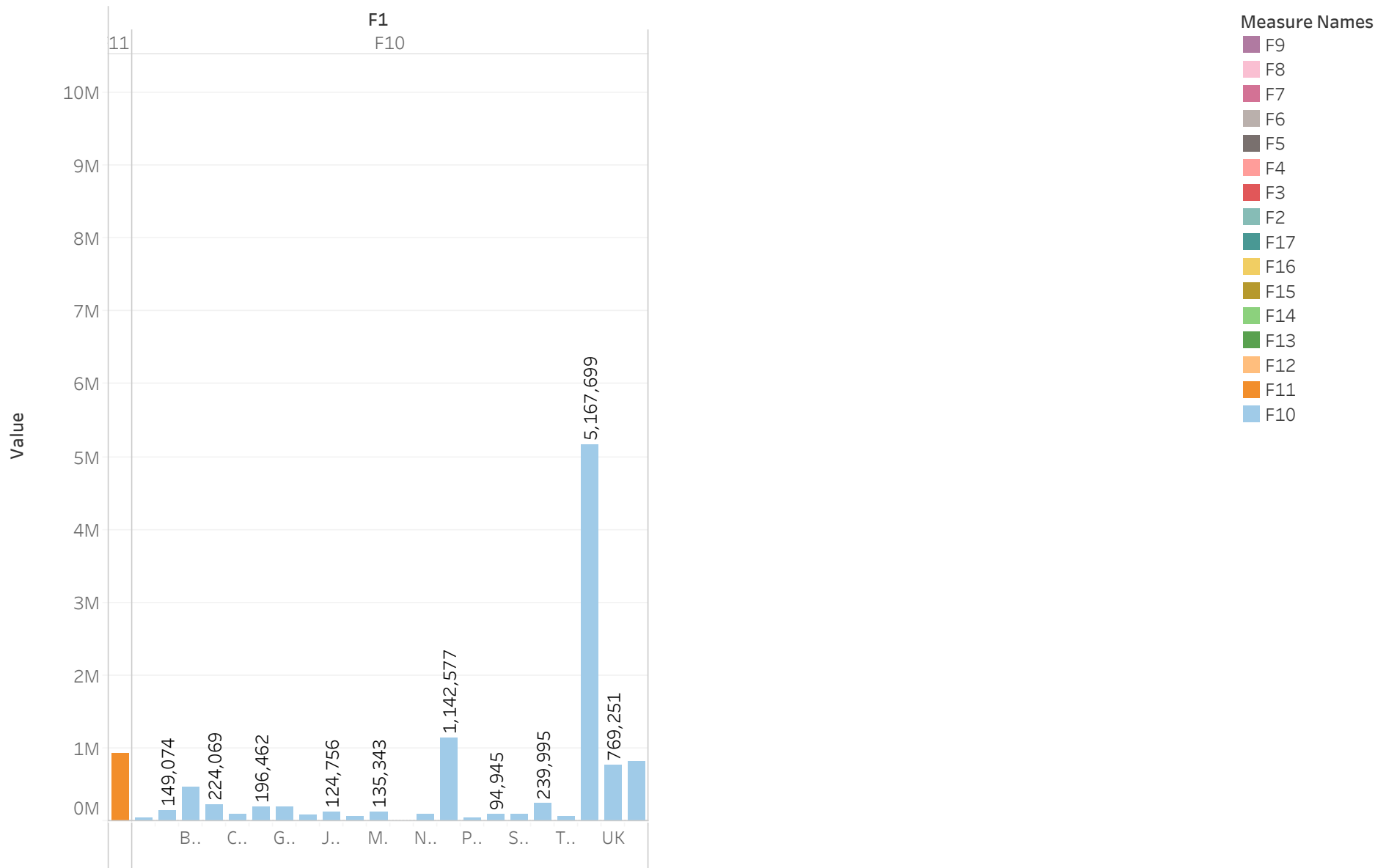


F10, F11, F12, F13, F14, F15, F16, F17, F2, F3, F4, F5, F6, F7, F8 and F9 for each F1. Color shows details about F10, F11, F12, F13, F14, F15, F16, F17, F2, F3, F4, F5, F6, F7, F8 and F9. The marks are labeled by F10, F11, F12, F13, F14, F15, F16, F17, F2, F3, F4, F5, F6, F7, F8 and F9.



F10, F11, F12, F13, F14, F15, F16, F17, F2, F3, F4, F5, F6, F7, F8 and F9 for each F1. Color shows details about F10, F11, F12, F13, F14, F15, F16, F17, F2, F3, F4, F5, F6, F7, F8 and F9. The marks are labeled by F10, F11, F12, F13, F14, F15, F16, F17, F2, F3, F4, F5, F6, F7, F8 and F9.

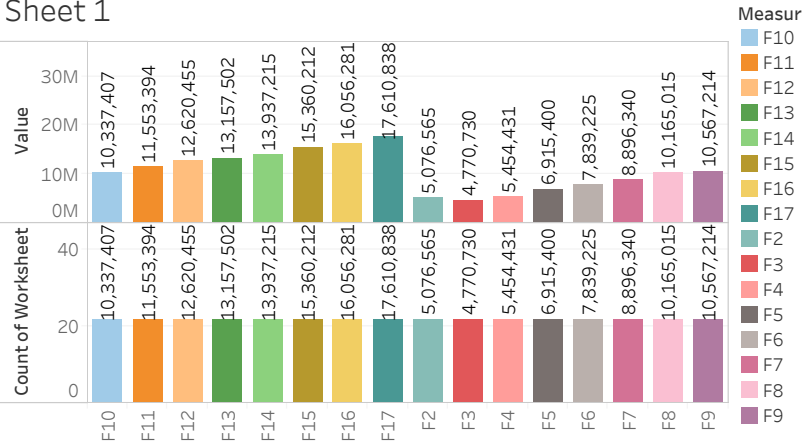
Sheet 8



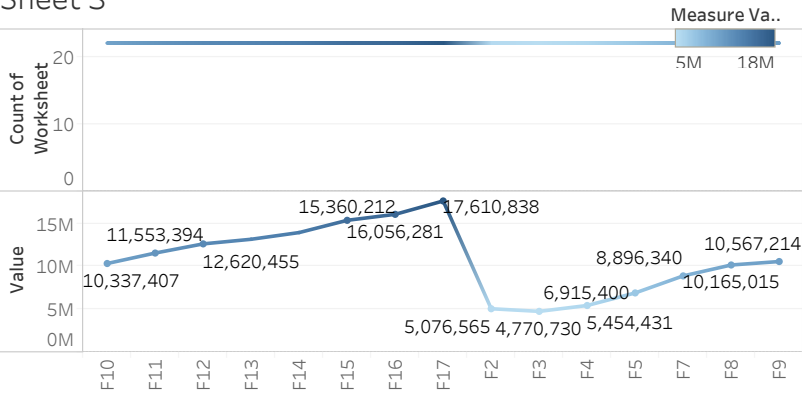
F10, F11, F12, F13, F14, F15, F16, F17, F2, F3, F4, F5, F6, F7, F8 and F9 for each F1. Color shows details about F10, F11, F12, F13, F14, F15, F16, F17, F2, F3, F4, F5, F6, F7, F8 and F9. The marks are labeled by F10, F11, F12, F13, F14, F15, F16, F17, F2, F3, F4, F5, F6, F7, F8 and F9.

TRAVEL AND TOURISM

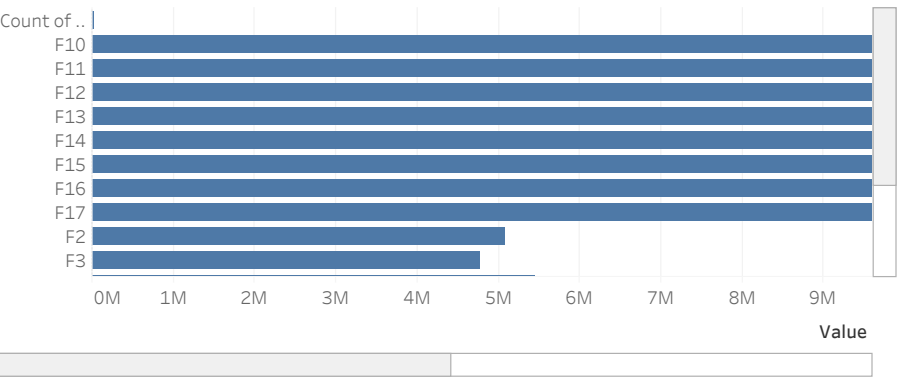
Sheet 1



Sheet 3



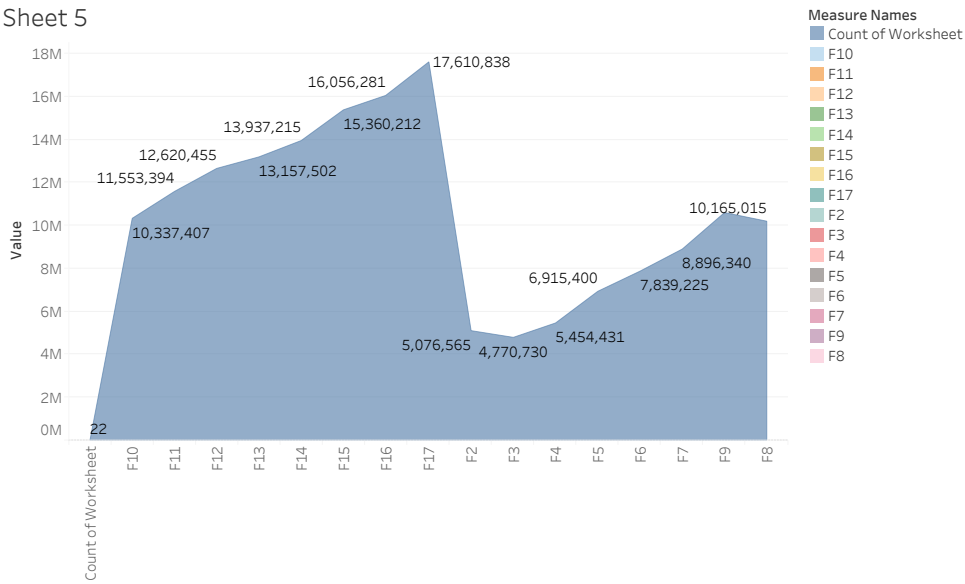
Sheet 2



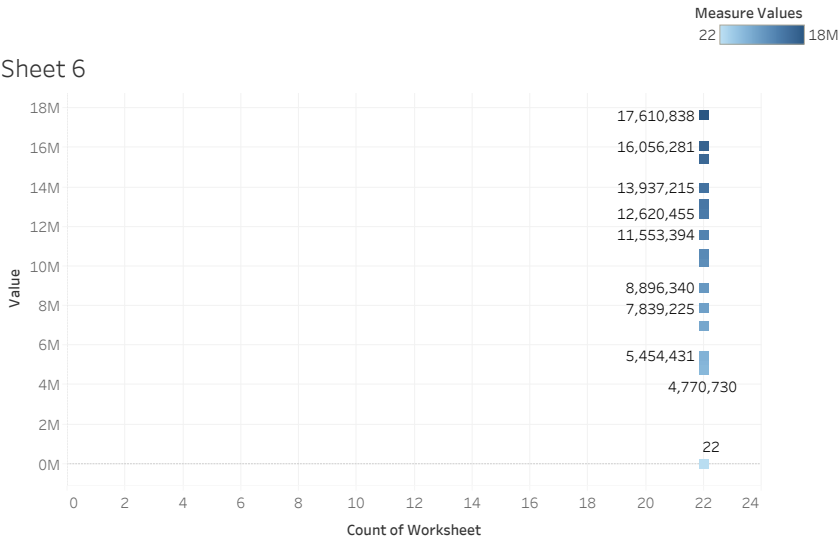
Sheet 4

Count of Worksheet	22
F10	10,337,407
F11	11,553,394
F12	12,620,455
F13	13,157,502
F14	13,937,215
F15	15,360,212
F16	16,056,281
F17	17,610,838
F2	5,076,565
F3	4,770,730
F4	5,454,431
F5	6,915,400
F7	8,896,340
F8	10,165,015
F9	10,567,214

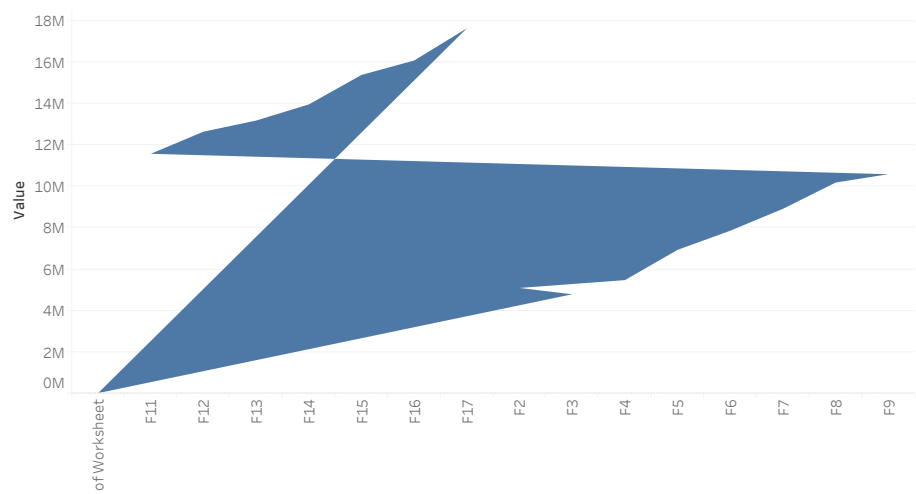
Sheet 5



Sheet 6



Sheet 7



Sheet 8

