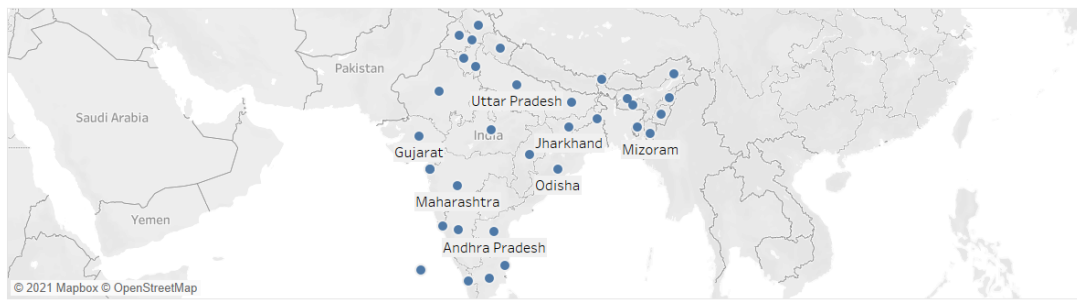
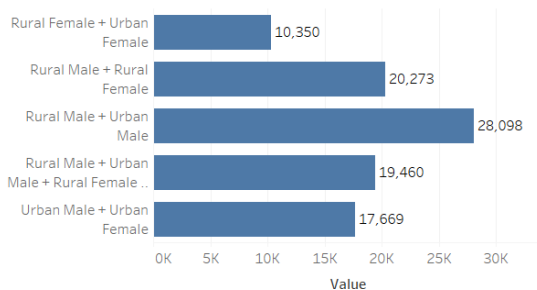


employees working together in each states

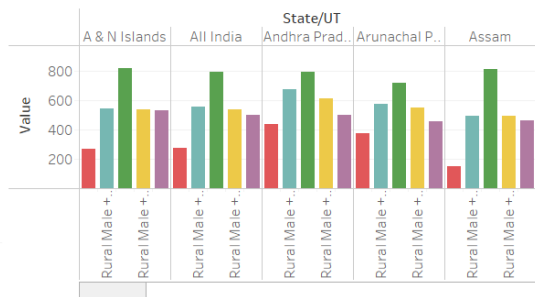


Measure Names
 Rural Female + U..
 Rural Male + Rur..
 Rural Male + Urb..
 Rural Male + Urb..
 Urban Male + Ur..

working people - category wise

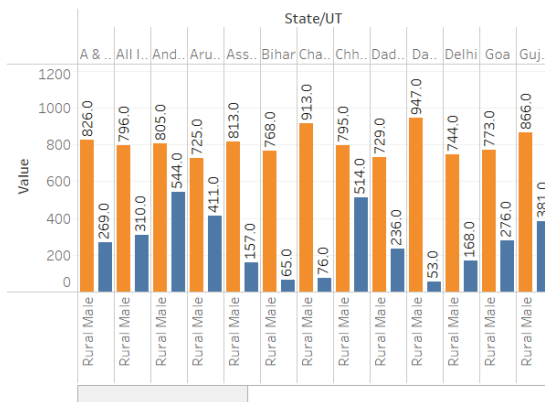


count of working people in states

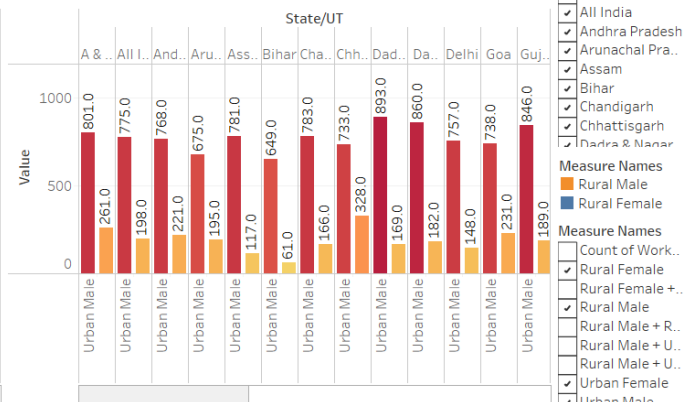


The above Dashboard explains about the employees working in every individual categories and also comparing with their gender among the states of india. The categories are rural female+urban female, rural male+rural female, rural male+urban male, rural male +urban male+rural female, urban male+urban female. The highest number of employees working together in rural male+urban male category from every state.

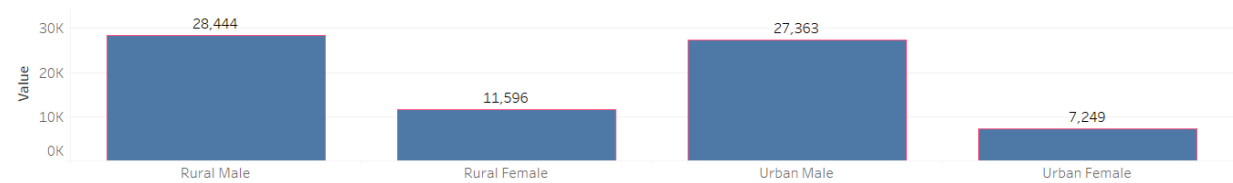
Rural male & female comparison



Urban male & female comparison



total employees



The above Dashboard explains about the comparison of the working people between male and female in every individual category and state. The categories are urban male & female, rural male & female comparing with the total employees in every state. The highest amount of working people are urban male with 27,363.

