

Assignment 3

Name: Vallabhapurapu L Sai Ruthwik

Reg.no: 20BCI7030

Campus: VIT-AP

Tableau Public Links

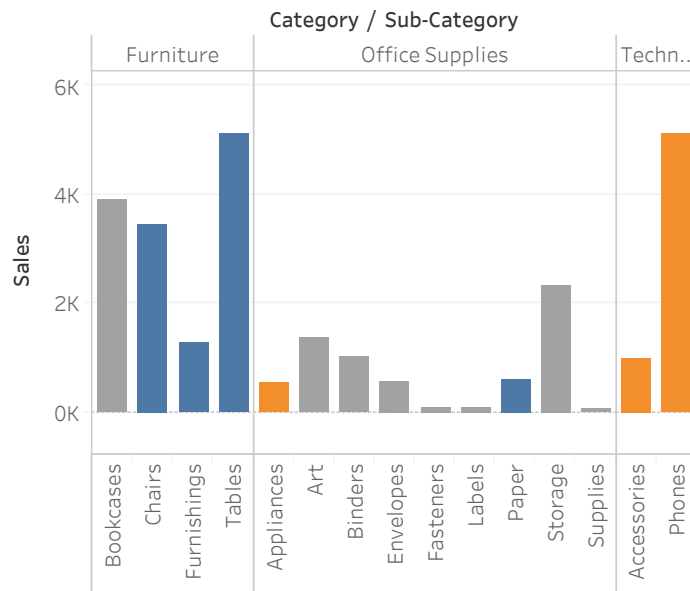
Dashboard:

https://public.tableau.com/shared/QZ2RNKN2W?:display_count=n&:origin=viz_share_link

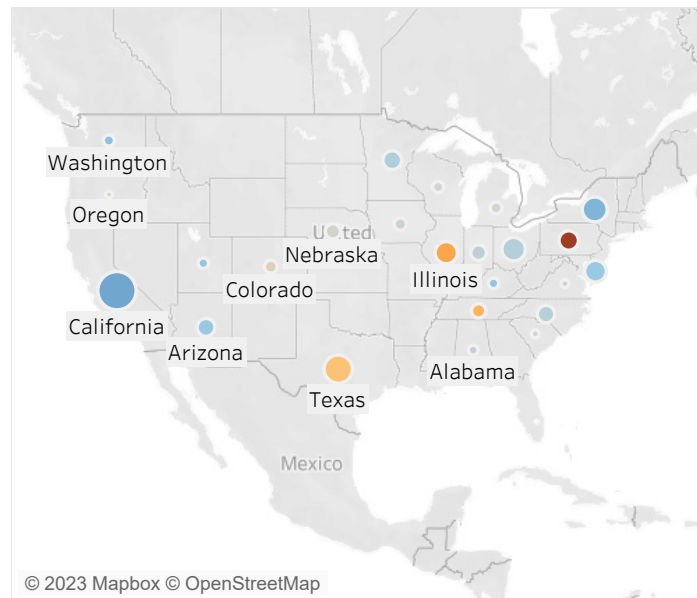
Story:

https://public.tableau.com/shared/TFCYB7P9Y?:display_count=n&:origin=viz_share_link

Group



Profits of each state



Sub-Category (group)

- ☒ Accessories, Appliance..
- ☒ Chairs, Furnishings, P..
- ☒ Other

Sub-Category (group)

- ☒ Accessories, Appliance..
- ☒ Chairs, Furnishings, P..
- ☒ Other

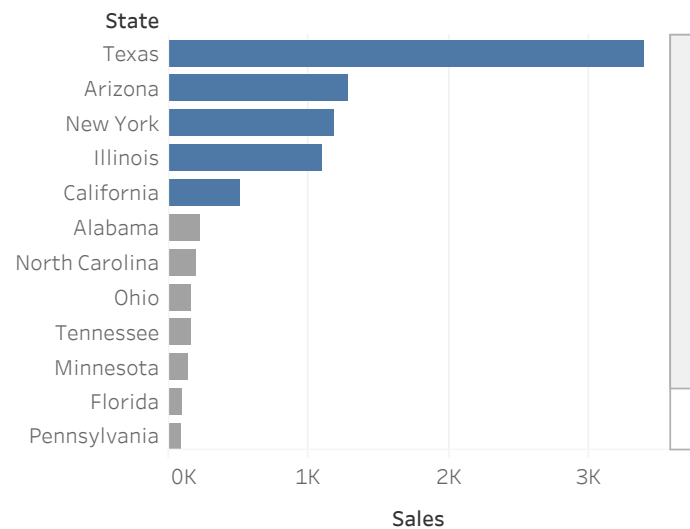
Sub-Category

- ☒ Tables
- ☒ Phones
- ☒ Bookcases
- ☒ Chairs
- ☒ Storage
- ☒ Art

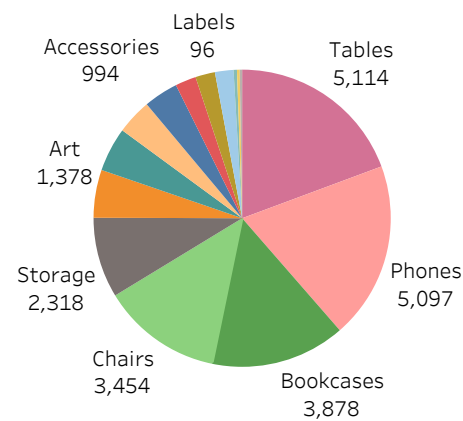
Sales

26,457

Context filter with created top 3 states set



Contribution of Subcategories for Sales



Segment

- ☐ Consumer
- ☒ Corporate
- ☒ Home Office

In / Out of State Set

- ☒ In
- ☒ Out

Quantity

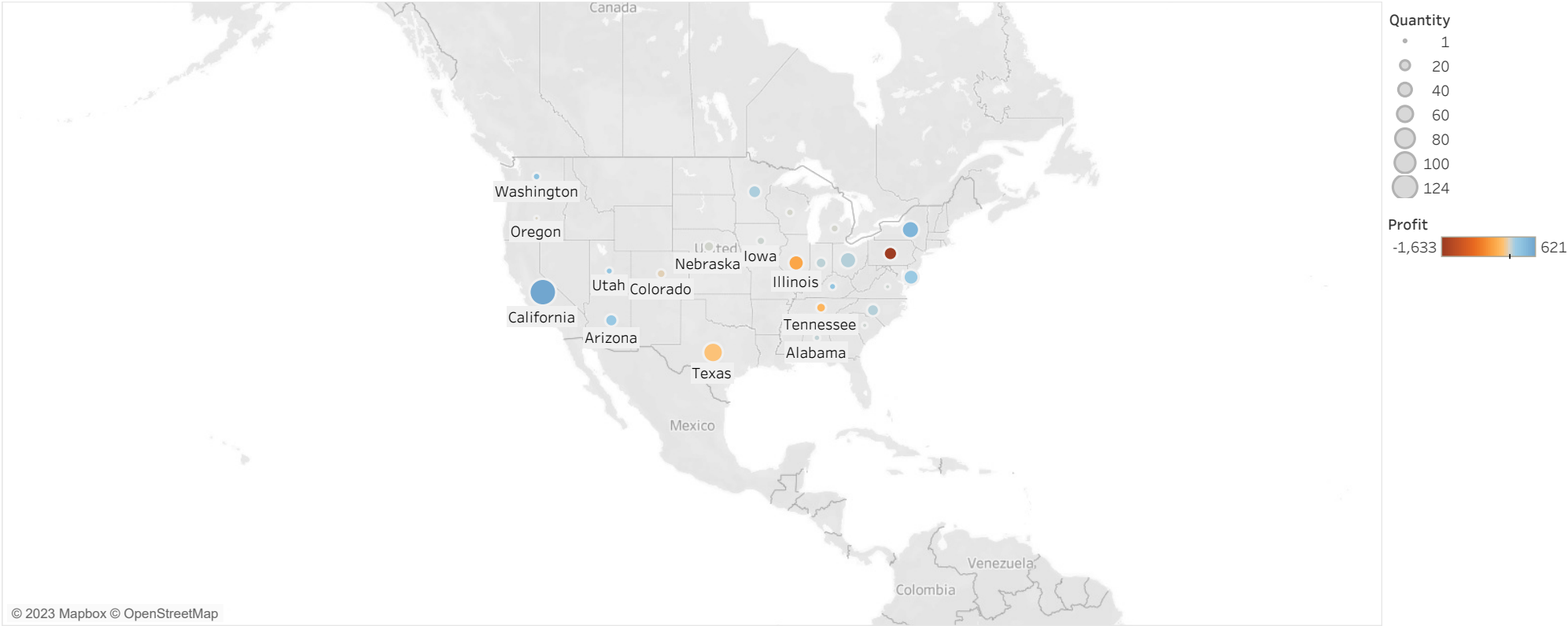
- ☒ 1
- ☒ 20
- ☒ 40
- ☒ 60
- ☒ 80
- ☒ 100

Profit

-1,633 621

Sales story

Profits of each state	California and New York are most profitabl states	Furniture category products are having most sales	Categories and its contribution in sales	Overview of the analysis
-----------------------	---	---	--	--------------------------



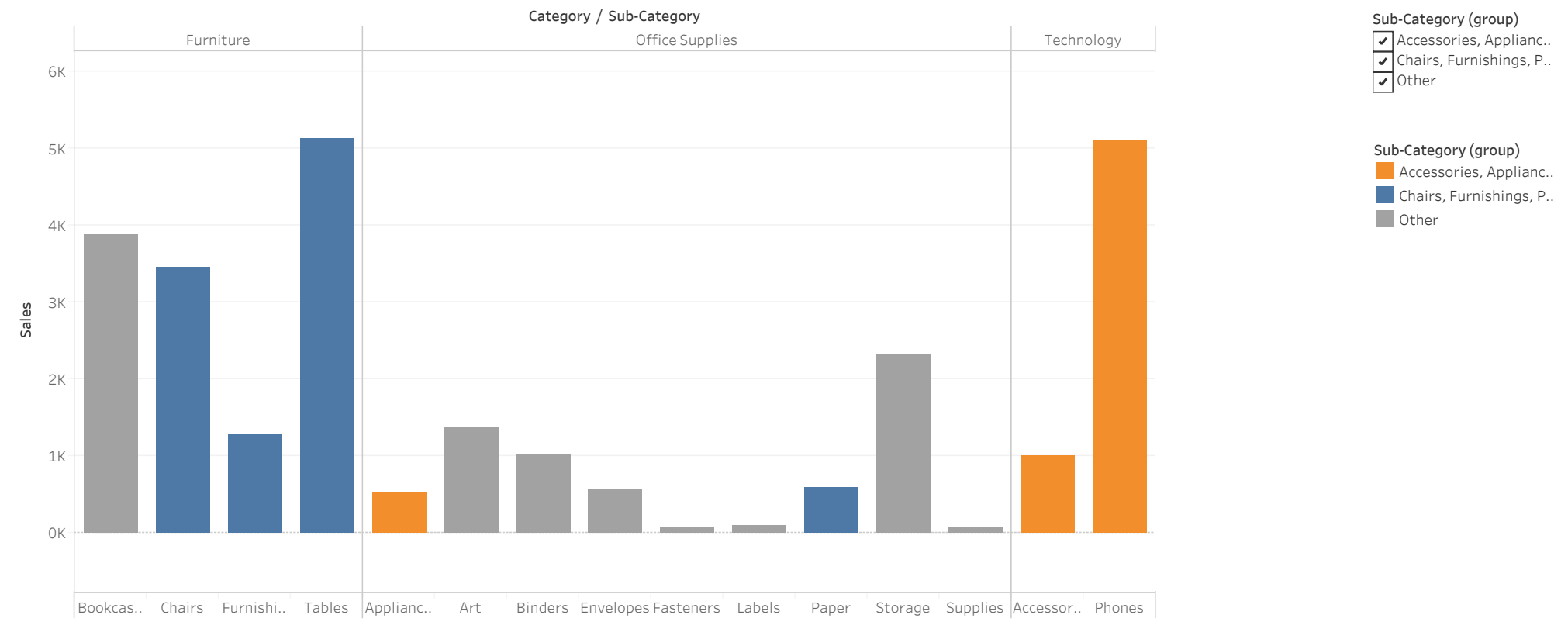
Sales story

Profits of each state	California and New York are most profitabl states	Furniture category products are having most sales	Categories and its contribution in sales	Overview of the analysis
-----------------------	---	---	--	--------------------------



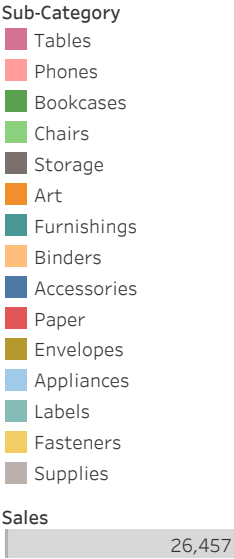
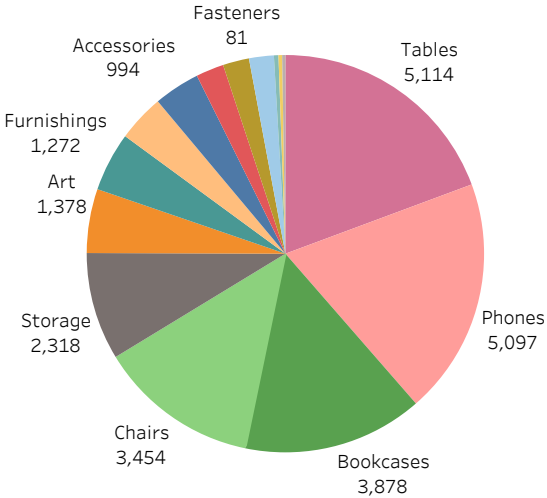
Sales story

Profits of each state	California and New York are most profitabl states	Furniture category products are having most sales	Categories and its contribution in sales	Overview of the analysis
-----------------------	---	---	--	--------------------------



Sales story

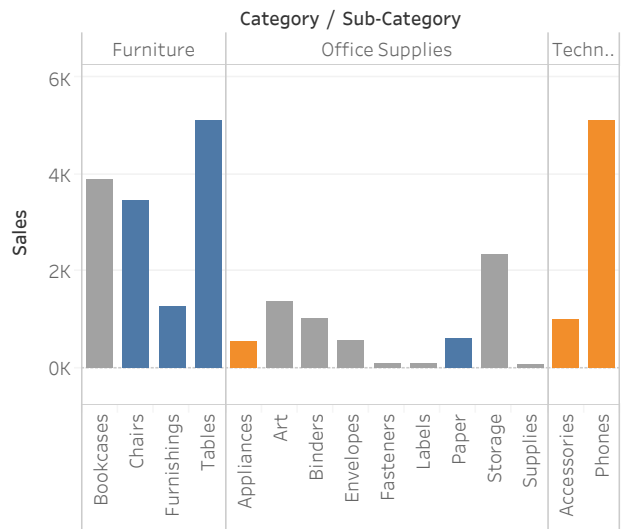
Profits of each state	California and New York are most profitabl states	Furniture category products are having most sales	Categories and its contribution in sales	Overview of the analysis
-----------------------	---	---	--	--------------------------



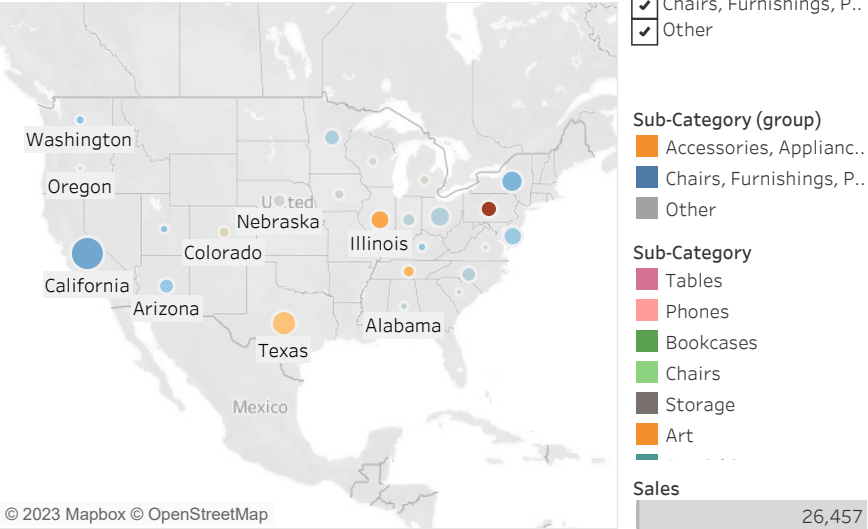
Sales story

Profits of each state	California and New York are most profitabl states	Furniture category products are having most sales	Categories and its contribution in sales	Overview of the analysis
-----------------------	---	---	--	--------------------------

Group



Profits of each state



Context filter with created top 3 states set



Contribution of Subcategories for Sales

