

# SUPERSTORE SALES DASHBOARD

QUANTITY

22K

PROFIT

175.26K

SALES

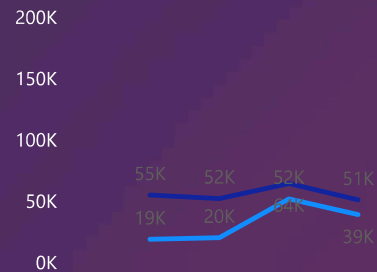
1.57M

AVERAGE  
DELIVERY

23K

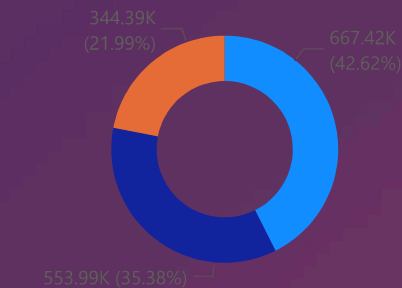
## Sum of Sales by Quarter, Month and Year

Year — 2019 — 2020



## Sum of Sales by Payment Mode

Payment Mode — COD — Online — Cards



## Region

Central

East

South

West

## Sales by Category

Office Supplies

0.64M

Technology

0.47M

Furniture

0.45M

## Sales by ship mode

Standard

0.33M

Second

0.11M

First Class

Same Day

## Sales by sub category

Phones

0.20M

Chairs

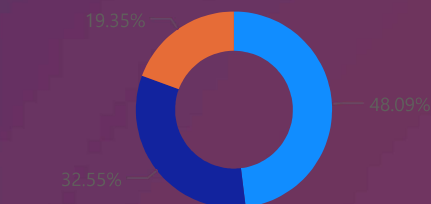
0.18M

Binders

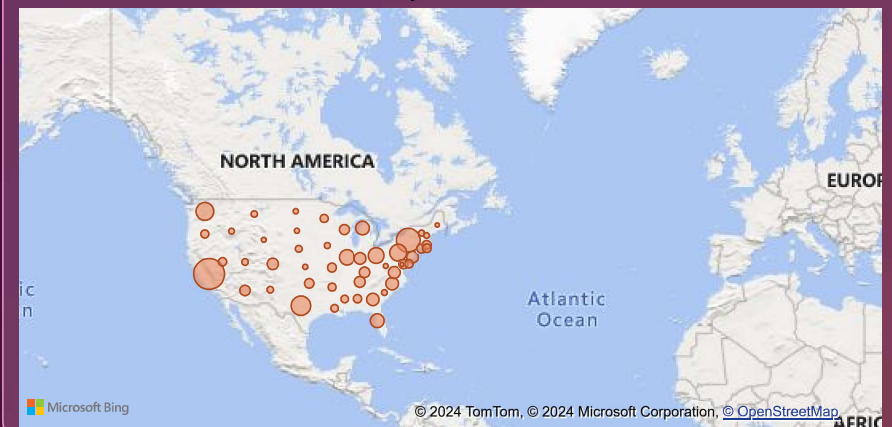
0.17M

## Sum of Sales by Segment

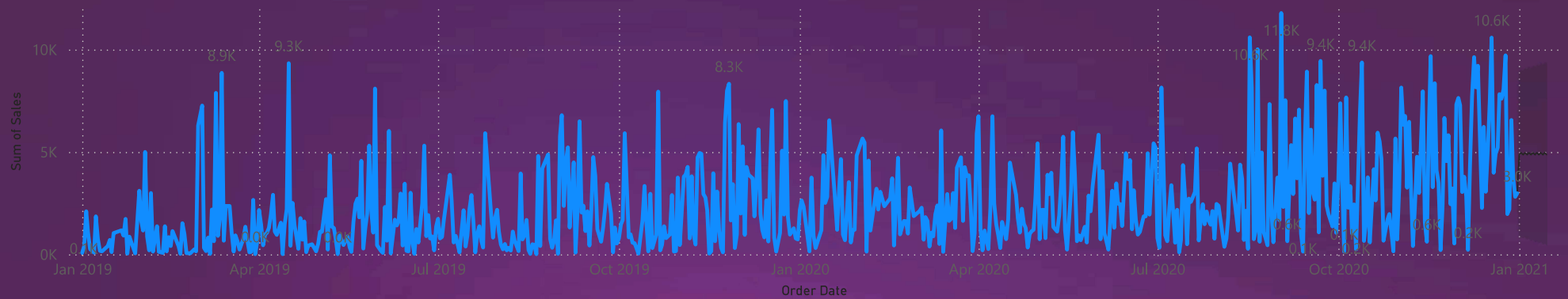
Segment — Consumer — Corporate



## Sum of Sales and Sum of Profit by State



Sum of Sales by Order Date



Sum of Sales by Order Date

