



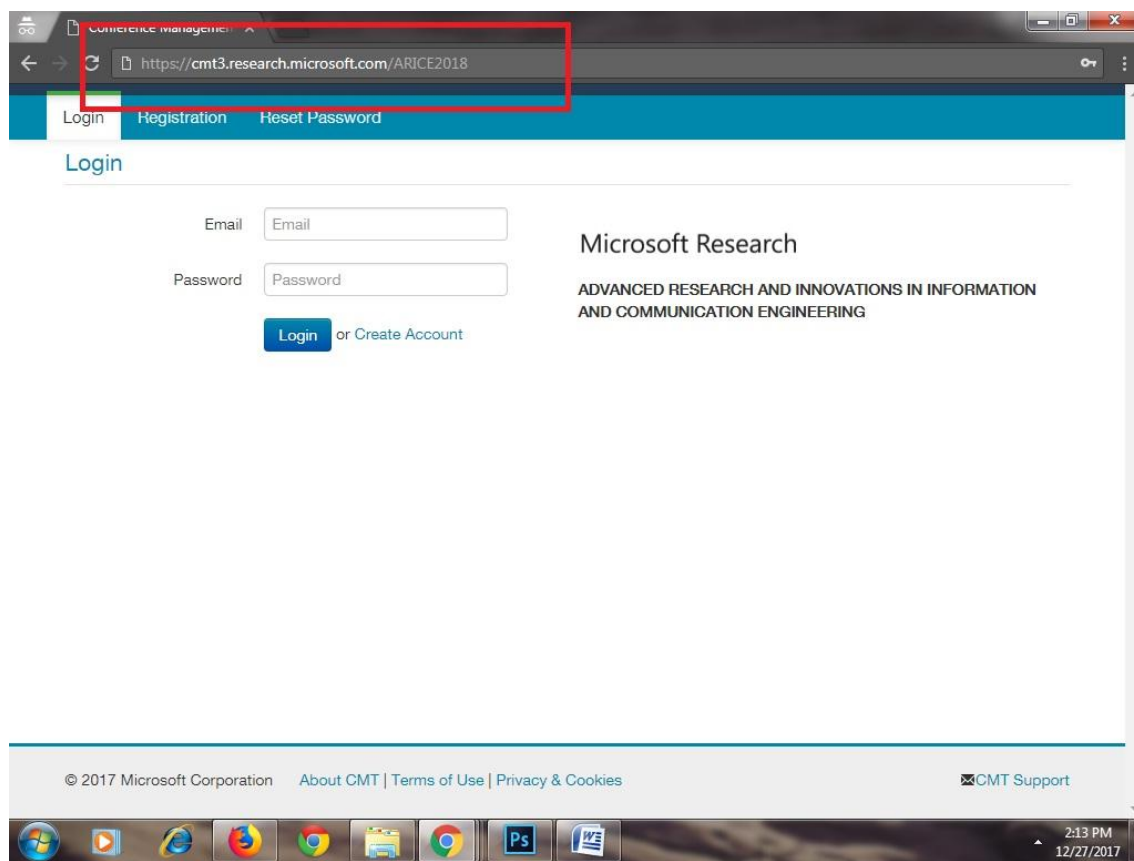
# ARICE | HOW TO UPLOAD PAPER

[arice@sairamit.edu.in](mailto:arice@sairamit.edu.in)

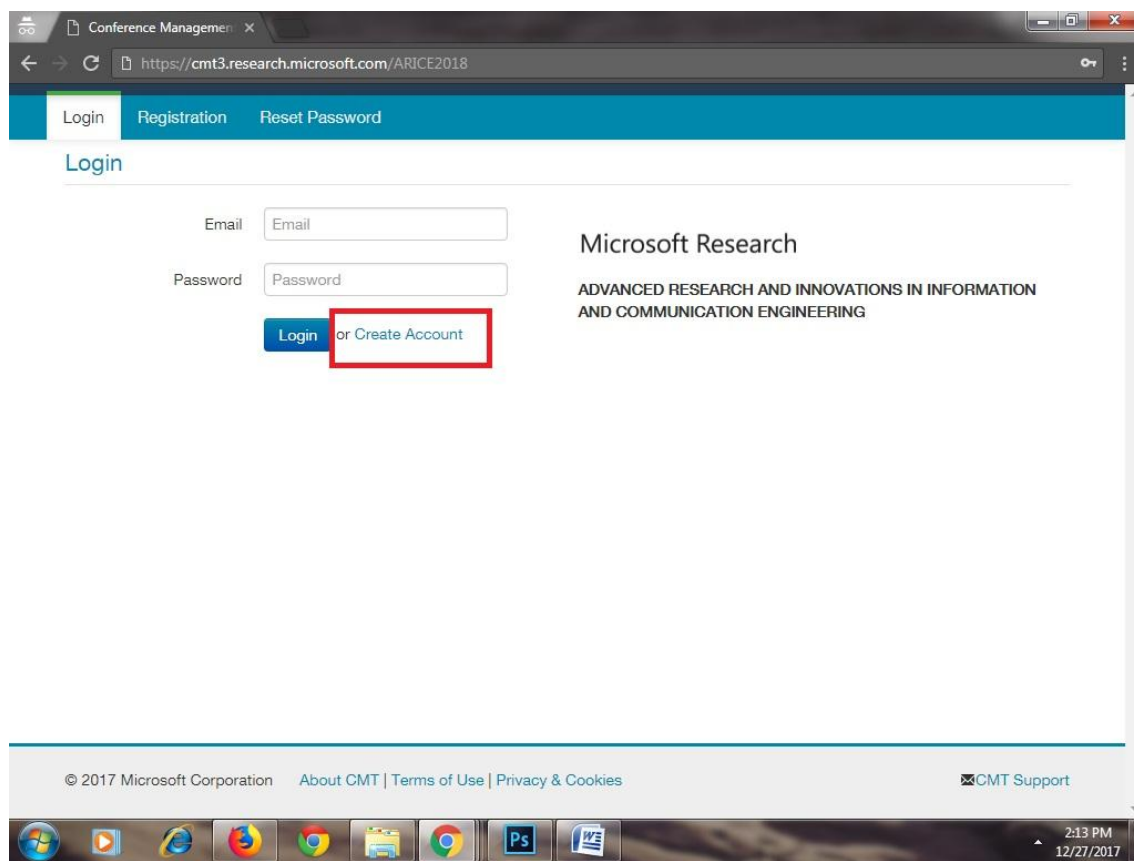


# Guide

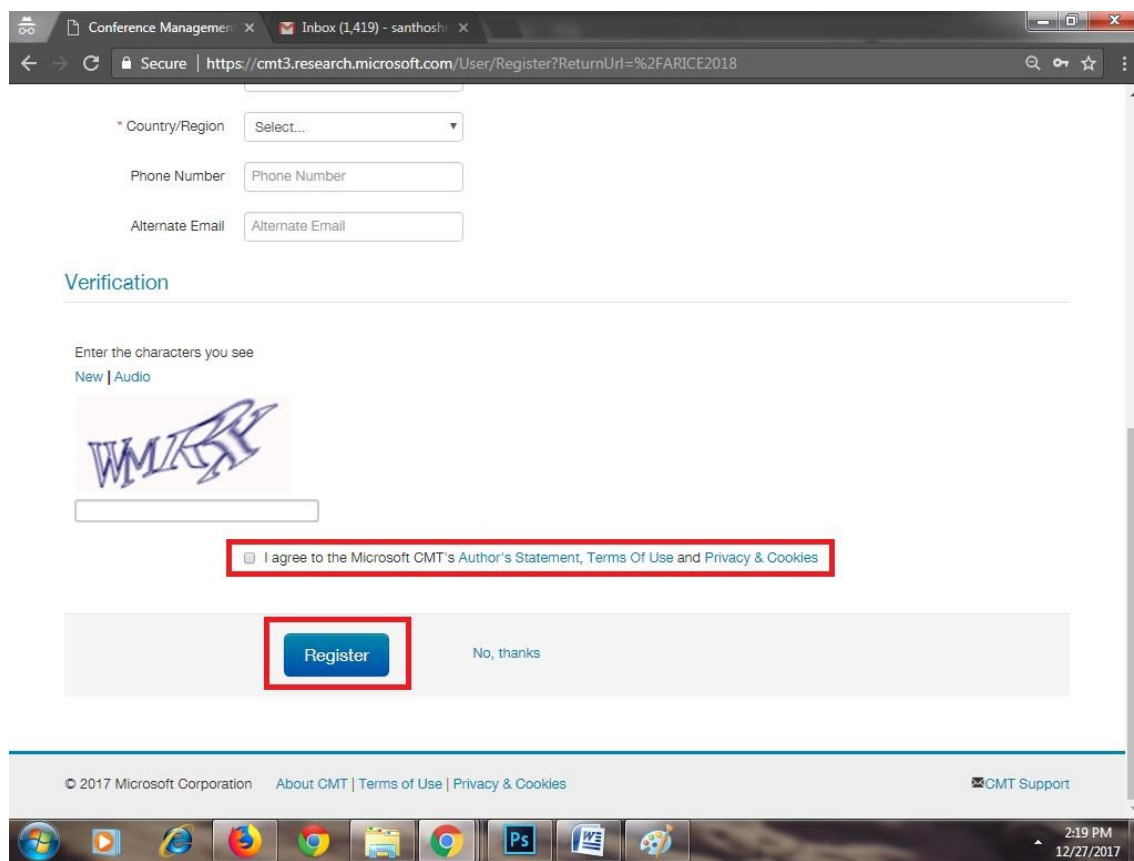
- Kindly follow all the steps mentioned below if you are new to CMT Microsoft Research
- If you are CMT Microsoft Research User , kindly follow from step 4.
- Once submitted kindly make DD on the Name of Electronics and Communication Association
- Any queries kindly contact to ARICE : [arice@sairamit.edu.in](mailto:arice@sairamit.edu.in)



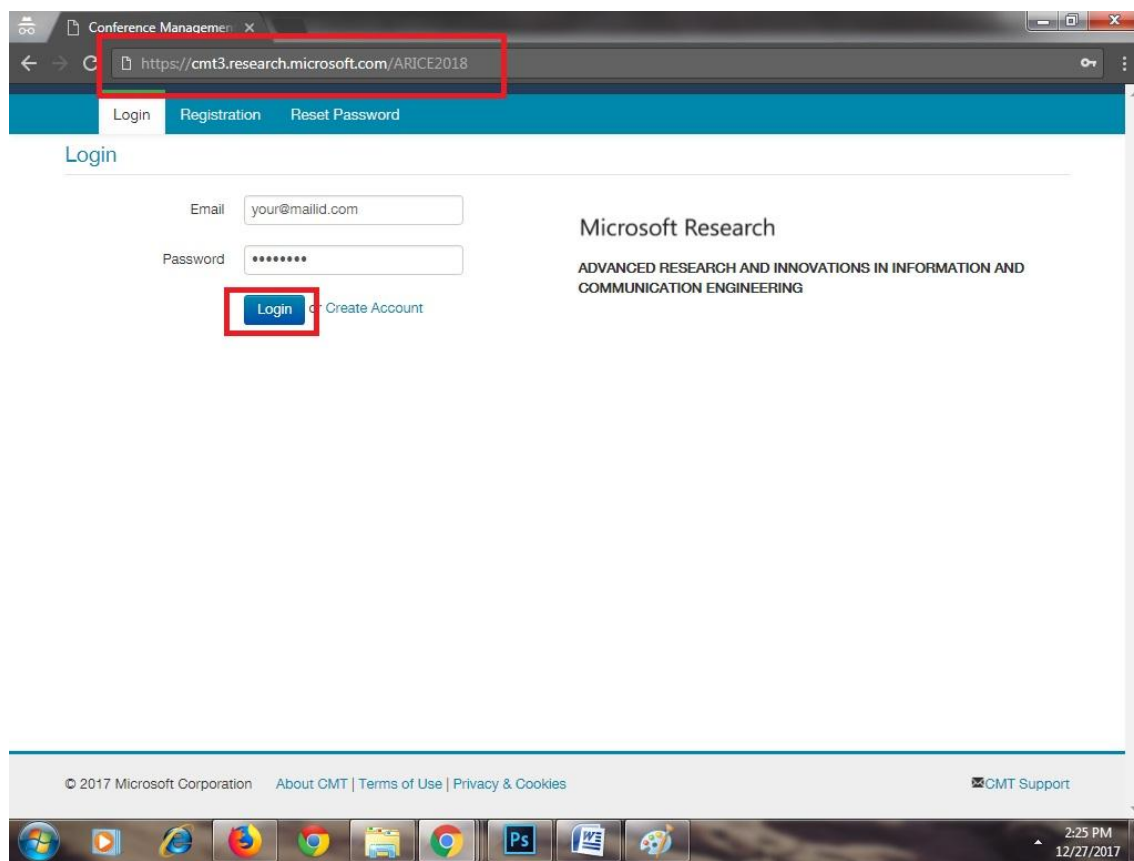
STEP 1 : Click on <https://cmt3.research.microsoft.com/ARICE2018>



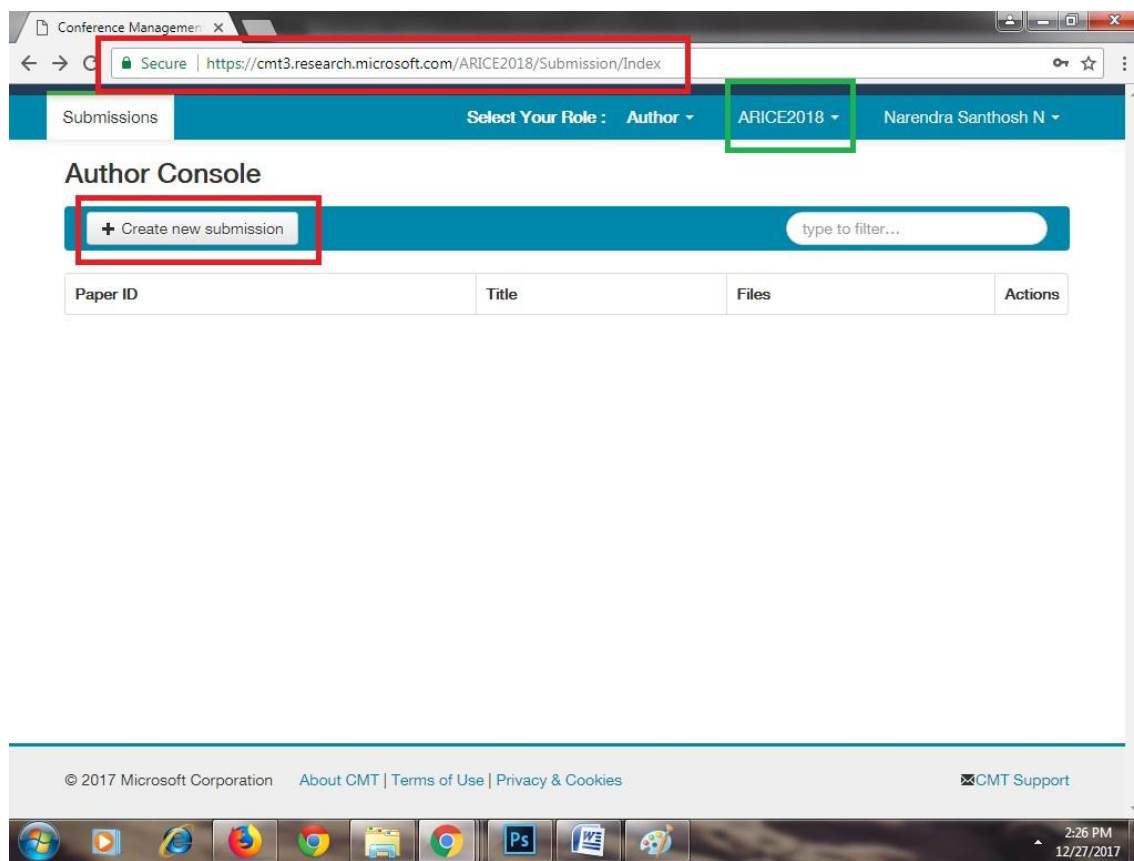
STEP 2 : Create Account



STEP 3 : Kindly fill in your respective details and further Accept the terms and register accordingly



STEP 4 : Again Click on the <https://cmt3.research.microsoft.com/ARICE2018>, now login instead of Create Account



STEP 5 : You will be welcomed with ARICE 2018 Paper Upload Dashboard . Check for ARICE 2018 on top right corner and further click on new submission .

Conference Management X

Secure | <https://cmt3.research.microsoft.com/ARICE2018/Track/1/Submission/Create>

Submissions Select Your Role : Author ARICE2018 Narendra Santhosh N

## Create New Submission

Track: ARICE2018

TITLE AND ABSTRACT

\* Title

\* Abstract   
1000 characters left

AUTHORS  
You may optionally add your collaborators.

Primary Contact	Email	First Name	Last Name	Organization	Country
<input checked="" type="radio"/>	santhoshnarendra@gmail.com	Narendra Santhosh	N	Sri Sairam Institute Of Technology	India <input type="button" value="x"/> <input type="button" value="↑"/> <input type="button" value="↓"/>

2:27 PM  
12/27/2017

STEP 6 : Create a new Submission , Check the track and further enter your Title , Abstract and check for other details



Conference Management X

Secure | <https://cmt3.research.microsoft.com/ARICE2018/Track/1/Submission/Create>

### AUTHORS

You may optionally add your collaborators.

Primary Contact	Email	First Name	Last Name	Organization	Country
<input checked="" type="radio"/>	<input type="text"/>	Narendra Santhosh	N	Sri Sairam Institute Of Technology	India <input type="button" value="x"/> <input type="button" value="↑"/> <input type="button" value="↓"/>

Enter email to add new author.

### FILES

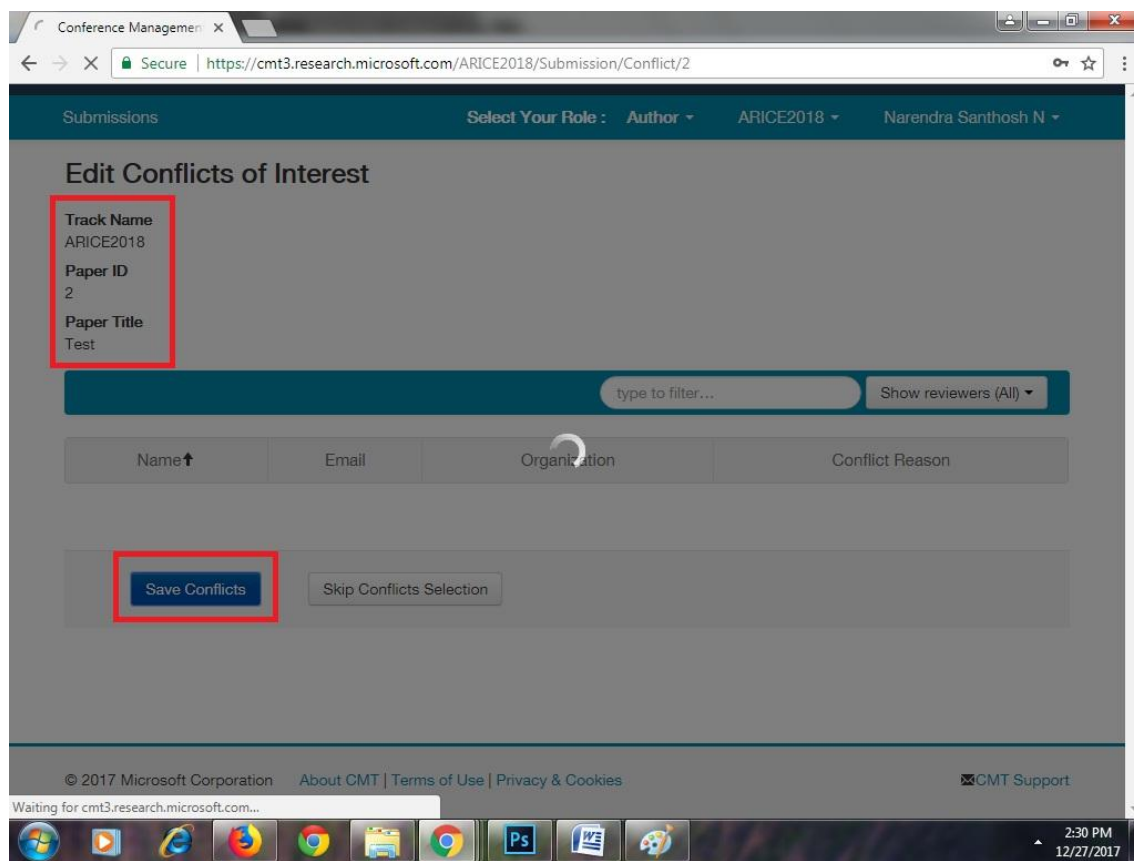
You can upload from 1 to 3 files. Maximum file size is 10 Mb. We accept doc, docx, pdf formats.

Drop files here  
-or-

© 2017 Microsoft Corporation [About CMT](#) | [Terms of Use](#) | [Privacy & Cookies](#) [CMT Support](#)

2:28 PM  
12/27/2017

STEP 7 : Kindly add another author by mentioning their email ID , make sure your fellow author have registered with CMT ARICE 2018 . Upload your paper and submit .



STEP 8 : Check the following highlighted details . Note down your paper ID for future reference . Then click on save conflicts .

Conference Management X

Secure | <https://cmt3.research.microsoft.com/ARICE2018/Submission/Summary/2>

Submissions Select Your Role : Author ARICE2018 Narendra Santhosh N

### Submission summary

**Conference Name**  
ADVANCED RESEARCH AND INNOVATIONS IN INFORMATION AND COMMUNICATION  
ENGINEERING

**Paper ID**  
2

**Paper Title**  
Test

**Abstract**  
Demo

**Created on**  
12/27/2017, 1:37:35 PM

**Last Modified**  
12/27/2017, 1:37:35 PM

**Authors**  
Narendra Santhosh N (Sri Sairam Institute Of Technology) <santhoshnarendra@gmail.com>

**Submission Files**  
[ABSTRACT 19.docx](#) (12 Kb, 12/27/2017, 1:37:15 PM)

[Edit Submission](#) [Back to Author Console](#)

2:31 PM  
12/27/2017

STEP 9 : Check your submission . You can edit it further .

Conference Management X

Secure | <https://cmt3.research.microsoft.com/ARICE2018/Submission/Index>

Submissions Select Your Role : Author ARICE2018 Narendra Santhosh N

## Author Console

+ Create new submission type to filter...

Paper ID	Title	Files	Actions
2	Test <a href="#">Show Abstract</a>	Submission files: <a href="#">ABSTRACT 19.docx</a>	Submission: <a href="#">Edit Submission</a> <a href="#">Edit Conflicts</a> <a href="#">Delete Submission</a> Supplementary Material: <a href="#">Upload Supplementary Material</a>

© 2017 Microsoft Corporation About CMT | Terms of Use | Privacy & Cookies CMT Support

2:32 PM 12/27/2017

STEP 10 : Done ! You have successfully done your paper submission



Thank you