

Assignment 2 - Feedback to Students

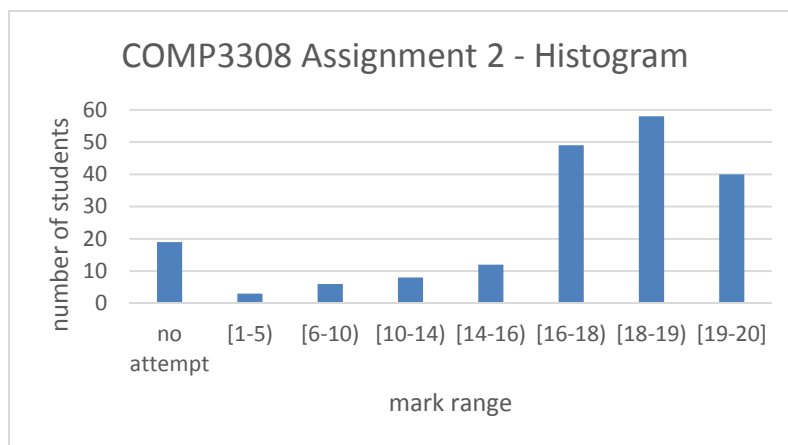
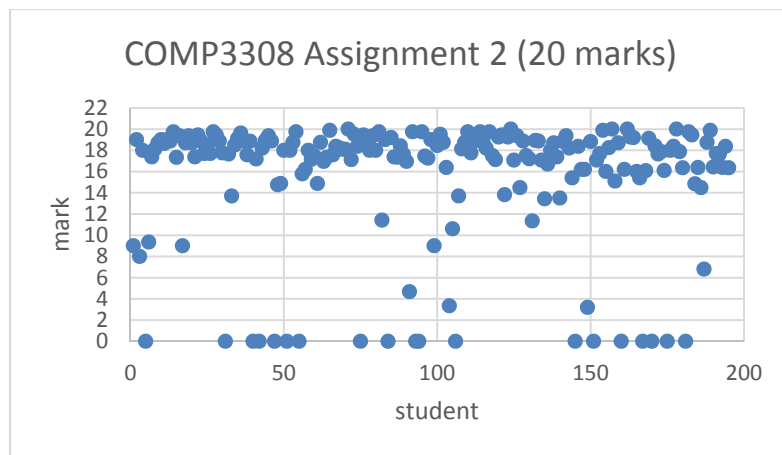
1. COMP3308

Summary statistics

Average mark: 15.61; standard deviation: 5.88

These statistics include no attempts; no attempt = 0 marks

Distribution of marks



Difficulty

After completing the assignment you were asked to rate its difficulty on a 5-point scale from 1 (easy) to 5 (hard). This is how you rated it:

- 1 (easy): 12 students
- 2: 12 students
- 3: 34 students
- 4: 13 students
- 5: (hard): 18 students

Number of ratings: 89; rating mean value: 3.13; standard deviation: 1.3

2. COMP3608

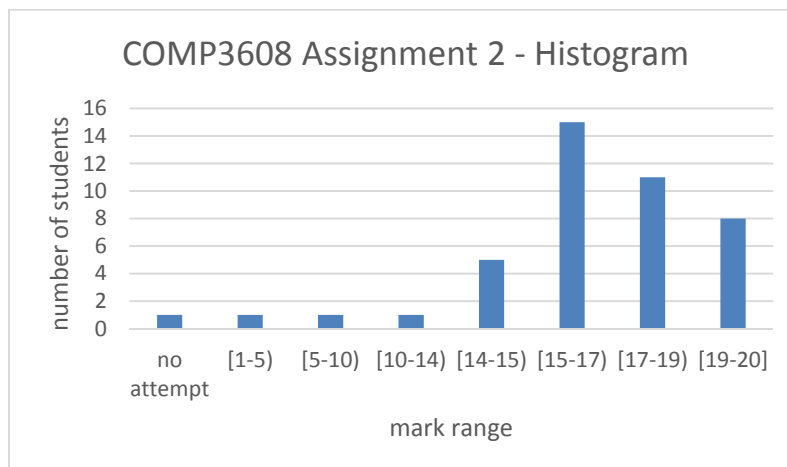
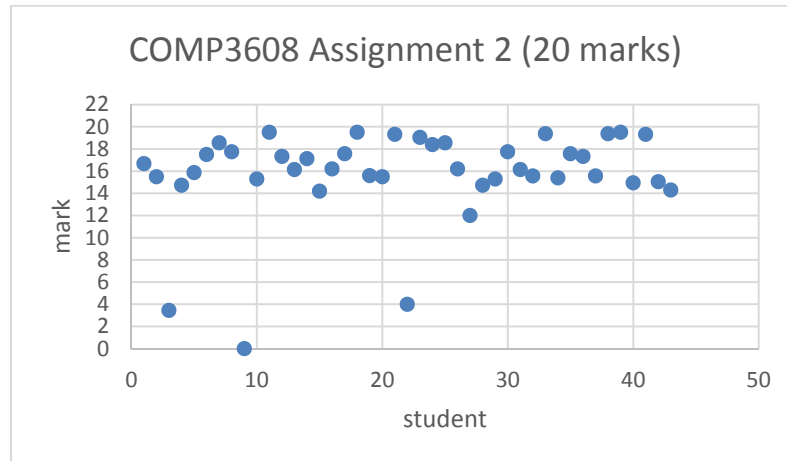
Summary statistics

Average mark: 15.79; standard deviation: 4.12

These statistics include no attempts; no attempt = 0 marks

Distribution of marks

The graphs below shows the distribution of marks:



Difficulty

After completing the assignment you were asked to rate its difficulty on a 5-point scale from 1 (easy) to 5 (hard). This is how you rated it:

1 (easy): 1 students

2: 1 students

3: 6 students

4: 3 students

5 (hard): 3 students

Number of ratings: 14; rating mean value: 3.43; standard deviation: 1.16

3. Check your marks

The marks for Assignment 2 are posted on eLearning. Your mark in eLearning should be the same as your mark in PASTA, and if you worked in a pair with another students, both of you should have the same mark. If there is a difference, please email Irena (irena.koprinska@sydney.edu.au).