


Navigation

Home

Action

Detail



HR Dashboard

Full Insight


Total Employees

1470



Female

588
40%



Male

882
60%

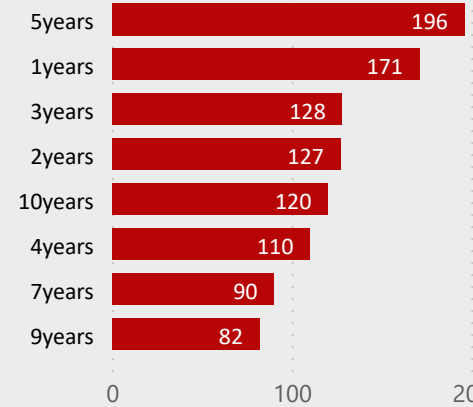
Not due for promotion

1,398
95%

Due for promotion

72
5%

Total Employees by service Year



On Service

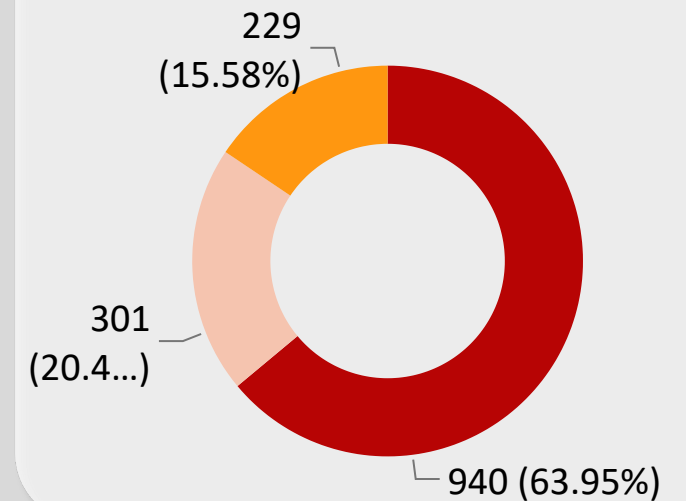
1,353
92%

Retrench

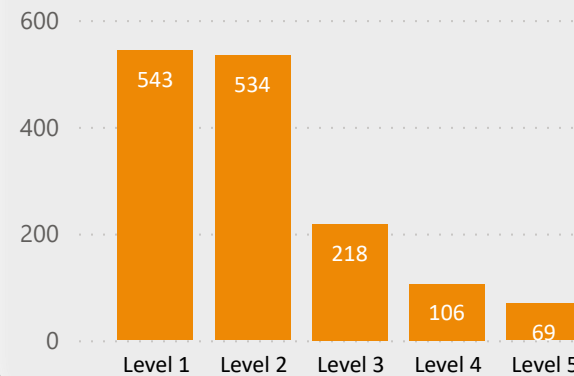
226
15%

Total Employees by Distance level

● very close ● close ● very far



Total Employees by Job Levels




Navigation

Home

Action

Detail



HR Dashboard
Full Insight


Total Employees

1470



Female

588
40%



Male

882
60%

| Employee name | due for promotion |
|----------------------|-------------------|
| Adelaide L Harrop | 1 |
| Aiko Blossom | 1 |
| Alexis Q Grose | 1 |
| Aliza X Sammons | 1 |
| America V Lobel | 1 |
| Amiee Z Chaffins | 1 |
| Andrew Detweiler | 1 |
| Brendon E Mone | 1 |
| Buck H Rancourt | 1 |
| Candelaria Zajicek | 1 |
| Carlotta T Ryles | 1 |
| Carmelia E Bergeron | 1 |
| Carolyn T Loya | 1 |
| Carolynn V Moynihan | 1 |
| Cecily D Houser | 1 |
| Celine Baskin | 1 |
| Christie Rodger | 1 |
| Clemente S Wiechmann | 1 |
| Deanna P Scoggin | 1 |
| Detra D Rymer | 1 |
| Total | 72 |

| Employee name | Due for retrenchment |
|-----------------------|----------------------|
| Adalberto W Creek | 1 |
| Adelaide L Harrop | 1 |
| Alexis Q Grose | 1 |
| Allyn O Farrior | 1 |
| America V Lobel | 1 |
| Amiee Z Chaffins | 1 |
| Andrew Detweiler | 1 |
| Asa E Kunze | 1 |
| August C Navarette | 1 |
| Bell N Molinaro | 1 |
| Bennie E Manfredi | 1 |
| Benny S Brinker | 1 |
| Bernie M Kish | 1 |
| Brendon E Mone | 1 |
| Bridget D Spadaro | 1 |
| Buck H Rancourt | 1 |
| Cameron A Chamberland | 1 |
| Candelaria Q Zajicek | 1 |
| Candelaria Zajicek | 1 |
| Carlotta T Ryles | 1 |
| Total | 117 |


These are the set of employees that would either need to be promoted or retired.

Navigation

Home

Action

Detail



HR Dashboard

Full Insight


Total Employees

1470



Female

588
40%

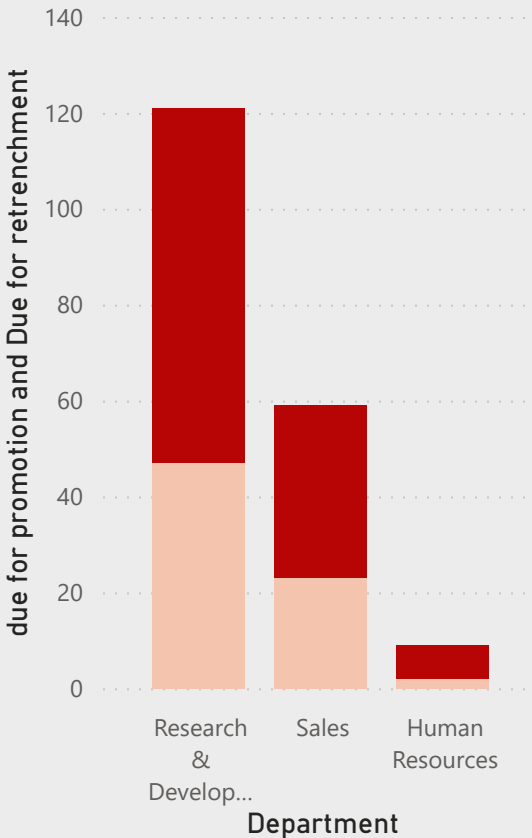


Male

882
60%

Due for promotion and Retrench by Department

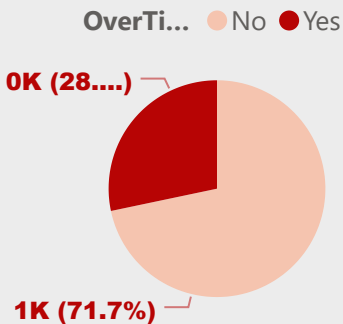
due for promotion Due for retrenchme...



Total employees by Job satisfaction



Total employees by over time



| JobRole | Total employees | due for promotion | Due for retrenchment |
|---------------------------|-----------------|-------------------|----------------------|
| Healthcare Representative | 131 | 16 | 13 |
| Human Resources | 52 | 0 | 1 |
| Laboratory Technician | 259 | 3 | 5 |
| Manager | 102 | 22 | 44 |
| Manufacturing Director | 145 | 4 | 9 |
| Research Director | 80 | 8 | 20 |
| Total | 1470 | 72 | 117 |