

SALES DASHBOARD

Total Profit

62.88K

Total Sales

479.44K

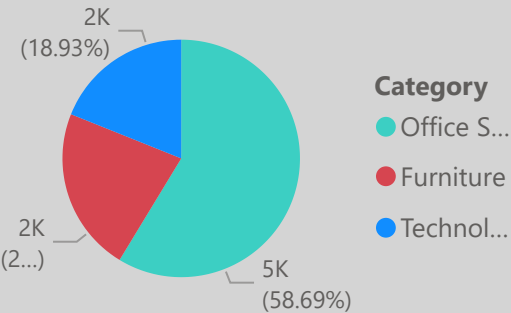
Total discount

330.99

Total Quantity

8109

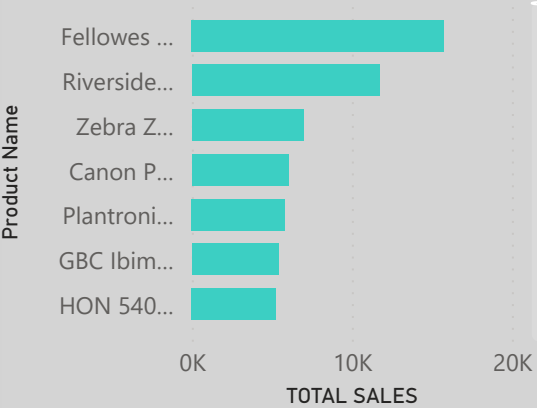
Sum of Quantity by Category



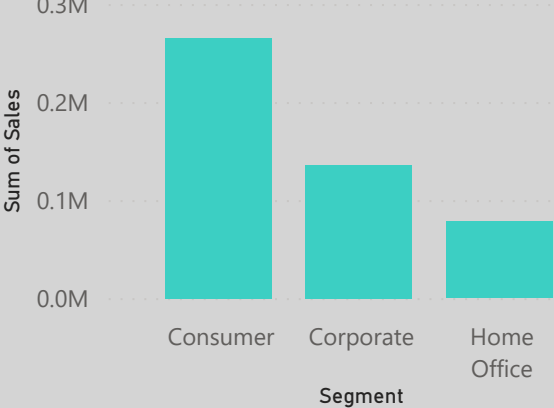
Sum of Quantity by Region



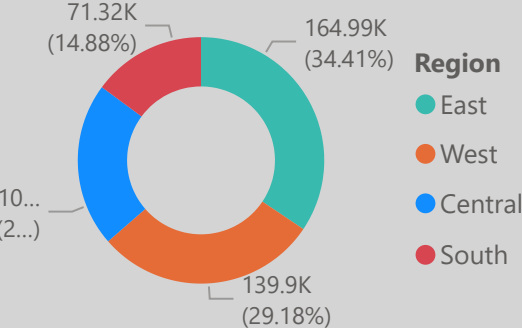
Total sales by Product Name



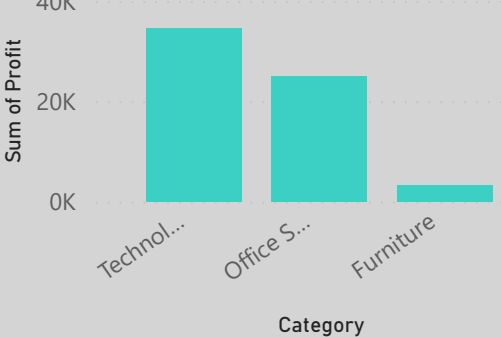
Sum of Sales by Segment



Sum of Sales by Region



Sum of Profit by Category



State	Average of Sales	Sum of Sales	Count of Sales
Alabama	294.26	4,413.89	15
Arizona	158.80	10,163.20	64
Arkansas	110.90	443.61	4
California	217.93	88,259.99	405
Colorado	115.98	4,639.27	40
Connecticut	116.79	1,284.64	11
Delaware	187.59	6,190.34	33
Total	224.98	479,442.50	2131