

SALES REPORT

Total Products
35

Total_stores
50

Gross Profit
4.01M

Profit Margin
27.79%

6.96M
Sales (2023)

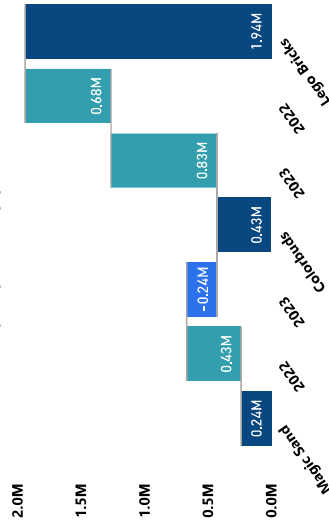
7.48M
Sales (2022)

-0.07
YoY Growth

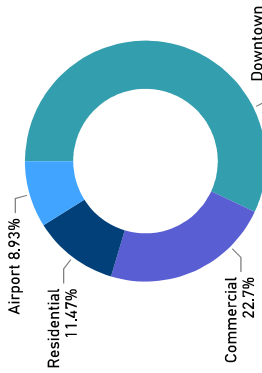
6.48M
YoY Sales

14.44M
Total Revenue

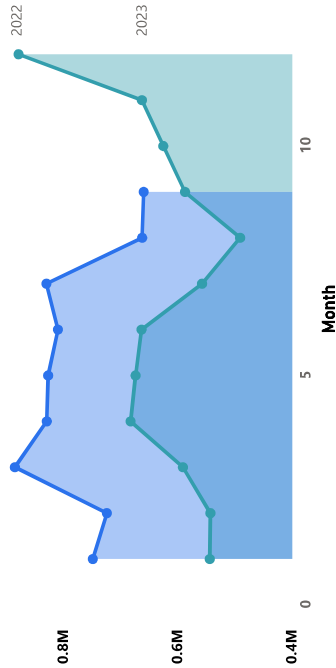
Yearly top selling product




Share of total sales per store location



Total sales per year (2022 & 2023)



Total units sold and the corresponding profit for each product



Sum of stores_opened by Store_Location and year

