

FILTERS

CITY

All

PRODUCT

All

MONTHN

January

February

March

April

May

DAY

Sunday

Monday

Tuesday

Wednesday

Thursday

Friday

Saturday



SALES DASHBOARD



Sum of Sales

34,492.04K



profitmargin

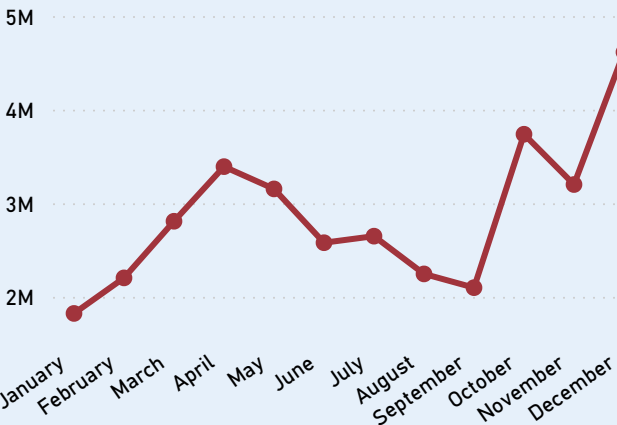
58.83%



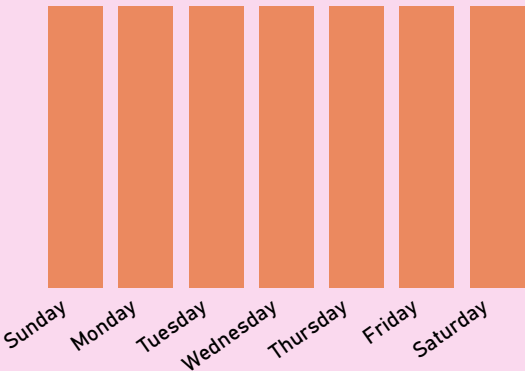
Sum of Quantity Ordered

209.08K

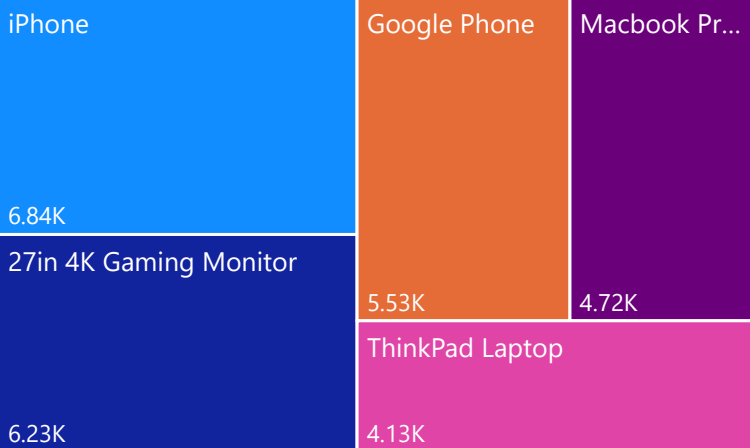
Sales by Month




Weekly Sales Distribution by Weekday



Top 5 Products by Sales Count



Top 5 Best Selling Products



Top 5 Cities by Sales

