

Credit Card Transaction Report

Revenue
56.52M

Interest
7.98M

Total Amount
46M

Total Count
667K

F

M

Low

Med

High

Gold

Silver

Blue

Platinum

Q4

Q3

Q2

Q1

Week_Start_Date

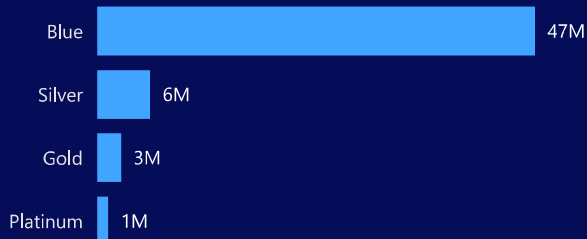
All

QTR Revenue and total Trans Count

● Sum of Revenue ● Sum of Total_Trans_Vol

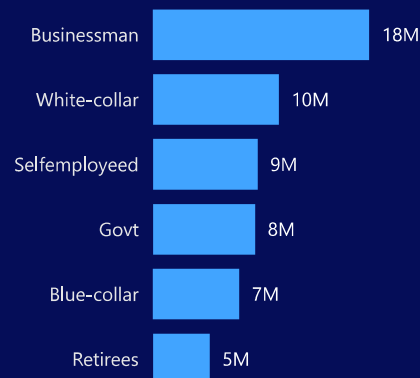


Revenue by Card Type

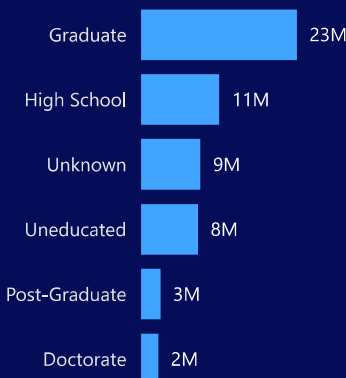


Card_Category	Sum of Revenue	Sum of Total_Trans_Amt	Sum of Interest_Earned
Blue	4,71,88,611.62	37840749	66,14,172.62
Silver	56,59,108.98	4647596	8,21,922.98
Gold	25,33,682.16	2091362	3,84,755.16
Platinum	11,35,608.05	953314	1,61,629.05
Total	5,65,17,010.81	45533021	79,82,479.81

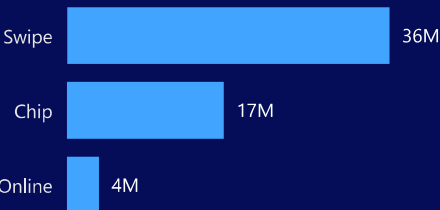
Revenue by Job Cat



Revenue by Education Type



Revenue by Transcation Mode



Revenue by Exp_Type

