

BANK LOAN REPORT | SUMMARY



SUMMARY

OVERVIEW

DETAILS

Purpose

credit card

Grade

All

State

All

Total Loan Applications

4998

MTD

0.8K

MoM

41.2%

Total Funded Amount

\$58.9M

MTD

\$10.3M

MoM

55.9%

Total Amount Received

\$65.2M

MTD

\$11.5M

MoM

62.2%

Average Interest Rate

11.7%

MTD

12.6%

MoM

8.2%

Average DTI

14.6%

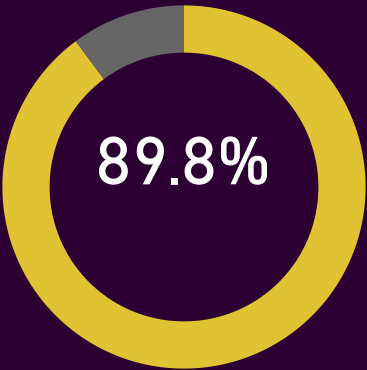
MTD

14.9%

MoM

0.5%

GOOD LOAN ISSUED



Good Loan Applications

4.5K

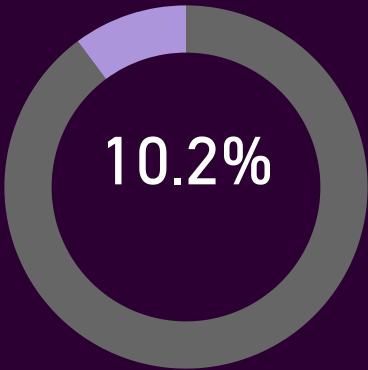
Good Loan Funded Amount

\$52.2M

Good Loan Total Received

\$61.2M

BAD LOAN ISSUED



Bad Loan Applications

508.0

Bad Loan Funded Amount

\$6.7M

Bad Loan Total Received

\$4.1M

LOAN STATUS

loan_status	Total Loan Applications	Total Funded Amount	Total Amount Received	MTD Funded Amount	MTD Total Amount Received	Average Interest Rate	Average DTI
Fully Paid	4389	\$5,02,42,075	\$5,86,43,892	\$81,21,775	\$95,73,352	11.44%	14.49%
Charged Off	508	\$66,92,450	\$40,50,108	\$14,52,175	\$9,44,977	13.52%	15.41%
Current	101	\$19,50,650	\$25,20,084	\$7,08,700	\$9,32,616	15.53%	16.84%
Total	4998	\$5,88,85,175	\$6,52,14,084	\$1,02,82,650	\$1,14,50,945	11.73%	14.63%

BANK LOAN REPORT | OVERVIEW



SUMMARY

OVERVIEW

DETAILS

Select Measure

Total Loan Appli... ▾

Purpose

All ▾

Grade

All ▾

Good vs Bad Loan

All ▾

Total Loan Applications

38.6K

MTD

4.3K

MoM

6.9%

Total Funded Amount

\$435.8M

MTD

\$54.0M

MoM

13.0%

Total Amount Received

\$473.1M

MTD

\$58.1M

MoM

15.8%

Average Interest Rate

12.0%

MTD

12.4%

MoM

3.5%

Average DTI

13.3%

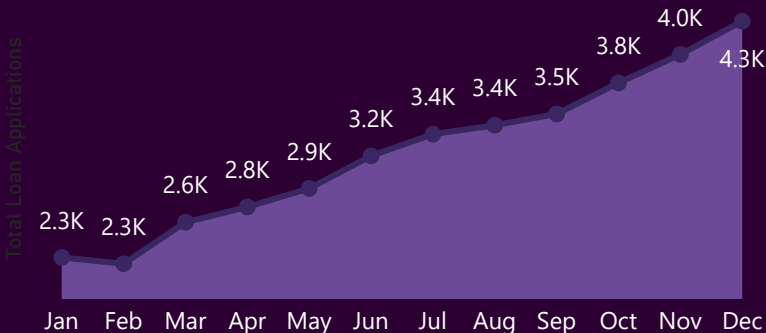
MTD

13.7%

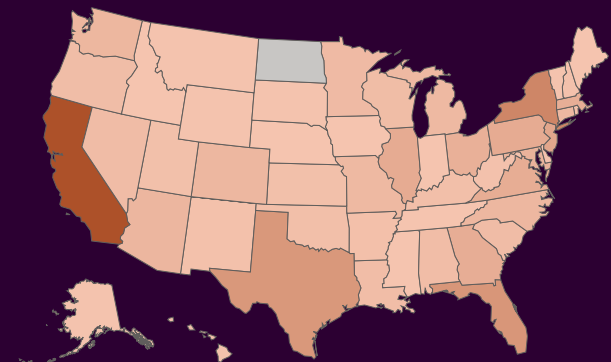
MoM

2.7%

Total Loan Applications by Month

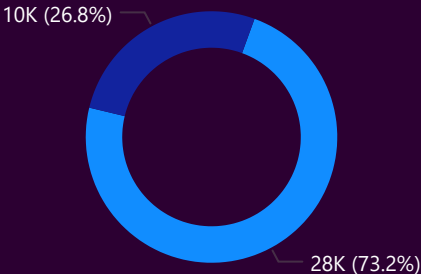


Total Loan Applications by State

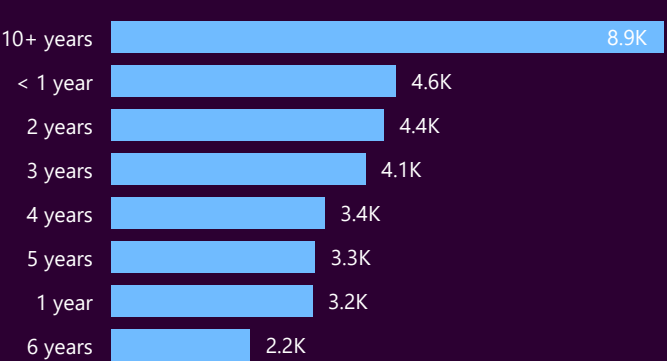


Total Loan Applications by term

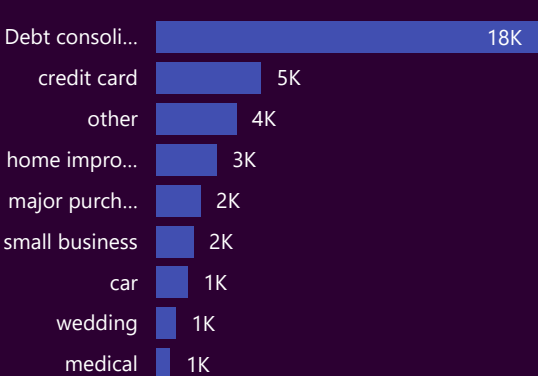
Term ● 36 months ● 60 months



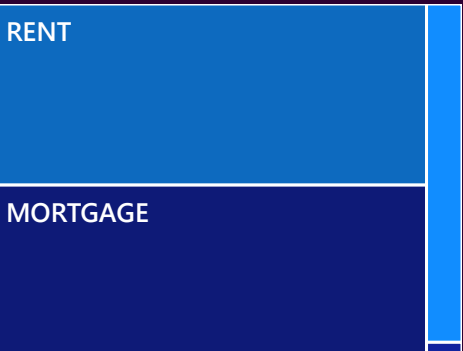
Total Loan Applications by Employee length



Total Loan Applications by Purpose



Total Loan Applications by Home Ownership



BANK LOAN REPORT | DETAILS



Total Loan Applications

38.6K

MTD

4.3K

MoM

6.9%

Total Funded Amount

\$435.8M

MTD

\$54.0M

MoM

13.0%

Total Amount Received

\$473.1M

MTD

\$58.1M

MoM

15.8%

Average Interest Rate

12.0%

MTD

12.4%

MoM

3.5%

Average DTI

13.3%

MTD

13.7%

MoM

2.7%

SUMMARY

OVERVIEW

DETAILS

State

All

Grade

All

Good vs Bad Loan

All

ID	Purpose	Home ownership	Grade	Sub grade	issue_date	Total Funded Amount	Sum of int_rate	Sum of installment	Total Amount Received
65426	car	MORTGAGE	B	B1	09 August 2021	\$4,000	0.11	131.22	\$2,755
112245	car	RENT	A	A2	07 July 2021	\$5,000	0.07	155.38	\$5,594
120525	car	RENT	C	C3	07 August 2021	\$4,000	0.11	130.79	\$4,708
126392	car	MORTGAGE	A	A4	07 September 2021	\$10,000	0.08	313.67	\$10,435
196380	car	RENT	A	A4	08 January 2021	\$11,000	0.08	345.06	\$12,247
206181	car	RENT	A	A1	08 January 2021	\$3,500	0.07	108.27	\$3,863
207910	car	MORTGAGE	A	A2	08 January 2021	\$2,225	0.07	69.14	\$2,508
211723	car	OWN	C	C2	08 January 2021	\$8,000	0.11	262.26	\$2,135
219000	car	RENT	B	B1	08 January 2021	\$5,500	0.09	175.42	\$6,320
219070	car	RENT	B	B5	08 February 2021	\$6,000	0.10	194.91	\$6,982
226154	car	MORTGAGE	E	E1	08 January 2021	\$5,000	0.14	170.72	\$6,146
243406	car	MORTGAGE	B	B2	08 February 2021	\$6,000	0.10	192.93	\$6,945
253727	car	OWN	A	A5	08 February 2021	\$4,500	0.09	142.33	\$5,096
253987	car	RENT	C	C1	08 February 2021	\$3,000	0.11	98.26	\$3,498
266282	car	MORTGAGE	B	B2	08 February 2021	\$8,000	0.10	257.24	\$9,149
269289	car	MORTGAGE	A	A5	08 March 2021	\$10,000	0.09	316.38	\$11,349
Total						\$43,57,57,075	4,647.96	1,26,09,065.74	\$47,30,70,933