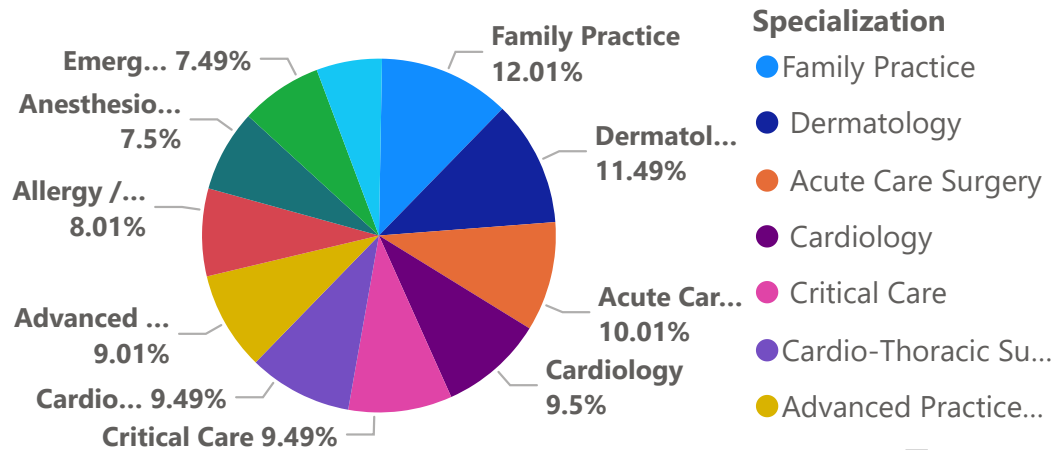




# SUMMARY DASHBOARD

## Jobs by Specialization



## Total Jobs

9.79K

## Closed Jobs

8758

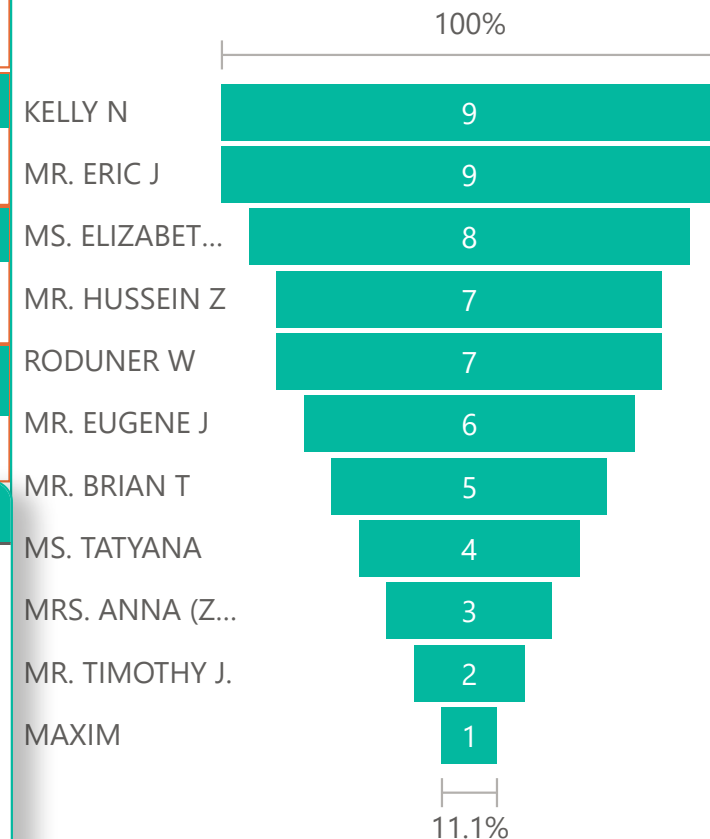
## Open Jobs

1031

## Conversion Ratio-Job Status

89.47%

## ConsultantRank by AM\_First\_Name



## Year

2011	2
2012	2
2013	2

## Region

All

## Speciality Name

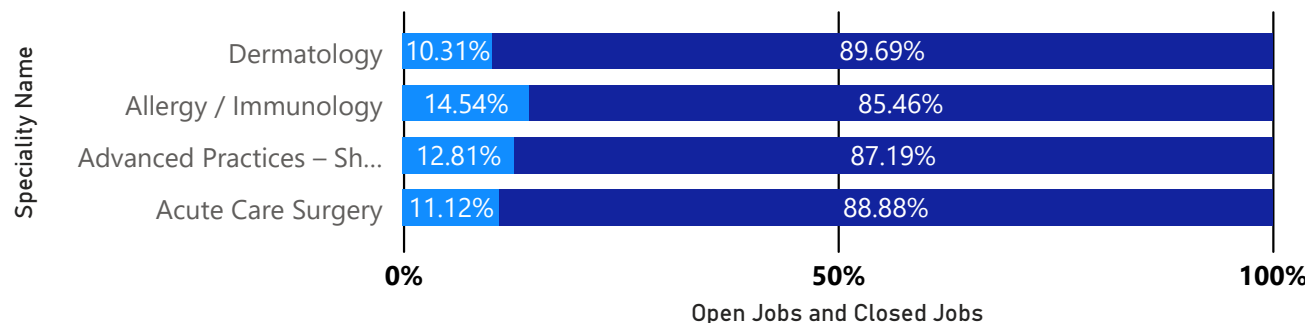
All

## Consultant Name

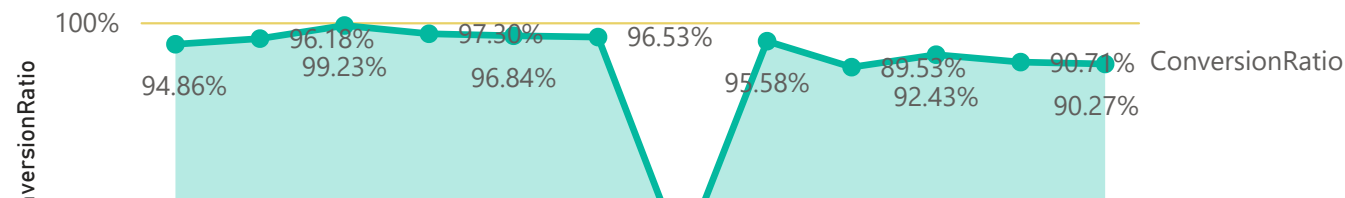
All

## Open Jobs and Closed Jobs by Speciality Name

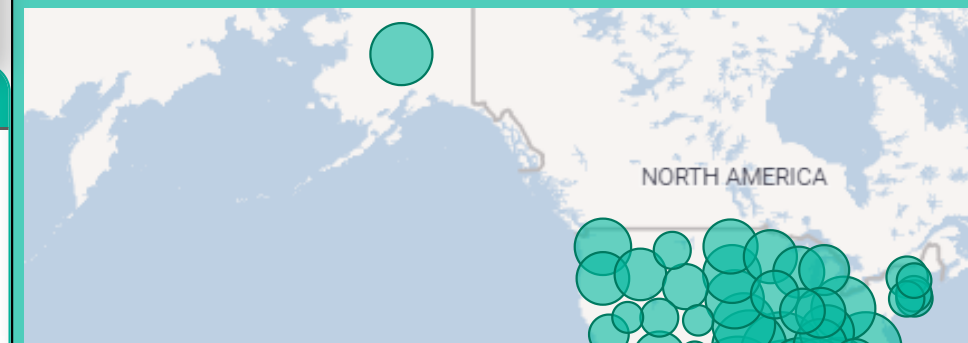
Open Jobs Closed Jobs

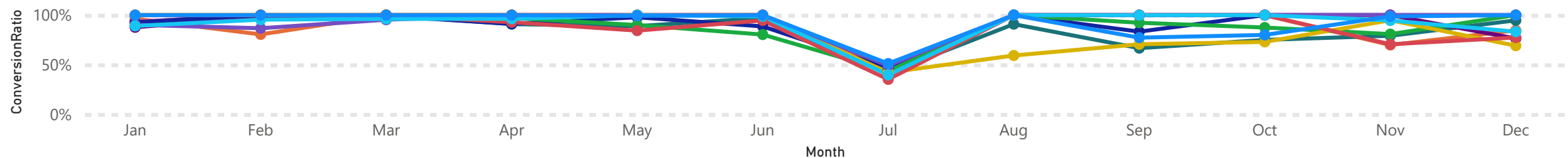


## ConversionRatio by Month



## Closed Jobs and Open Jobs by State







# DETAILED PAGE

Year, Date, DayOfMonth



✓ ☐ 2011

✓ ☐ 2012

✓ ☐ 2013

✓ ☐ 2014

✓ ☐ 2015

✓ ☐ 2016

Speciality Name

All

Consultant Name

All

Region

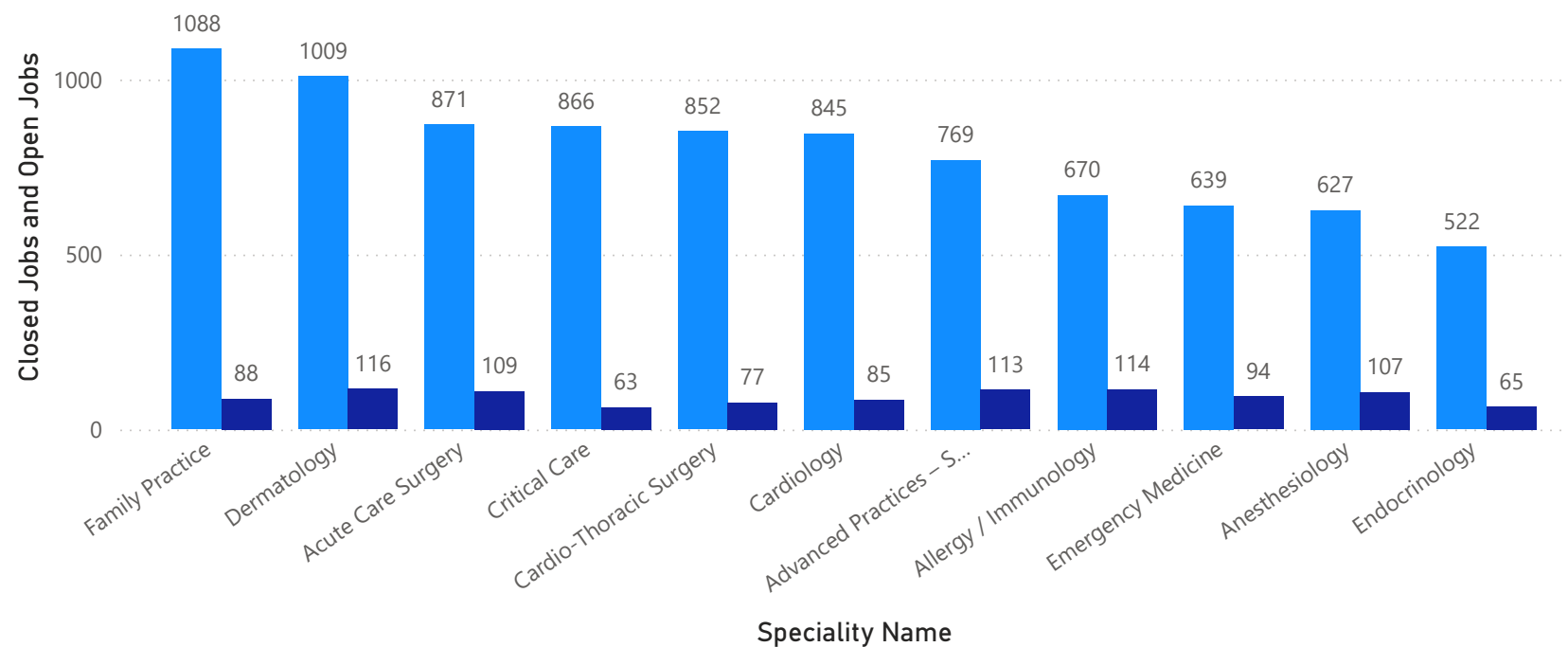
All

Job_id	Job_posted_Date	Speciality_id	Speciality Name	Region	State	SC_fname
5418C1000	Thursday, February 02, 2017	Spl8	Dermatology	East North Central	Ohio	MS. TERESA
5418C1000	Sunday, July 01, 2018	Spl1	Acute Care Surgery	West South Central	Arkansas	MR. JOSEPH
5418C1001	Saturday, February 04, 2017	Spl1	Acute Care Surgery	East North Central	Wisconsin	MS. NATASH
5418C1001	Sunday, July 01, 2018	Spl1	Acute Care Surgery	Pacific West	Hawaii	FRANCISCO
5418C1002	Saturday, February 11, 2017	Spl11	Family Practice	East North Central	Illinois	MS. MONIC
5418C1002	Sunday, July 01, 2018	Spl1	Acute Care Surgery	West South Central	Texas	MRS. ROBIN
5418C1003	Sunday, February 26, 2017	Spl2	Advanced Practices – Short term assignment	East North Central	Illinois	MR. KENNE
5418C1003	Sunday, July 01, 2018	Spl1	Acute Care Surgery	West South Central	Arkansas	MS. MACKE
5418C1004	Sunday, February 26, 2017	Spl5	Cardiology	East North Central	Indiana	MR. IVAN J
5418C1004	Sunday, July 01, 2018	Spl1	Acute Care Surgery	West South Central	Texas	MR. KENNE
5418C1005	Saturday, February 18, 2017	Spl6	Cardio-Thoracic Surgery	East North Central	Michigan	MS. MONIC
5418C1005	Sunday, July 01, 2018	Spl1	Acute Care Surgery	West South Central	Texas	ROBERTO
5418C1006	Wednesday, February 08, 2017	Spl8	Dermatology	East North Central	Ohio	MR. KEVIN
5418C1006	Sunday, July 01, 2018	Spl1	Acute Care Surgery	West South Central	Texas	MS. HOLLY
5418C1007	Tuesday, February 14, 2017	Spl1	Acute Care Surgery	East North Central	Wisconsin	MR. DONAL
5418C1007	Sunday, July 01, 2018	Spl1	Acute Care Surgery	West South Central	Louisiana	MR. CLAREN
5418C1008	Wednesday, February 01, 2017	Spl11	Family Practice	East North Central	Indiana	MR. WILLIAM
5418C1008	Sunday, July 01, 2018	Spl10	Endocrinology	South Atlantic	Georgia	MS. REKHA
5418C1009	Tuesday, February 14, 2017	Spl2	Advanced Practices – Short term assignment	East North Central	Michigan	MR. DANIEL
5418C1009	Sunday, July 01, 2018	Spl11	Family Practice	West North Central	North Dakota	ANIRUDDHA
5418C1010	Friday, February 17, 2017	Spl5	Cardiology	East North Central	Ohio	MR. RICHAR
5418C1010	Sunday, July 01, 2018	Spl11	Family Practice	East North Central	Michigan	MR. CHRISTC
5418C1011	Sunday, February 05, 2017	Spl6	Cardio-Thoracic Surgery	East North Central	Ohio	MARK S (STE
5418C1011	Sunday, July 01, 2018	Spl11	Family Practice	South Atlantic	North Carolina	MR. JUSTIN A
5418C1012	Monday, February 06, 2017	Spl8	Dermatology	South Atlantic	Florida	JAMES O
5418C1012	Sunday, July 01, 2018	Spl11	Family Practice	West North Central	Minnesota	KEVIN A
5418C1013	Sunday, February 26, 2017	Spl1	Acute Care Surgery	South Atlantic	North Carolina	JESSICA A

## CLOSED JOBS BY SPECIALITY NAME

### Closed Jobs and Open Jobs by Speciality Name

● Closed Jobs ● Open Jobs



Year, Date, DayOfMonth

✓ ☐ 2011

✓ ☐ 2012

✓ ☐ 2013

✓ ☐ 2014

✓ ☐ 2015

✓ ☐ 2016

Speciality Name

All

Consultant Name

All

Region

All

Total Jobs

9.79K

Closed Jobs

8758

Open Jobs

1031

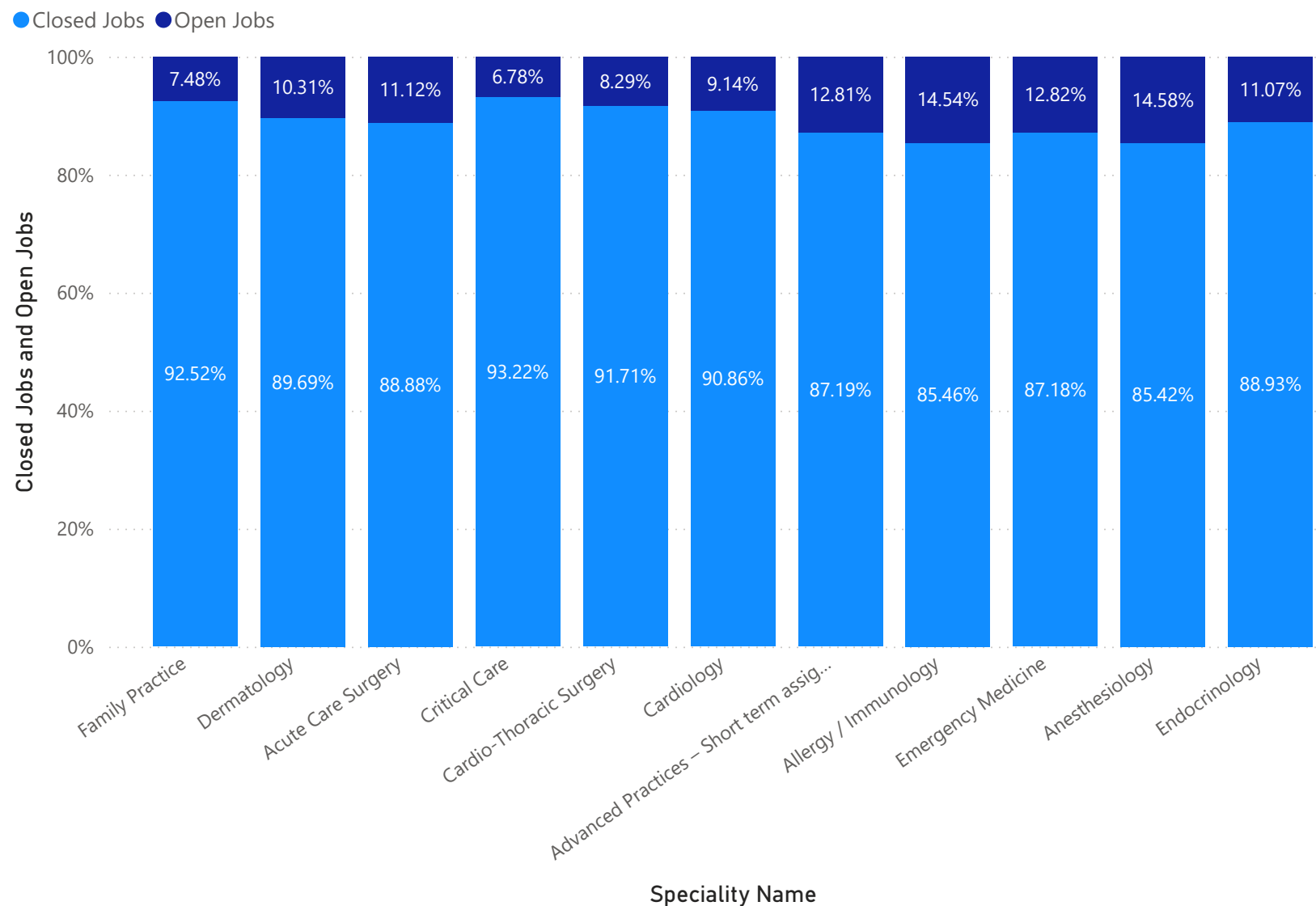
Conversion Ratio

89.47%



## CLOSED JOBS BY SPECIALITY NAME

### Closed Jobs and Open Jobs by Speciality Name



Year, Date, DayOfMonth

✓ ☐ 2011

✓ ☐ 2012

✓ ☐ 2013

✓ ☐ 2014

✓ ☐ 2015

✓ ☐ 2016

Speciality Name

All

Consultant Name

All

Region

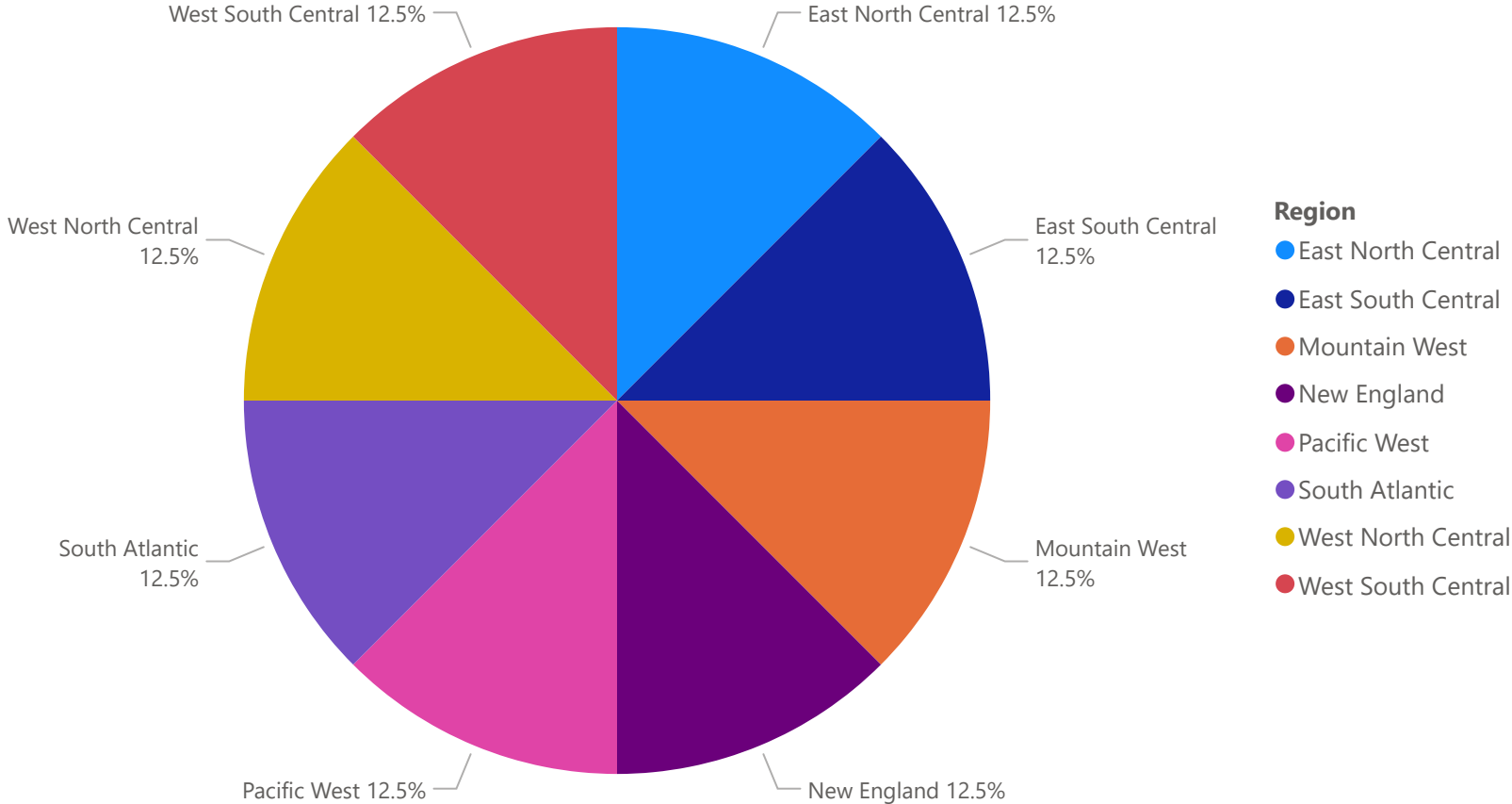
All

Conversion Ratio

89.47%

# CLOSED JOBS BY Region

## JobClosurePercentage by Region



Year, Date, DayOfMonth

- ✓ ☐ 2011
- ✓ ☐ 2012
- ✓ ☐ 2013
- ✓ ☐ 2014
- ✓ ☐ 2015
- ✓ ☐ 2016

Speciality Name

All

Consultant Name

All

Region

All

Conversion Ratio

89.47%

ConsultantRank	SC_fname	TotalJobClosures
1		782
1	ALICIA M	45
1	AMANDA A	48
1	ANDREW P	48
1	ANIRUDDHA S	45
1	BARBARA A	45
1	BRIA L	44
1	BRIAN D	44
1	CAIN T	41
1	CARL G	45
1	CATHERINE P	47
1	CESAR L	44
1	CHARLES B	49
1	CHARLES IV	46
1	CHERYL A (SHERRY)	43
1	CHRIS M	46
1	CHRISTOPHER N	39
1	DAN J	46
1	DANIEL D.	46
1	DANIEL M	46
1	DAVID	81
1	DENISE J	44
1	DEVIN M	48
1	DEVON L	43
1	EDNA G	41
1	ERIC J	54
1	EVA JENNIFER (JENNIFER)	43
1	FRANCISCO G	53
1		9789

ConsultantRank by SC\_fname

