






## Rhetorics - English Learning & Speaking Course

### Program Goal:

To build strong foundational skills in English grammar, vocabulary, reading, writing, listening, and fluent speaking – gradually progressing from **beginner to advanced level**.

### Curriculum Structure

#### 3 Levels

-  Foundation (Beginner)
-  Fluency (Intermediate)
-  Mastery (Advanced)

Each level includes **interactive sessions, assessments, fun activities, and public speaking opportunities**.

#### LEVEL 1: FOUNDATION (Basic)

##### Focus Areas:

- **Basic Grammar:** Tenses, sentence structure, parts of speech
- **Vocabulary:** Common words, spelling, usage
- **Reading:** Short stories, dialogues
- **Listening:** Simple videos & audio clips
- **Writing:** Paragraphs, diary entries, descriptions
- **Speaking:**
  - Self-introduction
  - Talking about daily routine
  - Using correct short sentences

#### LEVEL 2: FLUENCY (Intermediate)

##### Focus Areas:

- **Advanced Grammar:** Modals, conditionals, reported speech
- **Vocabulary:** Idioms, phrases, synonyms/antonyms
- **Reading Comprehension:** News articles, biographies
- **Writing:** Essays, formal letters, story writing
- **Listening:** Movie clips, interviews
- **Public Speaking Activities:**

- Show & Tell
- Picture Talk
- Debates & Discussions
- Role Plays

## ✅ LEVEL 3: MASTERY (Advanced)

### Focus Areas:

- Complex Grammar & Sentence Structure
- Enriching Vocabulary: Academic, topic-based
- Critical Reading & Interpretation
- Advanced Writing: Speeches, articles, creative writing
- Speaking:
  - Group discussions
  - Spontaneous speaking
  - Presentations & storytelling
- Listening: TED-style talks, podcasts, speeches

### 👤 Class Details

- Duration: 60 minutes per session
- Materials: Worksheets, reading texts, videos, games
- Assessment: Monthly speaking/writing evaluations

### 💬 Communication with Parents

- Monthly progress reports
- Practice tips for home

## 🗣️ Spoken English Course

### 🎯 Objective:

To develop fluent, confident English speakers capable of expressing themselves clearly in school, social, and real-world settings.

### 📖 Course Levels & Structure

#### 3 Progressive Stages

- ✅ Basic Speaking Skills
- ✅ Confident Communication

-  **Fluent & Polished Speaking**

## **Level 1: Basic Speaking Skills**

### **Goals:**

Build confidence with sounds, pronunciation, and daily communication.

### **Topics:**

- **Self-introduction**
- **Talking about school, hobbies, and routine**
- **Common vocabulary and phrases**
- **Sentence building**
- **Speaking Activities:**
  - **Show & Tell**
  - **Picture Description**
  - **My Day Journal**

## **Level 2: Confident Communication**

### **Goals:**

Speak in full sentences, express opinions, and expand vocabulary.

### **Topics:**

- **Storytelling & event description**
- **Expressing views politely**
- **Using connectors and transition words**
- **Vocabulary on real-life topics (travel, feelings, etc.)**
- **Speaking Activities:**
  - **Role Plays (real-life situations)**
  - **Group Talks**
  - **Giving Instructions**

## **Level 3: Fluent & Polished Speaking**

### **Goals:**

Develop public speaking and critical thinking through real-time communication.

### **Topics:**

- **Debate and structured discussions**
- **Describing images and events**
- **Using high-level vocabulary and idioms**
- **Thinking in English**
- **Speaking Activities:**
  - **Debate Club**
  - **Speech Writing & Delivery**

- **Interview Simulations**
- **Group Discussions**



## **Program Details**

- **Mode: Online / Offline**
- **Duration: 3–6 months (customized as per child te**
- **Session Time: 60 minutes**
- **Tools: Speaking prompts, audio/video drills, games**
- **Evaluation: Monthly speaking assessments**



## **Outcomes**

By course end, your child will:

- **Speak English fluently and clearly**
- **Handle school discussions & interviews confidently**
- **Think and respond in English naturally**
- **Use a broad vocabulary and correct grammar**
- **Overcome stage fear and hesitation.**