

PIZZA SALES ANALYSIS USING SQL

TYPES OF PIZZAS

30

TOTAL REVENUE

112.93K

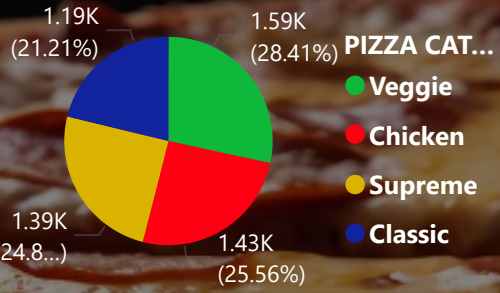
TOTAL NO. OF PIZZAS SOLD

5707

TOTAL NO. OF ORDERS PLACED

3816

COUNT OF PIZZA BY PIZZA CATEGORY



REVENUE GENERATED FROM EACH CATEGORY OF PIZZA

Chicken
30,419.50

Classic
22,069.75

Supreme
29,203.00

Veggie
31,240.45

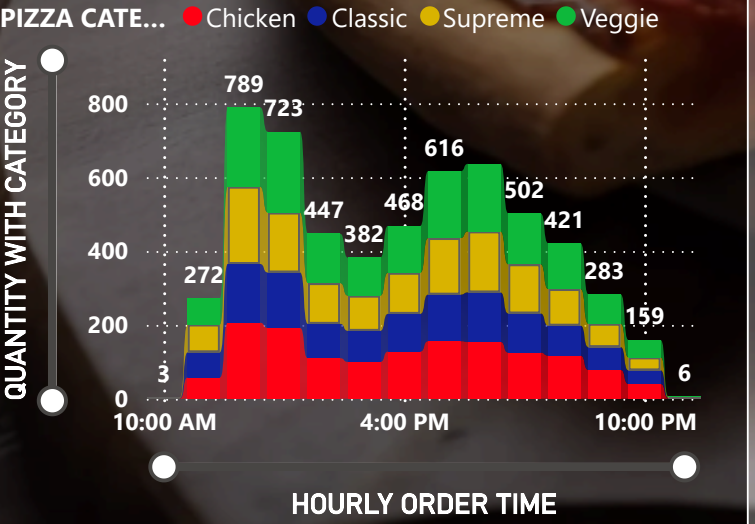
PIZZA SIZE

- ☒ L
- ☐ M
- ☐ S
- ☐ XL
- ☐ XXL

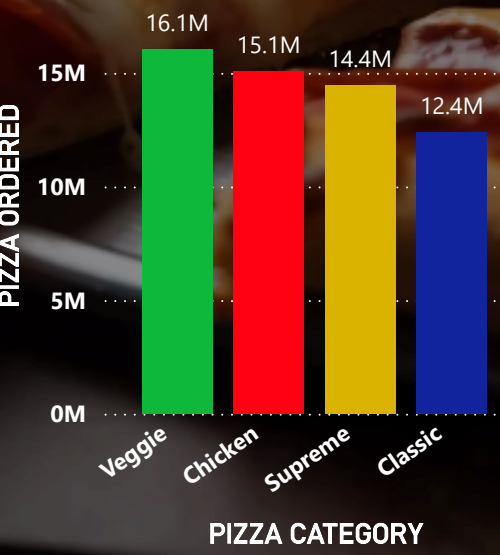
QUATERLY SALES

- ☒ 2015
- ☐ Qtr 1
- ☐ Qtr 2
- ☐ Qtr 3
- ☐ Qtr 4

HOURLY ORDER OF DIFFERENT CATEGORIES OF PIZZA



PIZZA SALES BY CATEGORY



ORDER COUNT AND REVENUE GENERATED FROM EACH PIZZA

PIZZA	ORDERS PLACED	REVENUE
The Five Cheese Pizza	422	8,140.00
The Thai Chicken Pizza	403	8,611.25
The Four Cheese Pizza	397	7,287.70
The Spicy Italian Pizza	329	6,951.25
The Southwest Chicken Pizza	297	6,328.75
The Hawaiian Pizza	282	4,752.00
The California Chicken Pizza	281	6,059.00
The Barbecue Chicken Pizza	274	5,768.50
The Mexicana Pizza	255	5,285.25
The Italian Supreme Pizza	237	4,980.00
The Pepper Salami Pizza	229	4,855.50
The Pepperoni Pizza	209	3,248.25
Total	3816	112,932.70