

Dataset

FileHomeInsertPage LayoutFormulasDataReviewView

CutCopyFormat PainterClipboard

Font

Alignment

GeneralNumber

Conditional Formatting

Format as Table

Cell Styles

InsertDeleteFormat

Cells

Editing

AutoSumFillClearSort & Find & Filter

N201991

	A	B	C	D	E	F	G	H	I	J	K	L	M	N	O	P	Q	R	S	T	U	V	W
29	6.8E+09	42491	2	1	880	6380	1	0	0	3	7	880	0	1938	1994	122006	52.9224	-114.51	1340	6380	3	66	490000
30	6.8E+09	42491	4	2.5	2710	35868	2	0	0	3	9	2710	0	1989	0	122024	52.605	-114.21	2780	36224	3	71	482000
31	6.8E+09	42491	5	2.5	2210	9655	1	0	0	3	8	1460	750	1976	0	122017	52.9998	-114.41	2080	8633	3	79	470000
32	6.8E+09	42491	3	1.75	1710	7320	1	0	0	3	7	1710	0	1948	0	122014	52.9812	-114.47	2260	8839	1	72	463000
33	6.8E+09	42491	3	2.5	2680	5539	2	0	0	3	8	2680	0	2013	0	122025	52.7061	-113.92	2990	6037	2	74	459990
34	6.8E+09	42491	3	2.5	2430	88426	1	0	0	4	7	1570	860	1985	0	122025	52.7128	-113.91	1560	56827	3	78	452500
35	6.8E+09	42491	3	2.5	1270	1180	3	0	0	3	8	1270	0	2001	0	122026	52.8997	-114.58	1320	1180	3	61	445700
36	6.8E+09	42491	4	2.25	2160	8119	1	0	0	3	8	1080	1080	1966	0	122027	52.7743	-114.37	1850	9000	2	52	440000
37	6.8E+09	42491	2	1	800	4850	1	0	0	4	7	800	0	1944	0	122026	52.8939	-114.55	1150	4365	2	60	440000
38	6.8E+09	42491	3	2.5	1770	2875	2	0	0	3	8	1770	0	1990	0	122009	52.7931	-114.59	1770	3833	3	68	439950
39	6.8E+09	42491	3	2.25	1970	35100	2	0	0	4	9	1970	0	1977	0	122012	52.6935	-114.18	2340	35100	2	70	437500
40	6.8E+09	42491	3	2.5	1770	1235	3	0	0	3	8	1600	170	2007	0	122028	52.9265	-114.53	1680	1203	3	52	436110
41	6.8E+09	42491	4	1	1450	8800	1	0	0	4	7	1450	0	1954	0	122027	52.8046	-114.33	1260	8942	2	62	435000
42	6.8E+09	42491	4	1.5	1920	10000	1	0	0	4	7	1070	850	1954	0	122027	52.8025	-114.32	1450	10836	2	64	430000
43	6.8E+09	42491	3	2.25	2000	8030	1	0	0	4	8	1000	1000	1963	0	122029	52.8488	-114.3	2070	8250	1	61	420000
44	6.8E+09	42491	3	1.5	1570	6700	1	0	0	4	7	1570	0	1956	0	122030	52.8322	-114.32	1570	7300	3	78	419000
45	6.8E+09	42491	3	2.5	1930	10460	2	0	0	3	8	1930	0	1996	0	122015	52.7238	-114.35	2290	8228	1	63	407500
46	6.8E+09	42491	3	2	1960	13100	1	0	2	5	8	1650	310	1957	0	122031	52.6719	-114.53	1960	10518	3	72	403000
47	6.8E+09	42491	4	2.5	3630	42884	1.5	0	0	3	9	2300	1330	1979	0	122023	52.4917	-114.38	2830	80148	1	80	400000
48	6.8E+09	42491	3	3.25	1320	1327	2	0	0	3	8	1040	280	2008	0	122032	52.8806	-114.57	1440	1263	2	51	385000
49	6.8E+09	42491	4	1.75	1560	8700	1	0	0	4	7	1560	0	1967	0	122033	52.9574	-114.37	2080	8000	3	74	382500
50	6.8E+09	42491	4	3	3110	7231	2	0	0	3	8	3110	0	1997	0	122023	52.5579	-114.38	2820	7311	3	66	367500
51	6.8E+09	42491	3	1	1090	6435	1	0	0	4	7	1090	0	1955	0	122034	52.7634	-114.56	1340	6435	3	80	365000
52	6.8E+09	42491	3	2	1930	11947	1	0	0	4	8	1930	0	1966	0	122035	52.5972	-114.34	2200	12825	2	66	342000
53	6.8E+09	42491	2	2	1350	2560	1	0	0	3	8	1350	0	1976	0	122005	52.8644	-114.3	1790	2560	1	77	335000
54	6.8E+09	42491	3	2.25	1580	16215	1	0	0	4	7	1580	0	1978	0	122036	52.7943	-114.09	1450	16215	3	56	335000
55	6.8E+09	42491	3	1	1160	9180	1	0	0	3	7	1160	0	1968	0	122037	52.9727	-114.26	1160	10282	1	52	315000
56	6.8E+09	42491	3	1.5	1340	7912	1.5	0	0	3	7	1340	0	1955	0	122038	52.9958	-114.53	1480	7940	3	65	313000

House Price India

Ready

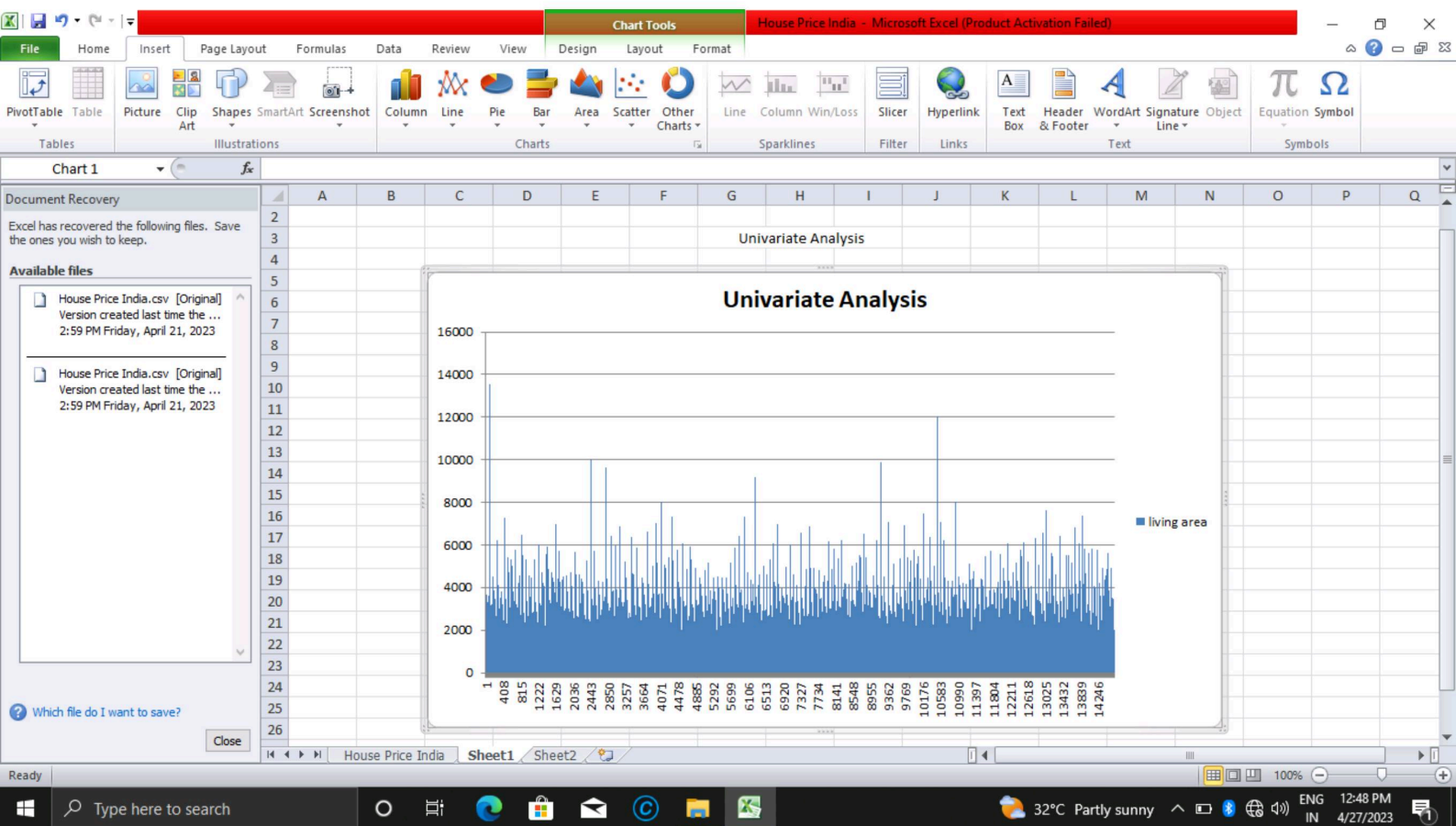
89%

ENG IN

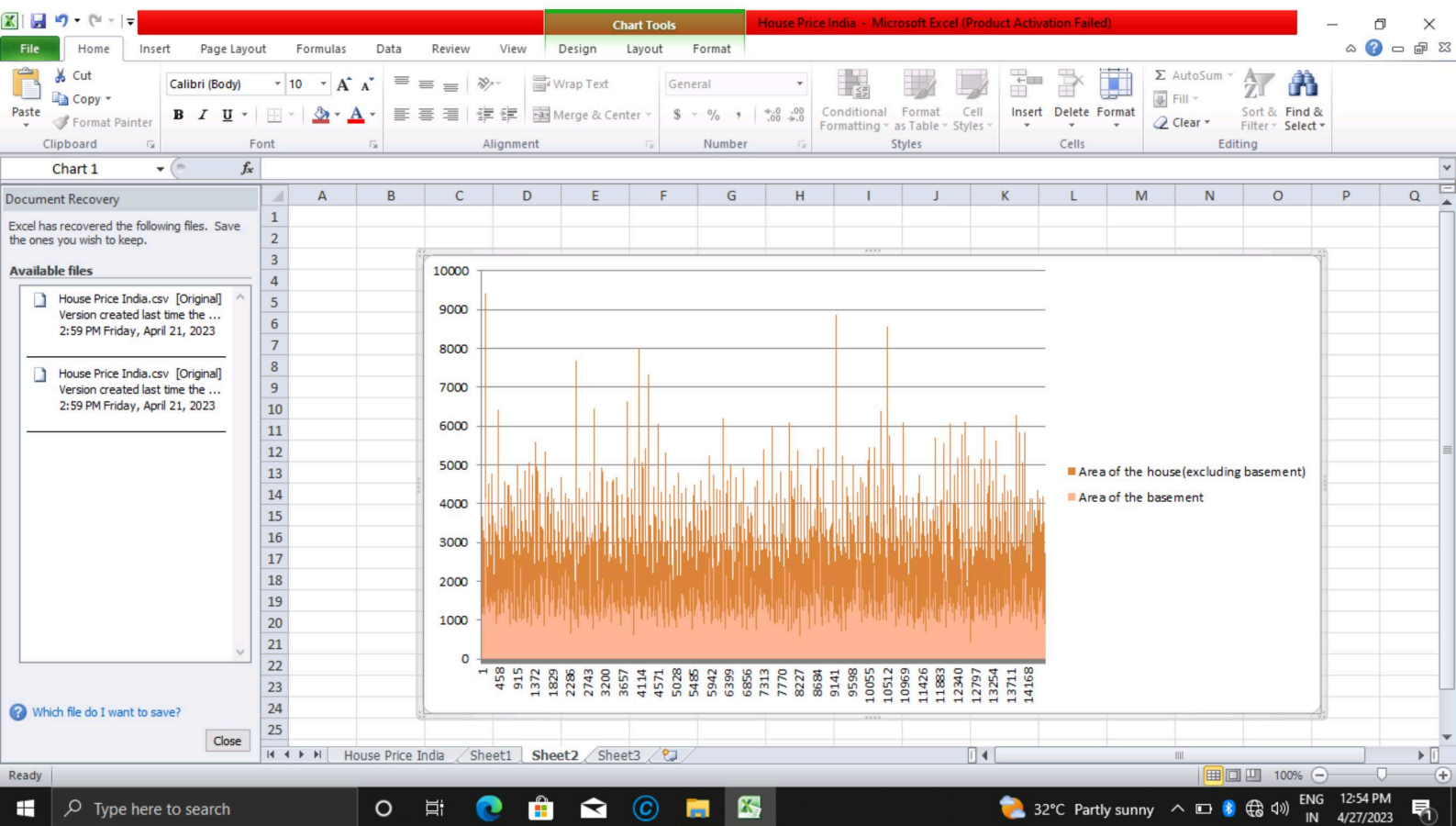
12:35 PM

4/27/2023

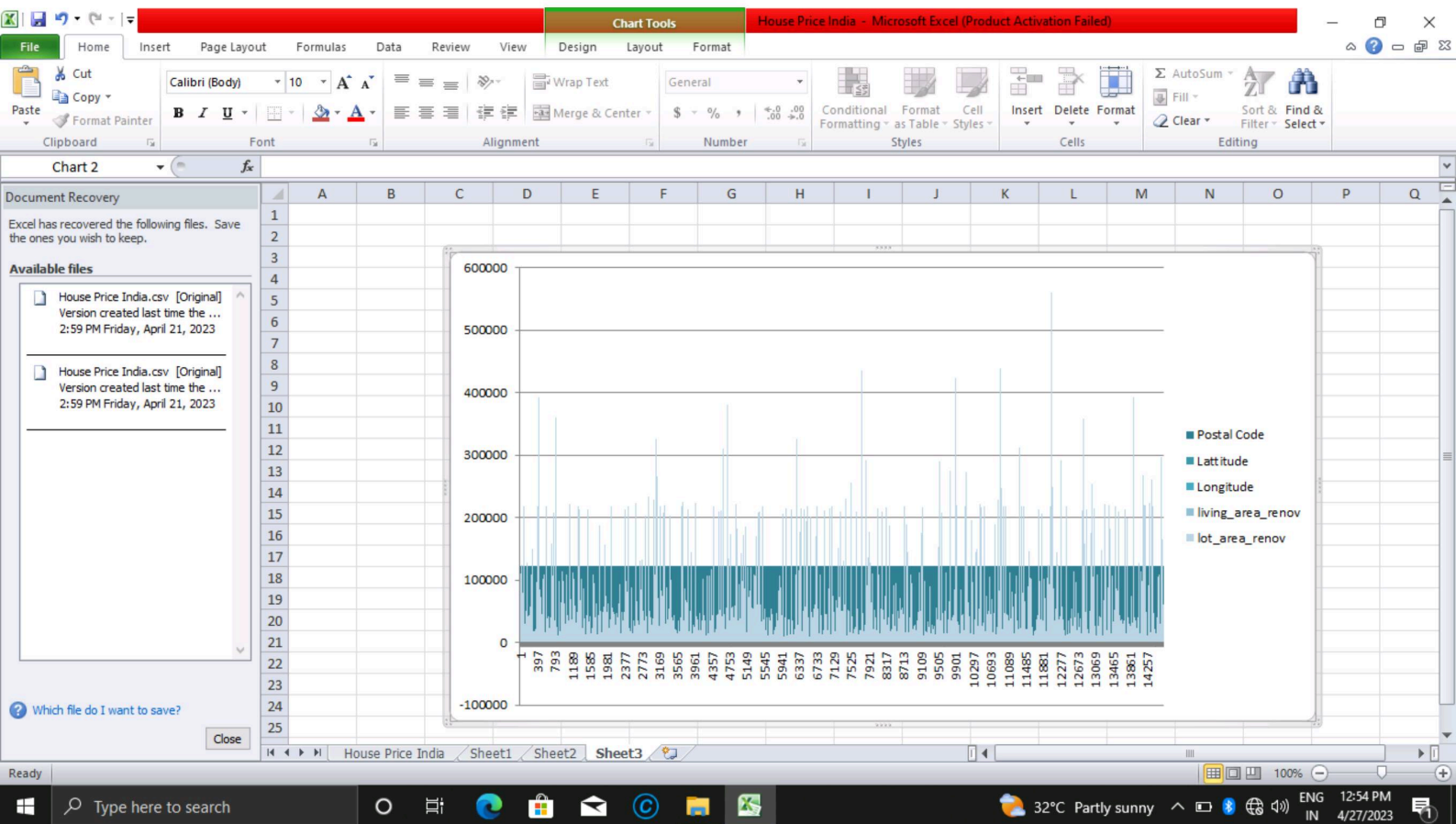
Univariate Analysis



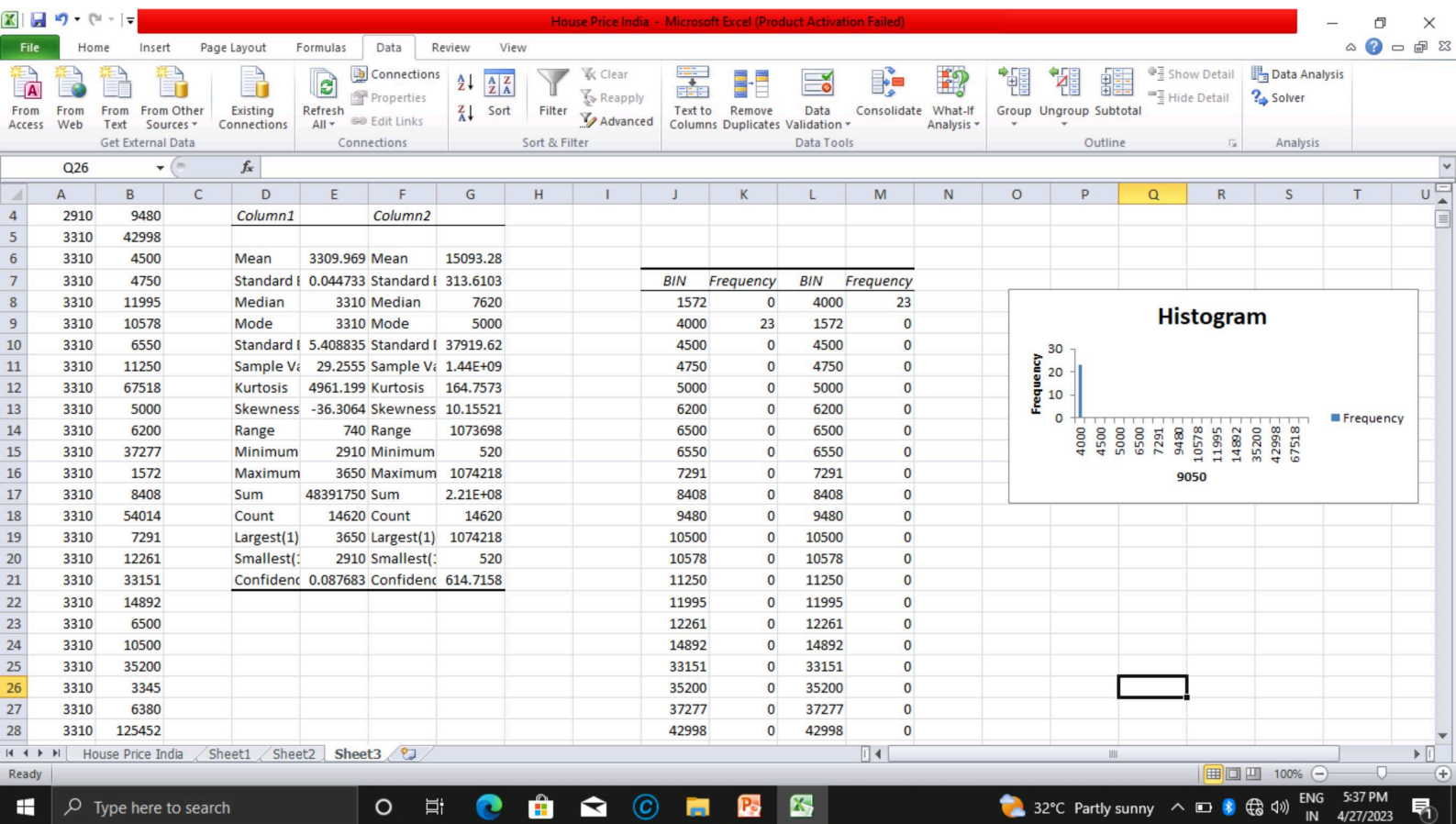
Bi-Variate Analysis



Multi-Variate Analysis



Descriptive Statistics



Missing value

House Price India - Microsoft Excel (Product Activation Failed)

File Home Insert Page Layout Formulas Data Review View

From Access From Web From Text From Other Sources Existing Connections Refresh All Connections Properties Edit Links Sort Filter Clear Reapply Advanced Text to Columns Remove Duplicates Data Validation Consolidate What-If Analysis Group Ungroup Subtotal Show Detail Hide Detail Data Analysis Solver Outline Analysis

F9

	A	B	C	D	E	F	G	H	I	J	K	L	M	N	O	P	Q	R	S
1	total prize value	5347																	
2	total missing value	0																	
3																			
4	average value	3746																	
5	average missing value	0																	
6																			
7																			
8																			
9																			
10																			
11																			
12																			
13																			
14																			
15																			
16																			
17																			
18																			
19																			
20																			
21																			
22																			
23																			
24																			
25																			

House Price India Sheet3 Sheet4

32°C Partly sunny 5:50 PM 4/27/2023