

# Cucumber Report

May 21, 2021 3:45:13 PM

Started At : May 21,  
3:45:04.851 PM

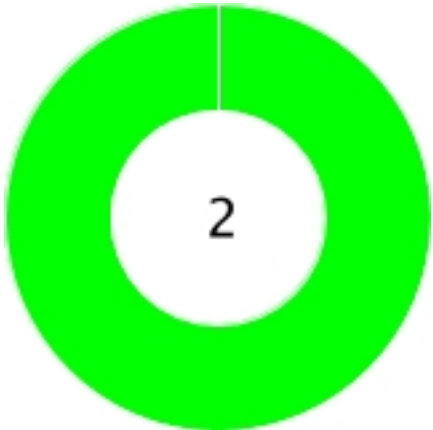
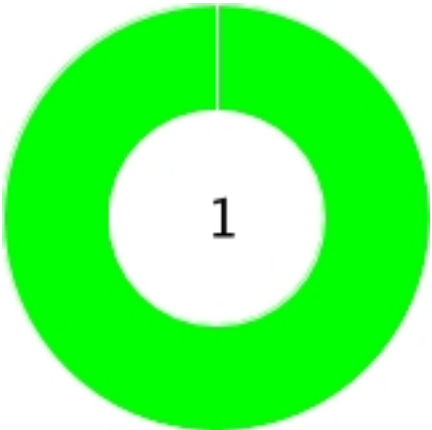
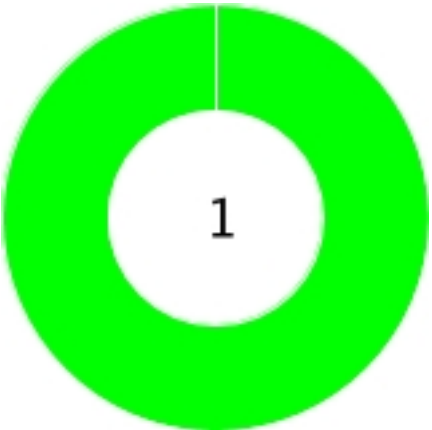
Finished At : May 21,  
3:45:10.094 PM

Duration :  
5.243 s

Features

Scenarios

Steps



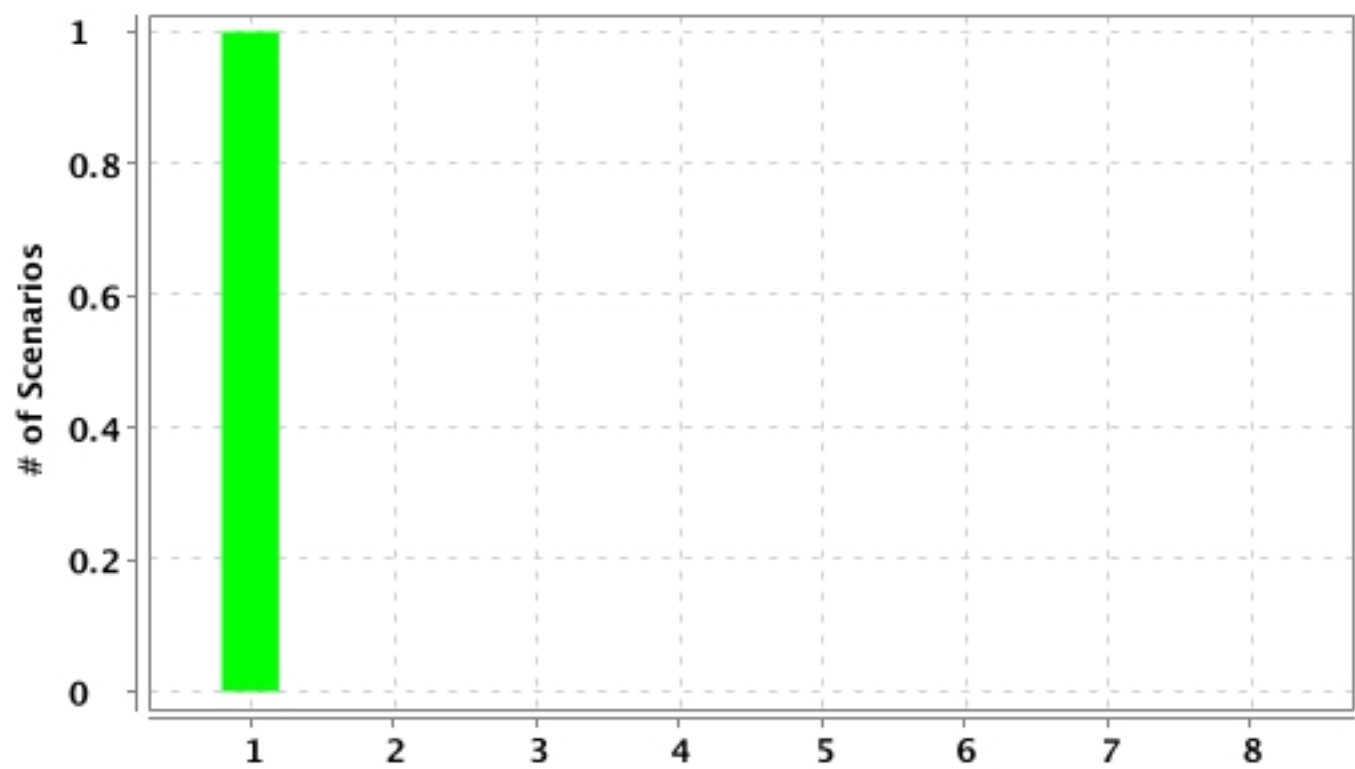
Passed - 1  
Failed - 0  
Skipped - 0

Passed - 1  
Failed - 0  
Skipped - 0

Passed - 2  
Failed - 0  
Skipped - 0

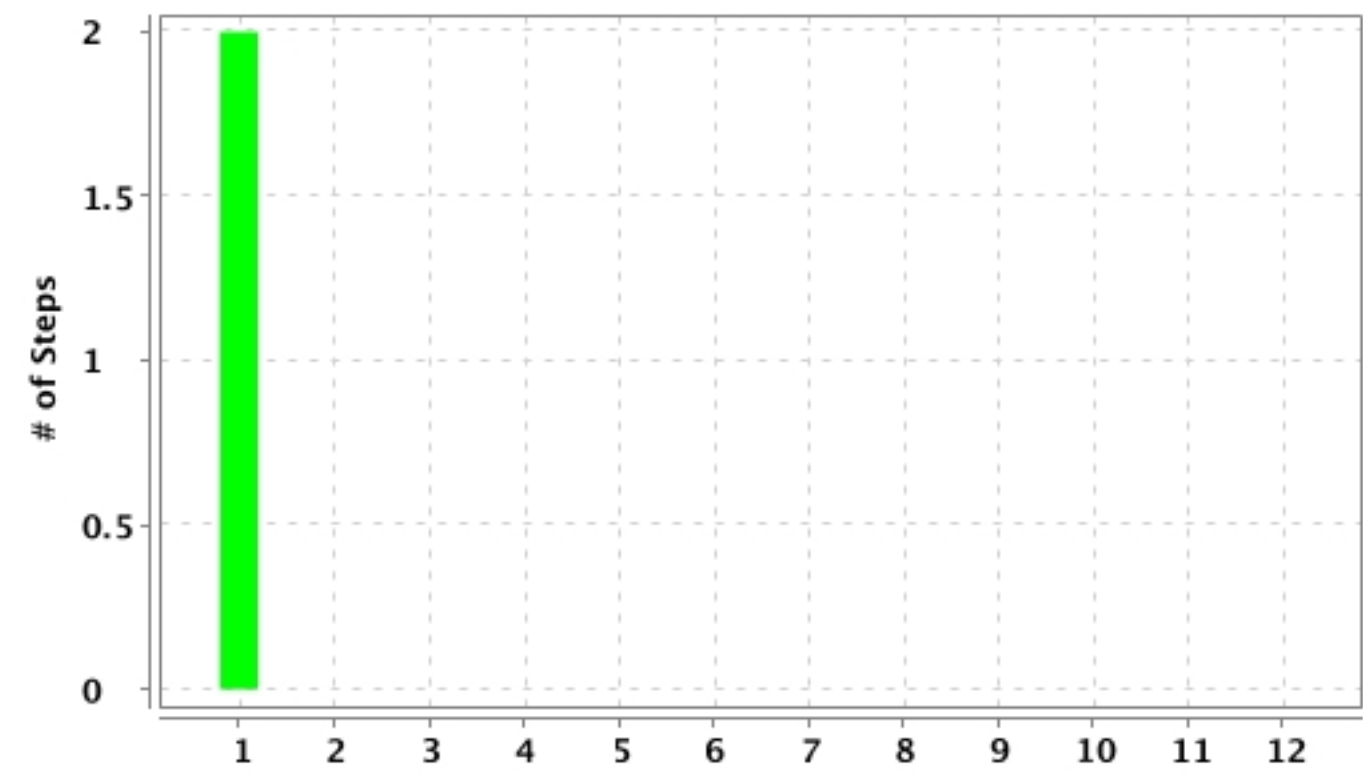


FEATURES SUMMARY 1 - 1



| # | Feature Name                        | T | P | F | S | Duration |
|---|-------------------------------------|---|---|---|---|----------|
| 1 | Validating Github user repositories | 1 | 1 | 0 | 0 | 5.243 s  |

SCENARIOS SUMMARY 1 - 1



| # | Feature Name            | Scenario Name  | T | P | F | S | Duration |
|---|-------------------------|----------------|---|---|---|---|----------|
| 1 | Validating Github us... | Datatable test | 2 | 2 | 0 | 0 | 5.230 s  |

(F) - Validating Github user repositories

// May 21, 3:45:04.851 PM // May 21, 3:45:10.094 PM //

@Tags -

Scenarios

Total 1

Pass 1

Fail 0

Skip 0



Steps

Total 2

Pass 2

Fail 0

Skip 0



Duration  
5.243 s

(F) - Validating Github user repositories

(S) - Datatable test

// May 21, 3:45:04.864 PM // May 21, 3:45:10.094 PM //

@Tags - @RunOnly



Steps

Total 2

Pass 2

Fail 0

Skip 0



Duration  
5.230 s

| # | Step / Hook Text          | Status | Duration |
|---|---------------------------|--------|----------|
| 1 | When I test the datatable | PASSED | 3.826 s  |
| 2 | Then I see the following  | PASSED | 1.323 s  |