

Presence Insights

Date

01-04-2022

29-04-2022

94.05%

Presence %

9.08%

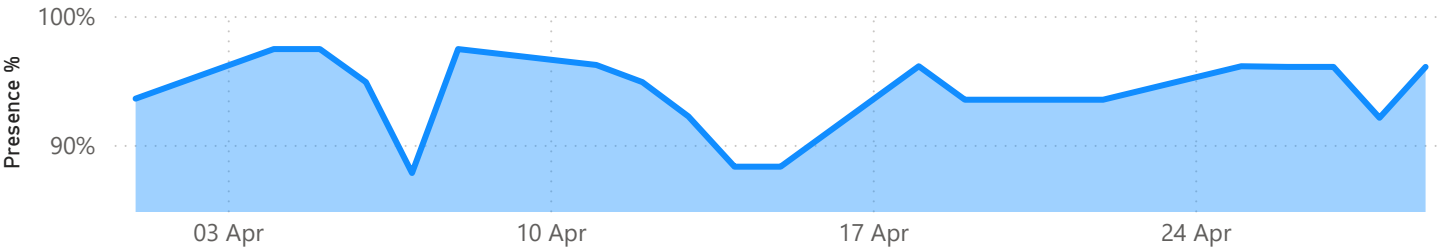
WFH %

43.16%

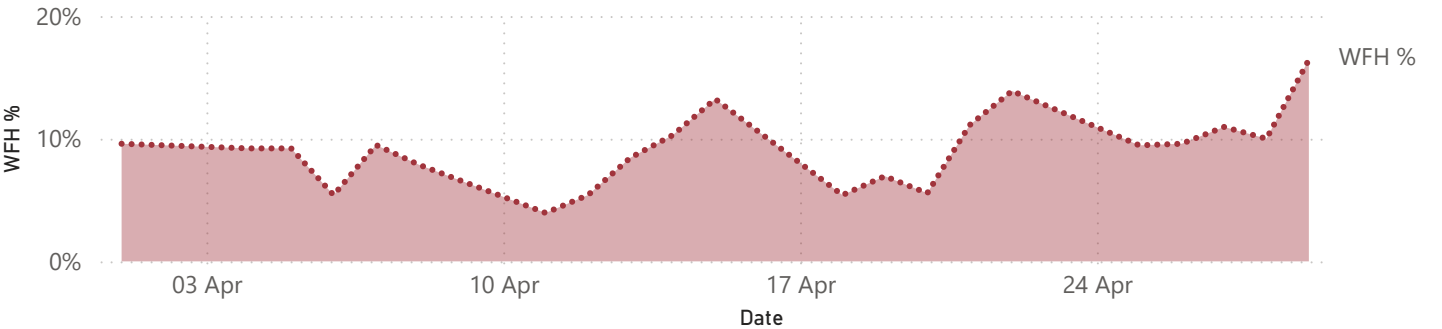
SL %

| Name | Presence % | WFH % |
|-----------------|------------|--------|
| Adriel Pace | 100.00% | 0.00% |
| Adyson Moyer | 100.00% | 4.76% |
| Ana Little | 71.43% | 0.00% |
| Andrew Cummings | 95.24% | 40.00% |
| April Ayers | 95.24% | 0.00% |
| Ayanna Atkins | 95.24% | 5.00% |
| Bo Cordova | 66.67% | 21.43% |
| Boston Morse | 100.00% | 0.00% |
| Briley Orr | 100.00% | 4.76% |
| Cason David | 95.24% | 5.00% |
| Caylee Meadows | 90.48% | 15.79% |
| Total | 94.05% | 9.08% |

Presence % by Date



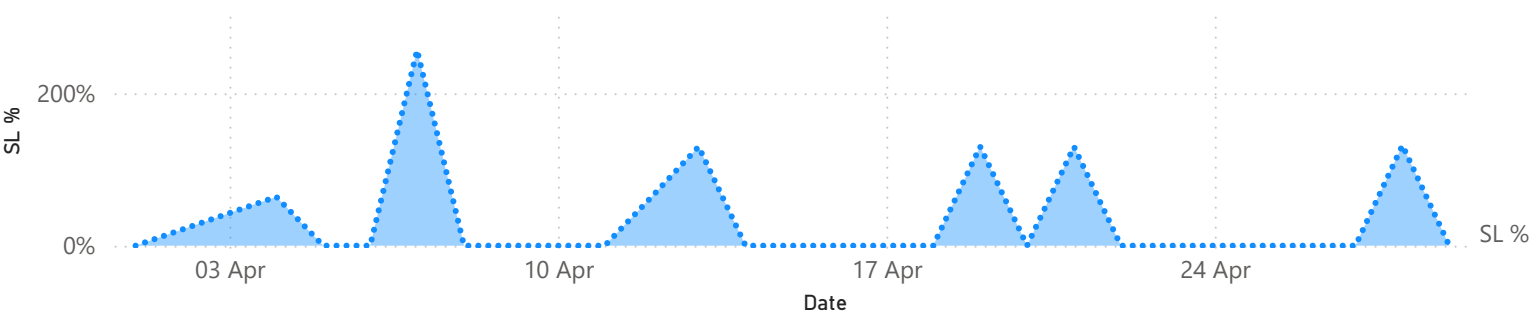
WFH % by Date



| Day of the week | Presence % |
|-----------------|------------|
| Mon | 96.46% |
| Tue | 95.47% |
| Wed | 94.16% |
| Fri | 93.78% |
| Thu | 90.42% |
| Total | 94.05% |

| Name | 01 April 2022 | 04 |
|-----------------|---------------|----|
| Adriel Pace | P | P |
| Adyson Moyer | P | P |
| Ana Little | P | P |
| Andrew Cummings | P | P |
| April Ayers | P | P |
| Ayanna Atkins | WFH | P |
| Bo Cordova | P | P |
| Boston Morse | P | P |
| Total | HML | H |

SL % by Date



| Day of the week | WFH % |
|-----------------|--------|
| Wed | 7.59% |
| Tue | 7.80% |
| Thu | 10.23% |
| Mon | 7.00% |
| Fri | 12.15% |
| Total | 9.08% |