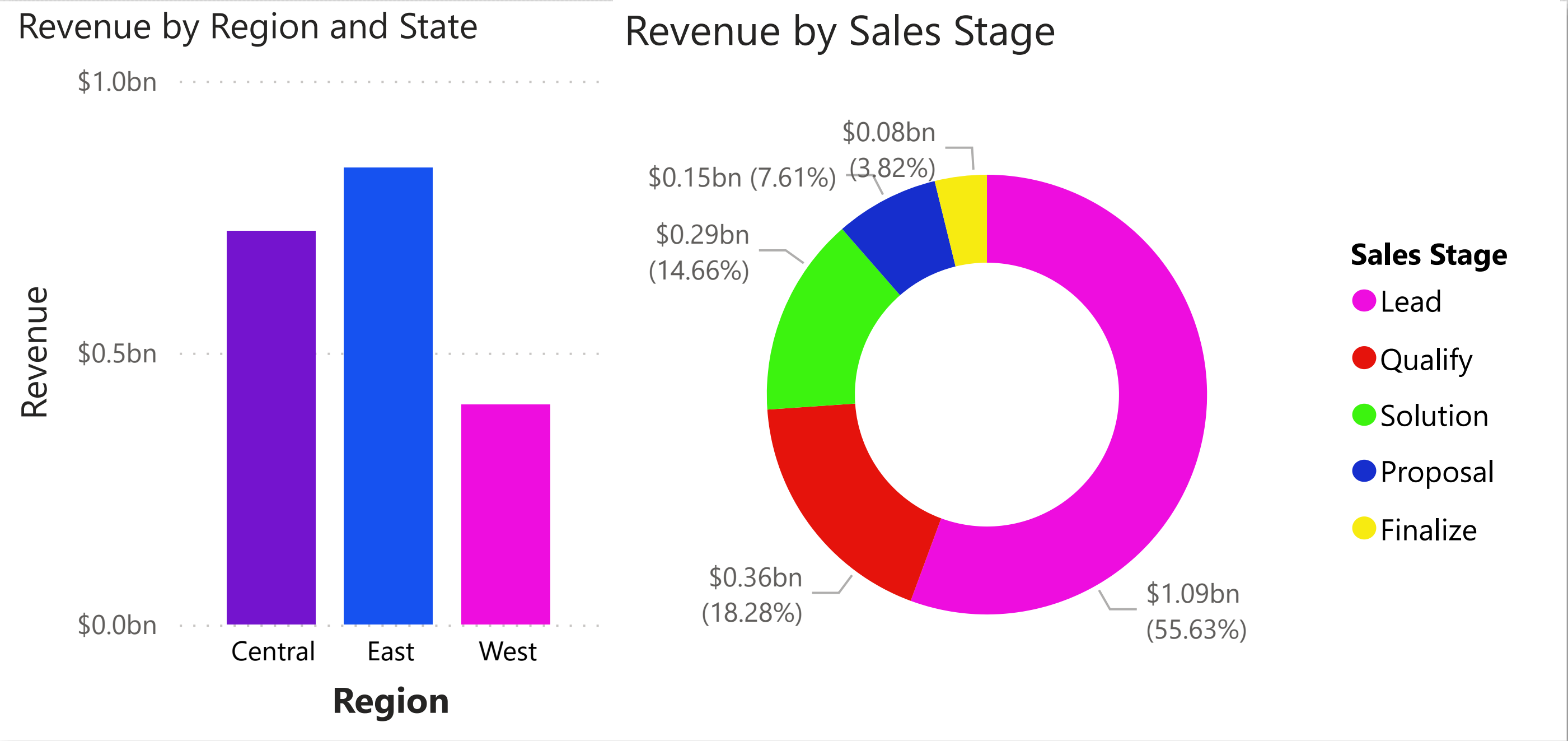
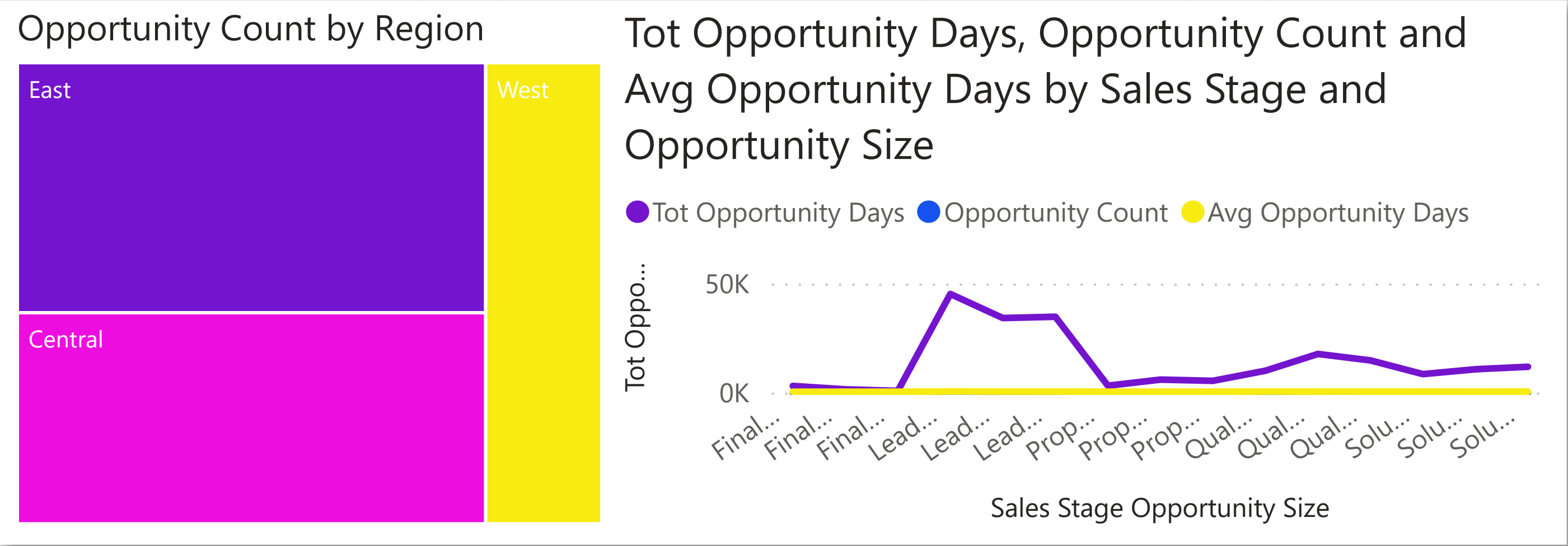
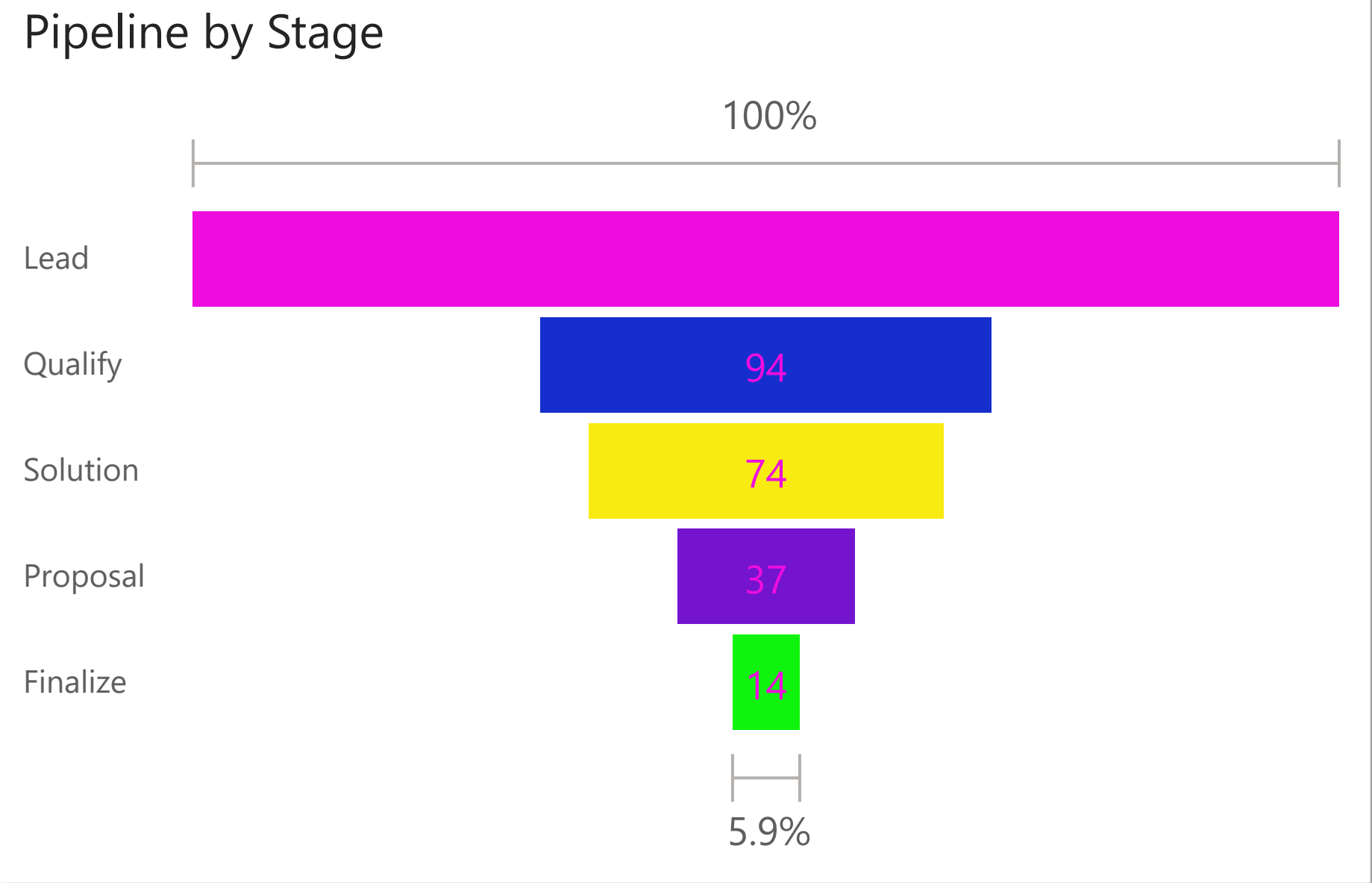
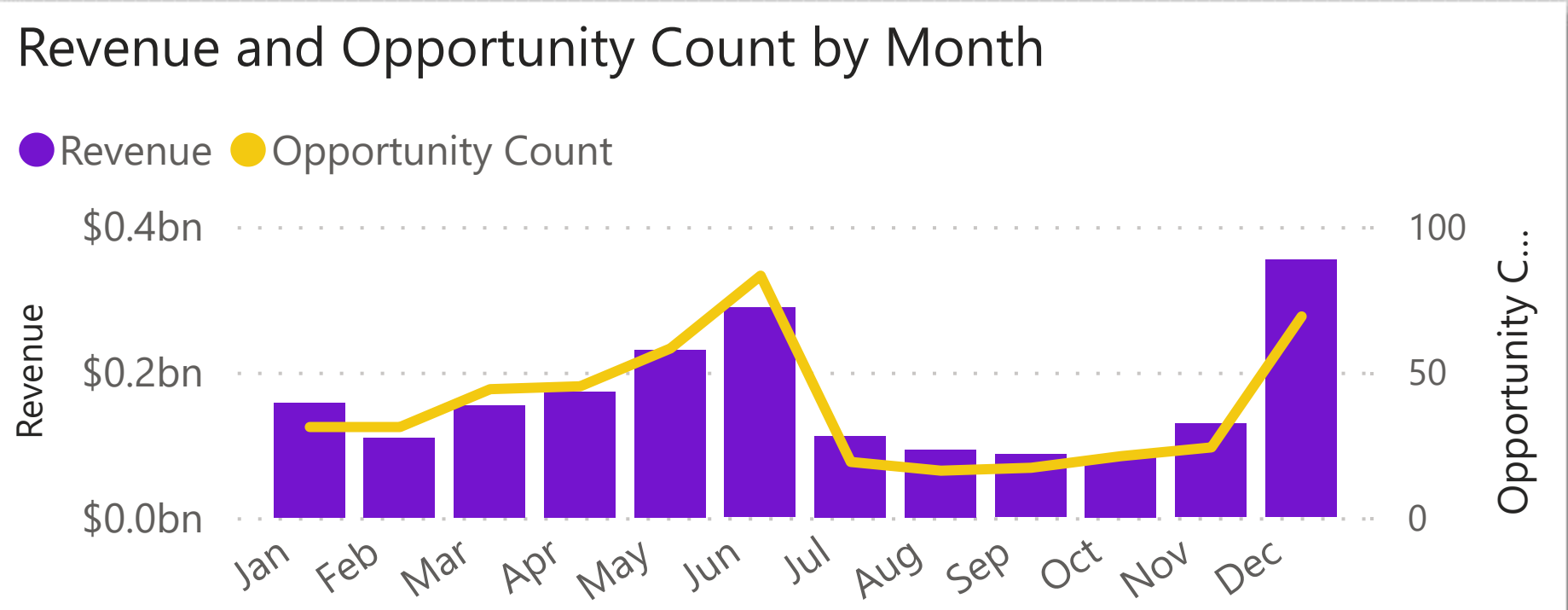



Revenue Opportunities Report
Dashboard





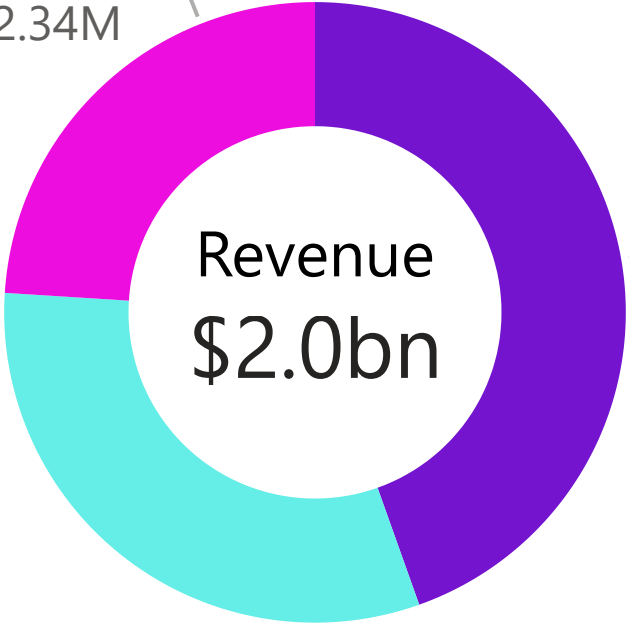
Opportunity Size	Region	Partner	Opportunities	Revenue	Factored Revenue	Avg Revenue
☐ Large	☐ East	biglax	1	\$99,27,599	\$19,85,520	\$99,27,599
		Damlane	1	\$72,05,496	\$7,20,550	\$72,05,496
		Dantech	1	\$1,00,21,946	\$10,02,195	\$1,00,21,946
		Direct	13	\$8,55,37,471	\$2,74,44,705	\$65,79,805.4615
		Free-electronics	1	\$72,36,205	\$28,94,482	\$72,36,205
		Funcane	1	\$59,04,717	\$5,90,472	\$59,04,717
		Hotlane	1	\$71,44,439	\$14,28,888	\$71,44,439
		Ice-find	1	\$61,71,111	\$6,17,111	\$61,71,111
		Jaytam	1	\$60,22,755	\$6,02,276	\$60,22,755
		Joblamcon	6	\$5,16,77,036	\$1,79,52,715	\$86,12,839.3333
		Konkdom	2	\$1,82,11,112	\$27,25,163	\$91,05,556
		Medfax	1	\$70,12,618	\$7,01,262	\$70,12,618
		Quadtex	1	\$91,92,164	\$9,19,216	\$91,92,164
		Quofase	1	\$63,12,394	\$25,24,958	\$63,12,394
		Quotein	1	\$70,27,182	\$7,02,718	\$70,27,182
		Songreen	1	\$82,81,658	\$49,68,995	\$82,81,658
		Sontaxon	23	\$18,94,96,050	\$3,65,36,154	\$82,38,958.6957
		Trioice	1	\$86,40,981	\$17,28,196	\$86,40,981
		Vaiadocon	1	\$74,99,745	\$29,99,898	\$74,99,745
		Vivastreet	2	\$1,60,57,439	\$16,05,744	\$80,28,719.5
		Zaamphase	1	\$90,67,368	\$36,26,947	\$90,67,368
		Total	62	\$48,36,47,486	\$11,42,78,165	\$78,00,765.9032

Revenue by Segment

Small & Medium
\$472.34M

Strategic
\$877.02M

Large \$618.9M



Revenue
\$2.0bn

Revenue and Avg Opportunity Days by State

