

AMERICAN
KEY
RETAILER

\$8.68M

Sum of Total Sales

17M

Sum of Units Sold

3.17M

Sum of Operating Profit

36.31%

Average of Operating Ma...

Quarter

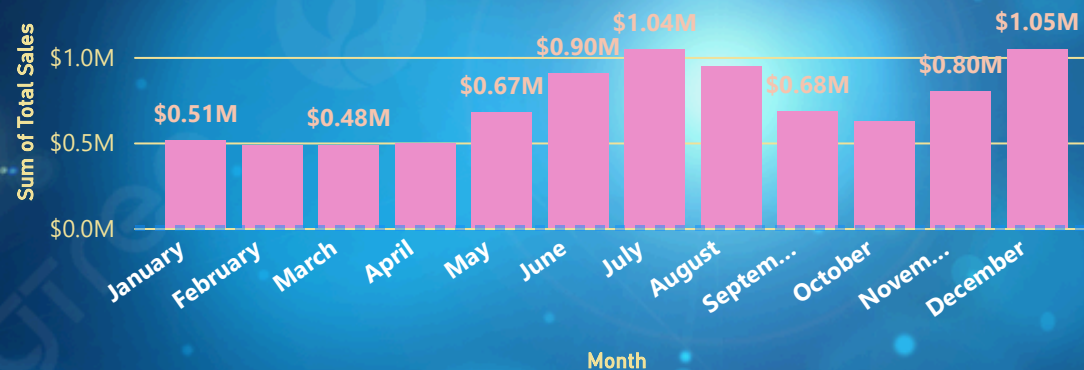
Qtr 1

Qtr 2

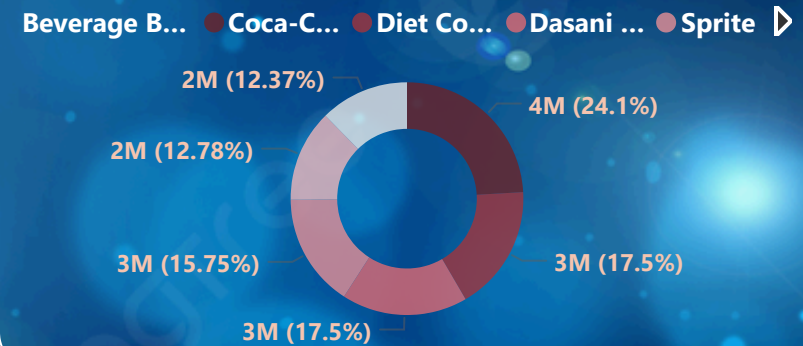
Qtr 3

Qtr 4

Sum of Total Sales by Month



Sum of Units Sold by Beverage Brand and Beverage Brand



Region

Midwest

Northeast

South

Southeast

West

Beverage ...

All

Month

January

Februa...

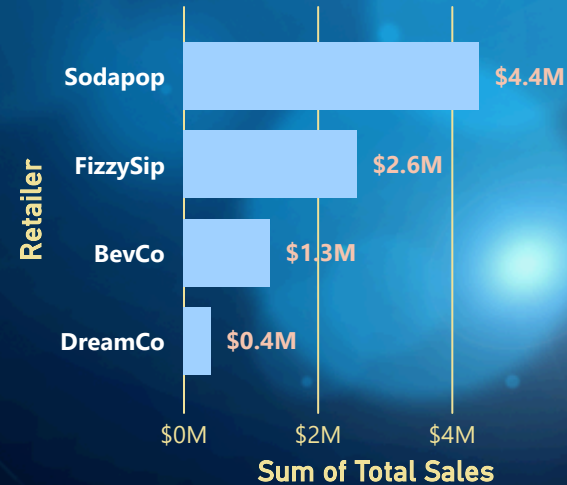
March

April

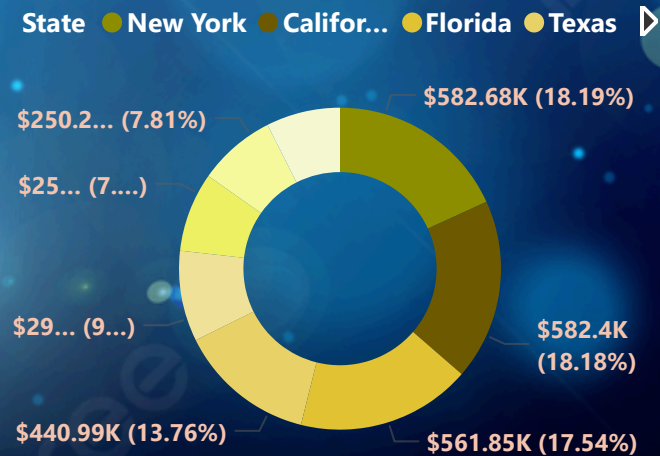
May

June

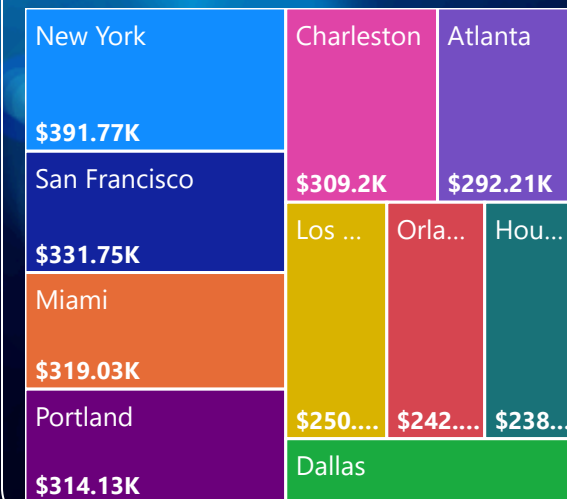
Sum of Total Sales by Retailer



Sum of Total Sales by State



Sum of Total Sales by City



Retailer

BevCo

DreamCo

FizzySip

Sodapop

Sum of Operating Profit by Beverage Brand

Bevera... ● Coca-Cola ● Dasani Water

