

Credit Card Transaction Report

Revenue

Count

Amount

Interest

55.3M

656K

44.5M

7.8M

card_category	Sum of Revenue	Sum of total_trans_amt	Sum of interest_earned
Blue	46139398	36957875	6,495,887.74
Gold	2454072	2024078	373,784.16
Platinum	1135608	953314	161,629.05
Silver	5586332	4586746	812,081.28
Total	55315410	44522013	7,843,382.23

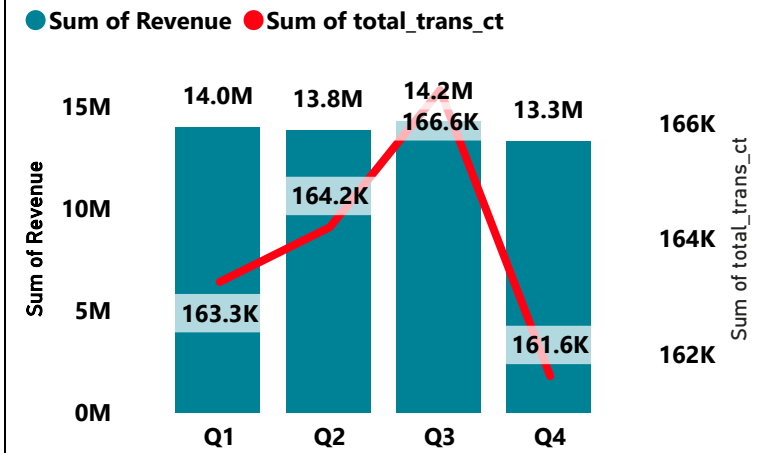
Q2

Q3

Q1

Q4

QTR Revenue & Total Transaction Count



week_start_date

All

F

M

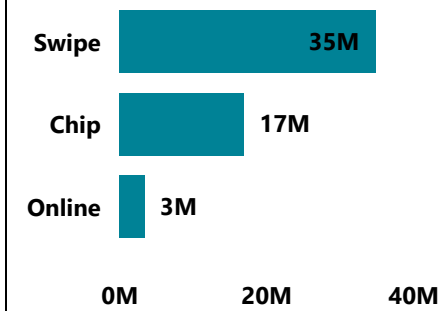
Silver

Blue

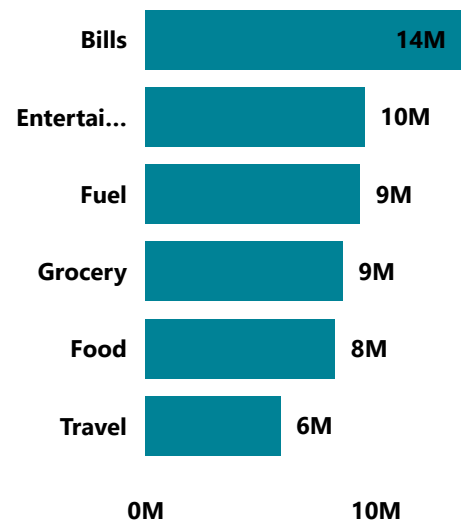
Gold

Platinum

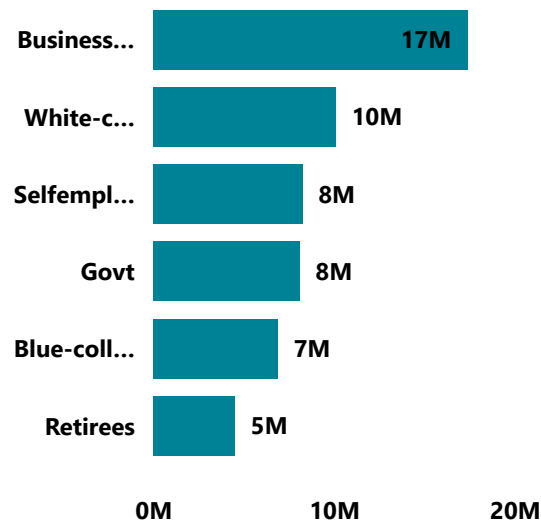
Revenue by Use Chip



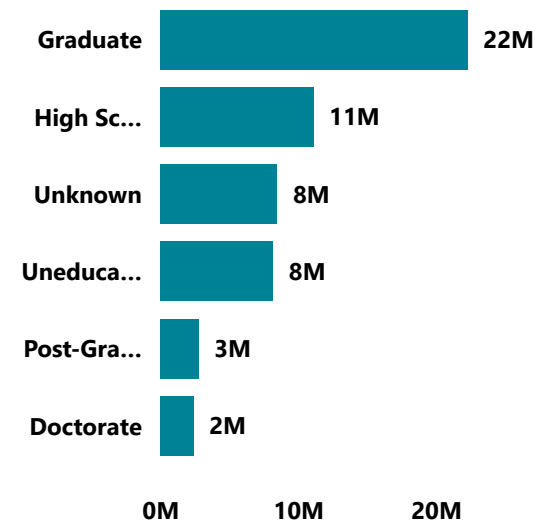
Revenue by Expenditure Type



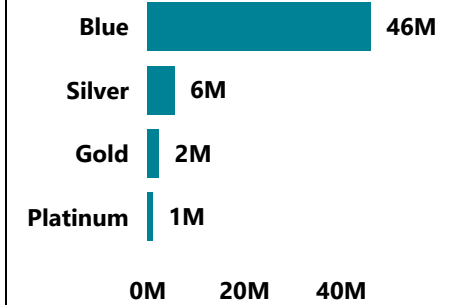
Revenue by Customer Job



Revenue by Education Level

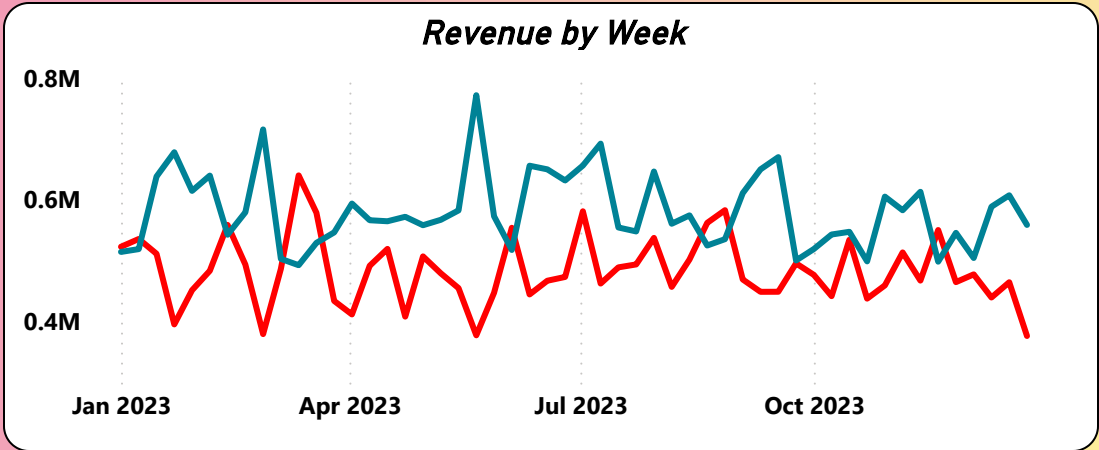


Revenue by Card Category

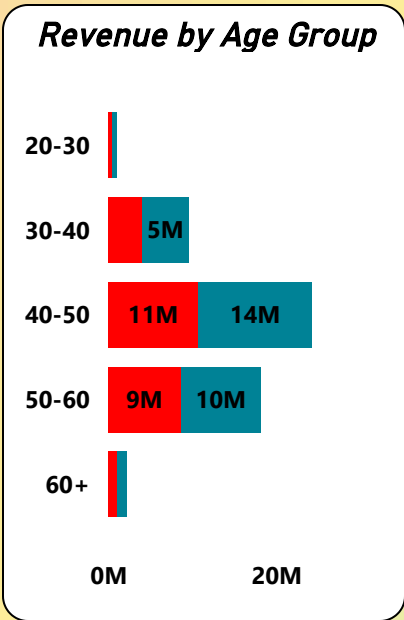


Credit Card Customer Report

Revenue	Total Interest	Income	CSS
55.3M	8M	576M	3.2



Q2	Q3	Q1	Q4
----	----	----	----



M	F
30M	25M

week_start_date

All

Silver	Blue	Gold	Platinum
--------	------	------	----------

customer_job	Sum of Revenue	Sum of interest_earned	Sum of in
Blue-collar	6904279	952,800.57	7226
Businessman	17387832	2,539,390.31	18695
Govt	8111701	1,160,016.37	8877
Retirees	4535184	630,359.24	4867
Selfemployed	8261758	1,119,741.81	7531
Total	55315410	7,843,382.23	57591

