

Insurance Charges Analysis Dashboard

39.21

Average of age

17.76M

Sum of charges


1338

Count of smoker

1465

Sum of children

Count of region by charges



charges

● 1632

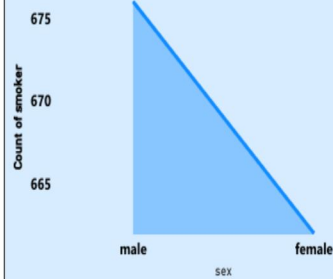
● 11658

● 1136

● 1137

● 1242

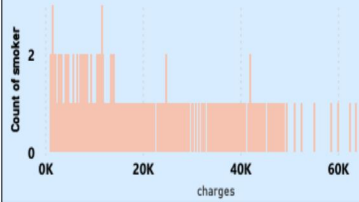
Count of smoker by sex



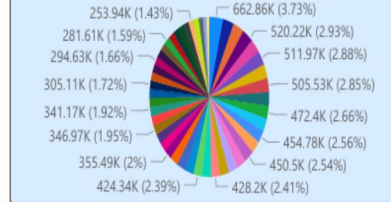
Sum of bmi and Sum of charges



Count of smoker by charges



Sum of charges by age



Insurance Charges Analysis Dashboard

39.21

Average of age

17.76M

Sum of charges

1338

Count of smoker

1465

Sum of children

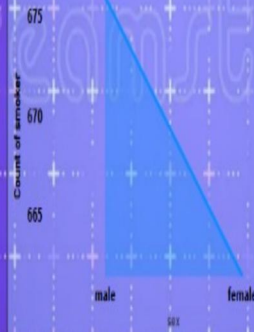
Count of region by charges



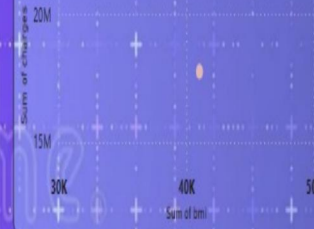
charges

- 1632
- 11658
- 1136
- 1137
- 1242

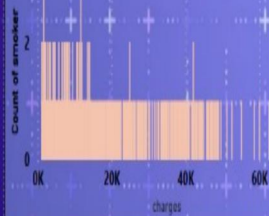
Count of smoker by sex



Sum of bmi and Sum of charges



Count of smoker by charges



Sum of charges by age

