



Pizza Sales Report

Jan 15 to Dec 15

Pizza Category

All

08-01-2015

31-12-2015



801.30K

Total Revenue



38.30

Avg Order Value



49K

Total Pizzas Sold



21K

Total Orders



2.32

Avg Pizzas Per Order

Busiest Days and Times

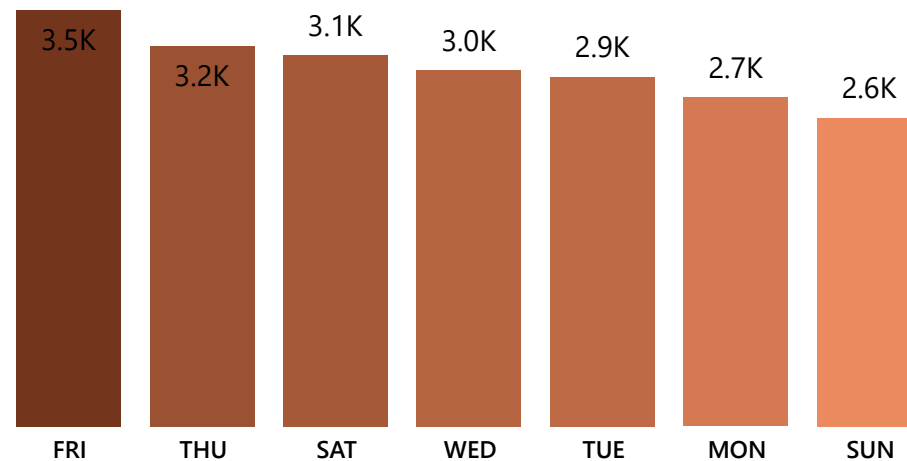
DAYS

Orders are **Highest** on
Weekends, **Friday/Saturday**
Evenings

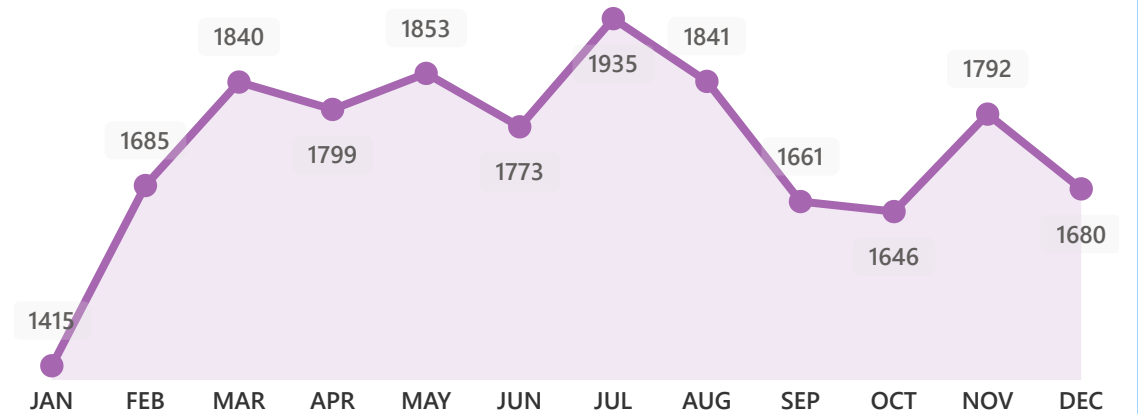
Monthly

there are maximum orders
from month of **July** and
January

Daily Trend for Total Orders



Monthly trend for total orders



Sales Performance

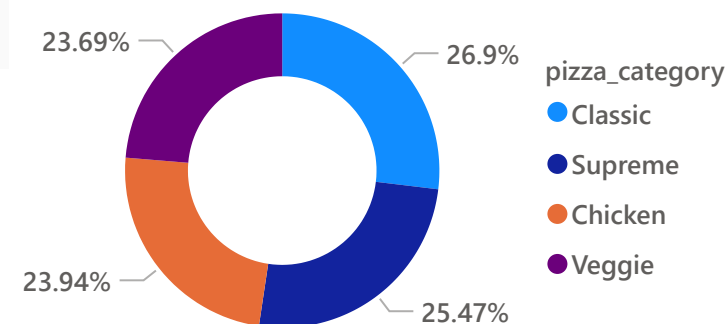
Category

Classic Category Contributes to
Maximum Sales & Total Orders

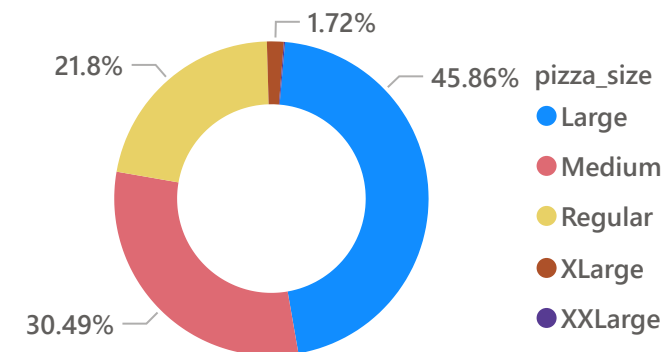
SIZE

Large Size Pizza Contributes to
Maximum Sales

Total Revenue by pizza_category



Total Revenue by pizza_size



Total Pizzas Sold by pizza_category

