

# Credit Card Transaction Report

Week\_Start\_Date

All

F

M

Q4

Q3

Q2

Q1

Silver

Blue

Gold

Platinum

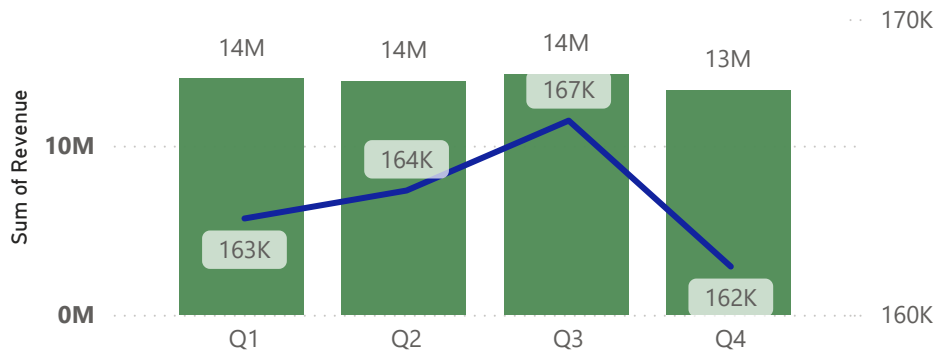
Med

Low

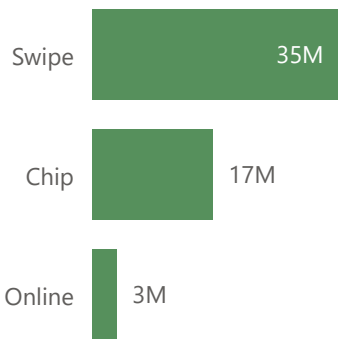
High

QTR Revenue and Total Trans Count

Sum of Revenue Sum of Total\_Trans\_Vol

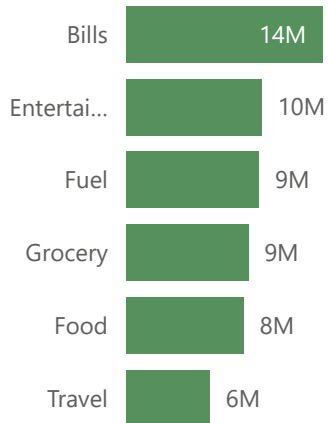


Revenue by Exp Type

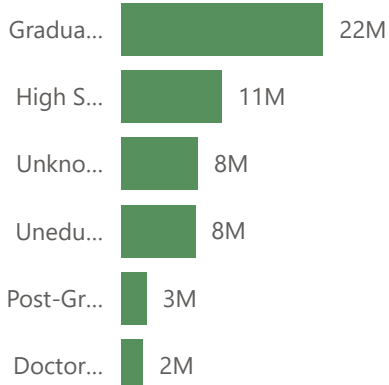


Card_Category	Sum of Revenue	Sum of Total_Trans_Amt	Sum of Interest_Earned
Blue	46139398	36957875	64,95,887.74
Gold	2454072	2024078	3,73,784.16
Platinum	1135608	953314	1,61,629.05
Silver	5586332	4586746	8,12,081.28
Total	55315410	44522013	78,43,382.23

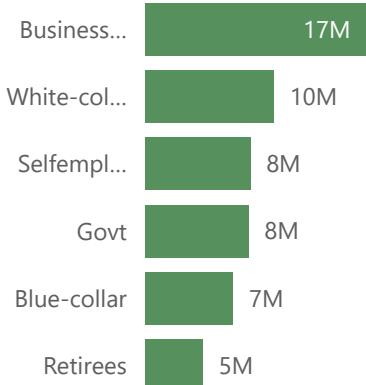
Revenue by Exp Type



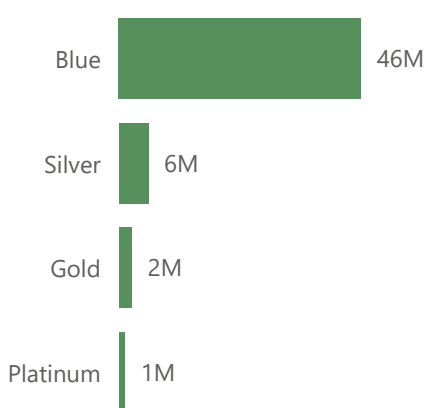
Revenue by Education Type



Revenue by Customer job Type



Revenue by Card Category



Revenue

55M

Count

656K

Amount

45M

Total Interest

7.84M