

Blinkit

India's Last Minute App

FILTER PANEL

Outlet Location Type

All

Outlet Size

All

Item Type

All

CLTR + CLICK TO
CLEAR ALL SLICER

\$1.20M

Total SALE



\$141

AVERAGE SALE



8523

NUMBER OF ITEM



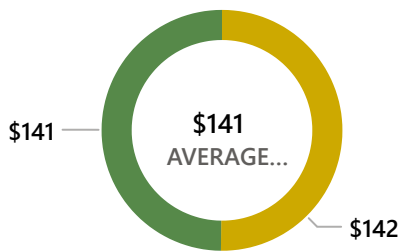
3.9

AVERAGE RATING



FAT CONTENT

Regular Low Fat

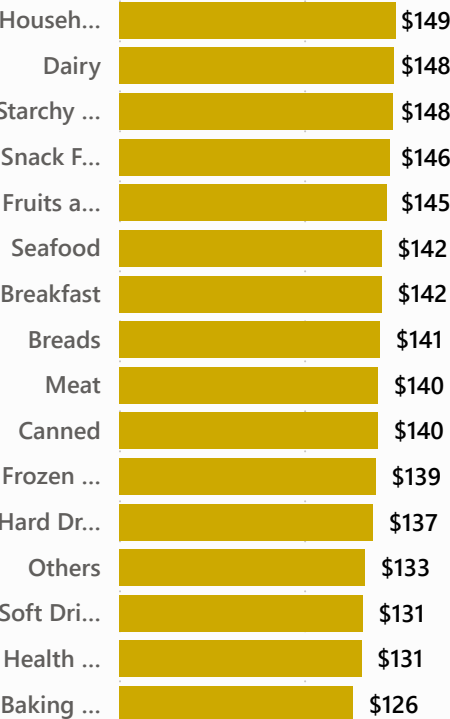


FAT BY OUTLET

Low Fat Regular



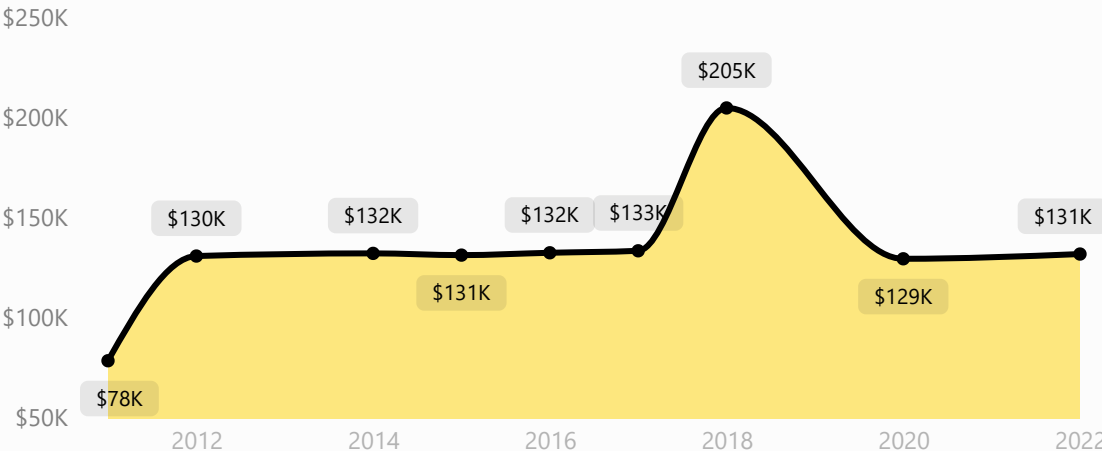
ITEM TYPE



\$0

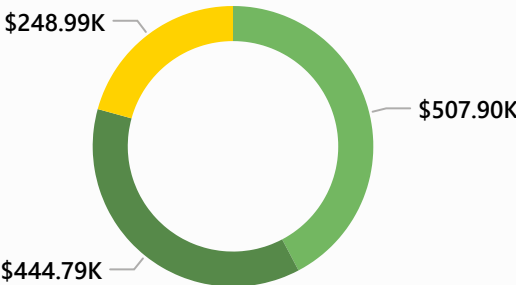
\$100

OUTLET ESTABLISHMENT

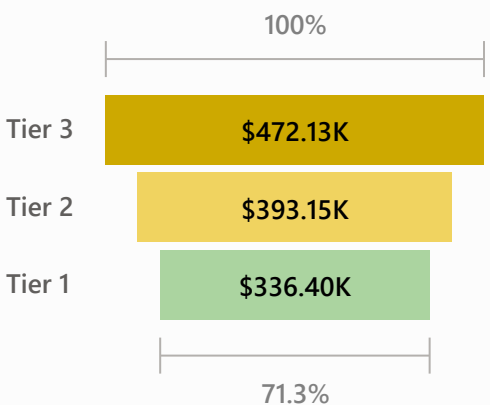


OUTLET SIZE

Medium Small High



OUTLET LOCATION



OUTLET

Outlet Type	TOTAL SALE	NUMBER OF ITEMS	AVERAGE Rating	AVERAGE SALE
Grocery Store	\$151.94K	1083	4	\$140
Supermarket Type1	\$787.55K	5577	4	\$141
Supermarket Type2	\$131.48K	928	4	\$142
Supermarket Type3	\$130.71K	935	4	\$140