

# Personalized Invitation Using Canva- Project Report

## INTRODUCTION:

### 1.1 Overview:

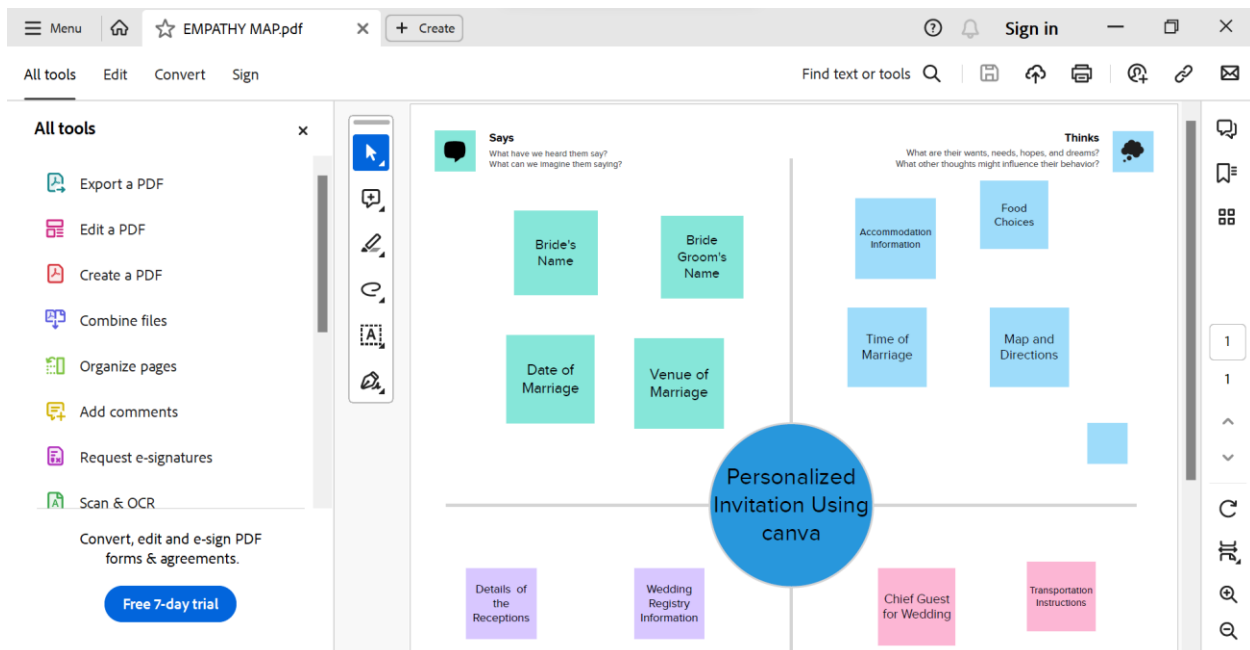
- Personalized invitations created using Canva provide a simple and convenient way to design and customize invitations for various occasions.
- Canva is a popular graphic design tool that offers a wide range of templates, graphics, and customization options to create personalized invitations.

### 1.2 Purpose:

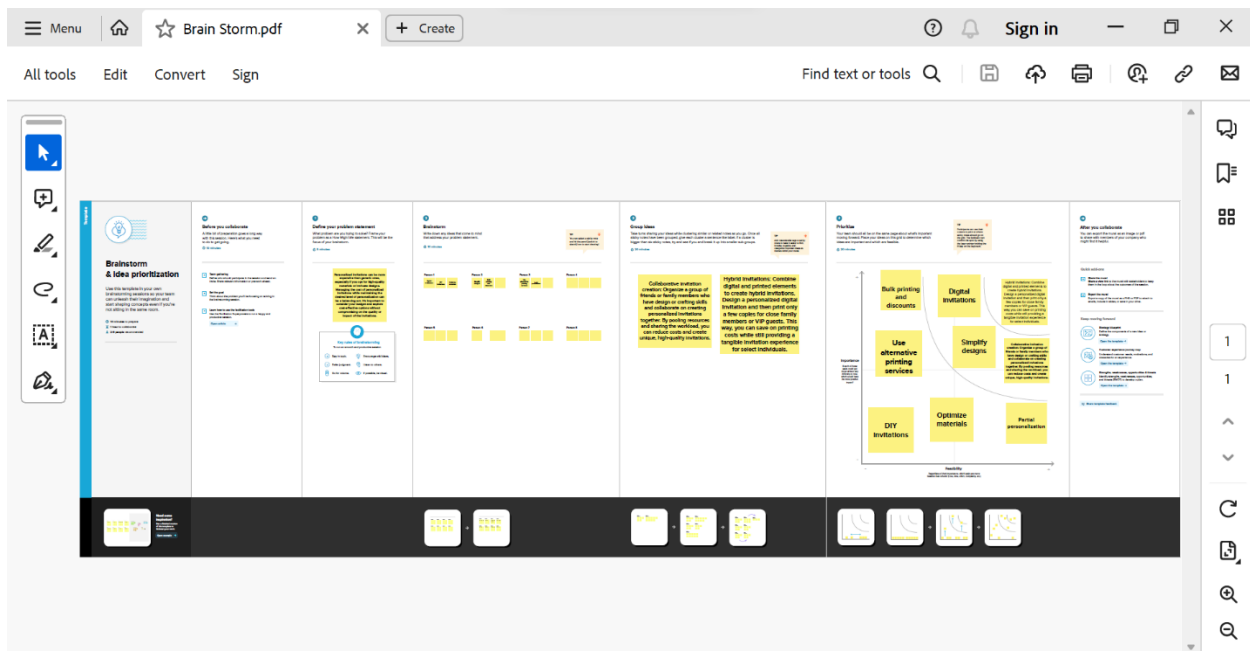
- The project of using Canva to create personalized invitations empowers us to design and customize invitations for various events, both personal and professional.
- It enables us to communicate important event details effectively, showcase our brand identity, and express our creativity through visually appealing designs.

## Problem Definition & Design Thinking:

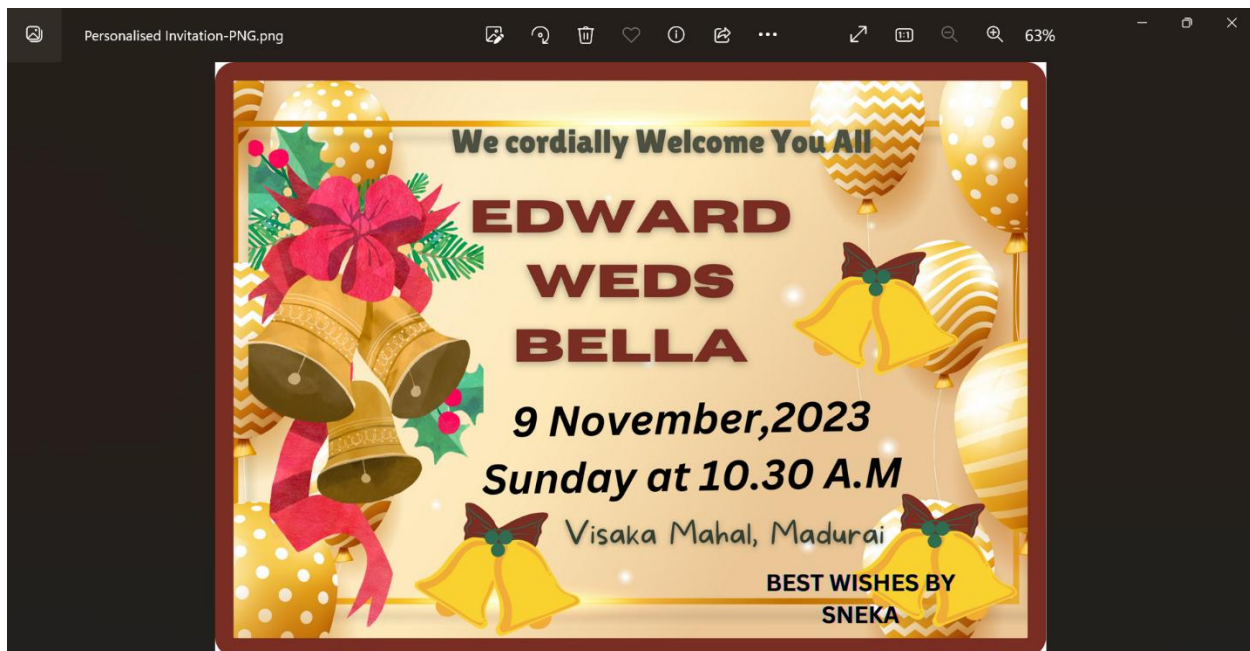
### 2.1 Empathy Map



### 2.2 Ideation & Brainstorming Map



### 3.RESULT:



- The project of creating personalized invitations using Canva provides a user-friendly and accessible platform for designing high-quality, customized invitations.

- It empowers users to save time and resources, while still achieving professional-looking results that effectively communicate event details and reflect their personal or brand identity.

#### **4 ADVANTAGES & DISADVANTAGES:**

##### **Designing invitations using Canva offers several advantages:**

**User-friendly interface:** Canva provides a user-friendly interface that makes it easy for anyone, regardless of their design expertise, to create professional-looking invitations. The drag-and-drop functionality and intuitive design tools allow for a seamless design process.

**Rich selection of design elements:** Canva provides a wide range of design elements, including graphics, illustrations, shapes, icons, and stock photos. These resources enable users to enhance the visual appeal of their invitations and add creative touches that align with the event or their branding.

**Collaboration features:** Canva allows for collaboration among team members or multiple users. This is particularly useful when designing invitations for group events or when seeking feedback and input from others. Users can share their designs, invite others to edit or comment, and work together in real-time.

**Cost-effective solution:** Canva provides a cost-effective solution for designing invitations. The platform offers free access to a wide range of features and design resources. While a premium subscription is available for additional features, many users can create high-quality invitations without incurring any costs.

**Time-saving:** Canva's ready-to-use templates, drag-and-drop functionality, and intuitive design tools significantly reduce the time required to create invitations from scratch. Users can quickly customize and finalize their designs, allowing for efficient invitation creation, especially when time is limited.

**Mobile accessibility:** Canva offers a mobile app, allowing users to design invitations on the go. This accessibility feature is particularly convenient for users who prefer to work on their smartphones or tablets.

**While designing invitations using Canva has several advantages, there are a few potential disadvantages to consider:**

**Limited design flexibility:** While Canva offers a wide range of customization options, including fonts, colors, and images, the design flexibility may be somewhat limited compared to professional graphic design software. Users may encounter constraints in terms of layout options or specific design elements they want to incorporate.

**Template-based designs:** Canva heavily relies on templates as a starting point for designs. While templates can be customized, they may not always provide the level of originality or uniqueness that some users desire. If you're looking for a completely custom design, Canva's template-based approach may not meet your requirements.

**Brand consistency challenges:** While Canva allows users to incorporate branding elements, maintaining strict brand consistency can be challenging. The platform may not offer precise control over design elements, such as exact color matching or advanced typography options, which can impact the visual identity of a brand.

**Limited access to premium features:** While Canva offers many features for free, there is also a premium subscription available that unlocks additional design elements, templates, and functionality. Some advanced features, such as certain stock photos or advanced editing options, may only be accessible with a paid subscription.

## **5. APPLICATIONS:**

**The solution of designing personalized invitations using Canva can be applied to various areas and scenarios, including:**

**Social events:** Canva can be used to create invitations for a wide range of social events, such as birthday parties, weddings, baby showers, engagement parties, anniversary celebrations, and holiday gatherings. The customizable templates and design elements make it easy to match the theme and tone of the event.

**Corporate events:** Canva is suitable for designing invitations for corporate events, including conferences, seminars, workshops, networking events, and company parties. The platform allows for incorporating branding elements, such as logos, colors, and fonts, to maintain consistency with the company's visual identity.

**Non-profit and fundraising events:** Whether it's a charity gala, a fundraising dinner, or a community event, Canva can be utilized to create invitations that effectively communicate the purpose and importance of the event. Customized designs can help generate interest, encourage attendance, and convey the message.

**Educational events:** Canva can be applied to design invitations for educational events, such as workshops, training sessions, webinars, or educational conferences. The platform offers a range of design options to capture the attention of the target audience and provide essential event details.

## **6. CONCLUSION:**

- In conclusion, the project of personalized Invitation using Canva proved to be a successful and efficient approach.
- Canva's user-friendly interface, pre-designed templates, extensive design resources, and customization options provided a convenient platform for creating visually appealing Invitation.
- The project followed a methodology that involved research and analysis, Canva familiarization, concept development, design creation, review and iteration, and final delivery.

- The project's success will depend on the user's specific design needs, preferences, and willingness to explore and utilize the features and resources offered by Canva.
- With its ease of use, customization options, and professional results, Canva can empower users to create visually appealing and personalized invitations that effectively communicate event details and reflect their personal or brand identity.

\*\*\*\*\*