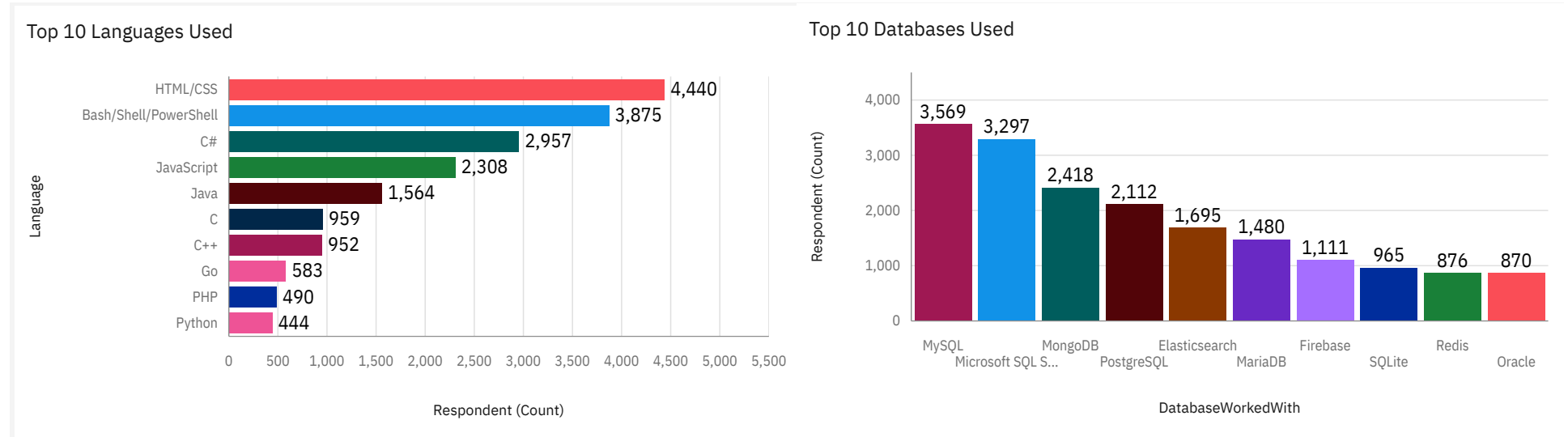


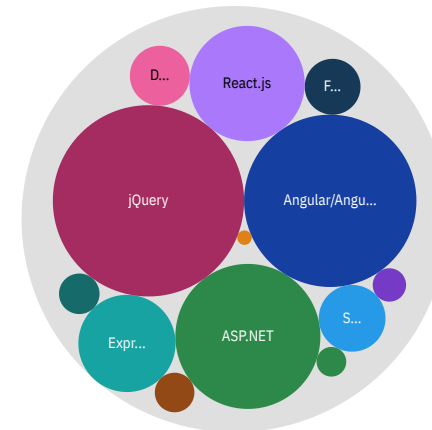
Current Technology Usage



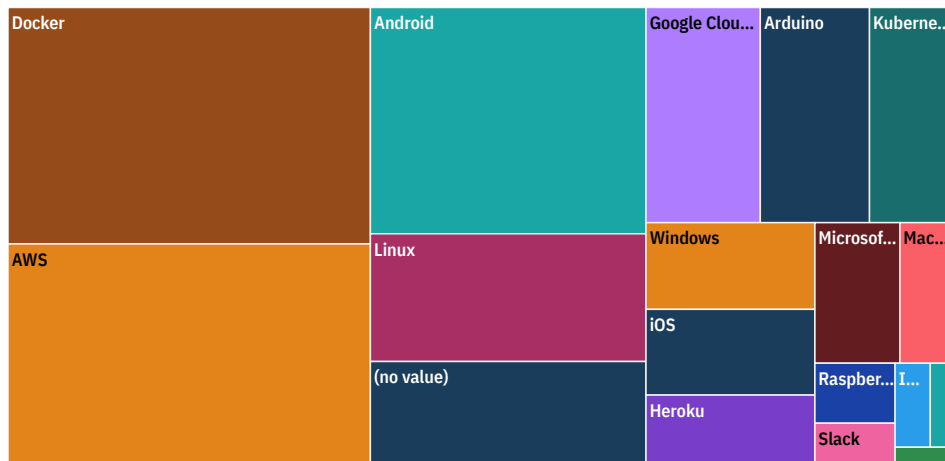
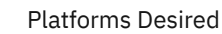
Platforms Used



Top 10 Web Frame Used



Top 10 Languages Desired



Database	Respondent Count
MongoDB	2,760
Elasticsearch	2,350
PostgreSQL	2,340
Microsoft SQL Server	2,081
MySQL	2,013
Firebase	1,344
Redis	1,119
MariaDB	1,079
DynamoDB	886
Cassandra	862

A bubble chart illustrating the popularity of various web frameworks and technologies. The bubbles are arranged in a circular pattern, with React.js being the largest, followed by Angular/AngularJS, ASP.NET, Vue.js, jQuery, Express, S..., Django, and Flask. The bubbles are colored in various shades of purple, blue, green, and pink.

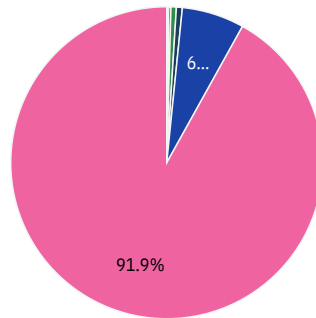
Technology	Relative Popularity (Bubble Size)	Color
React.js	High	Purple
Angular/AngularJS	High	Dark Blue
ASP.NET	Medium-High	Green
Vue.js	Medium	Teal
jQuery	Medium	Pink
Express	Medium	Teal
S...	Small	Light Blue
Django	Small	Pink
Flask	Small	Dark Blue

Demographics

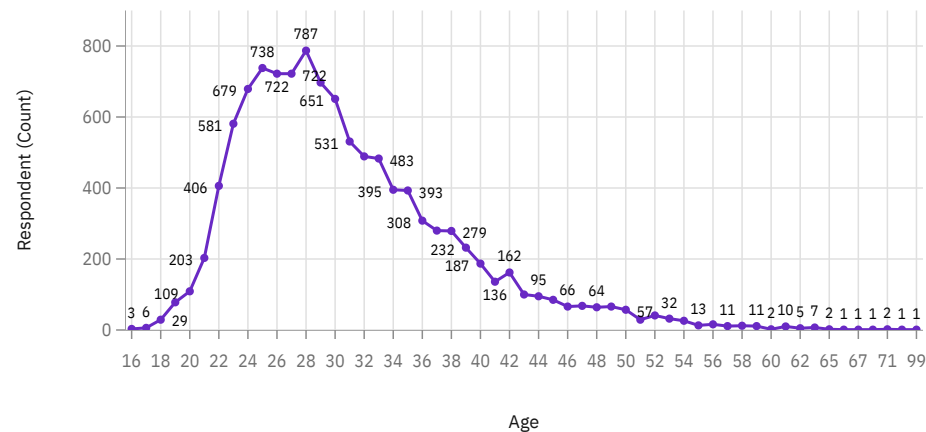
Respondent by Gender

Gender

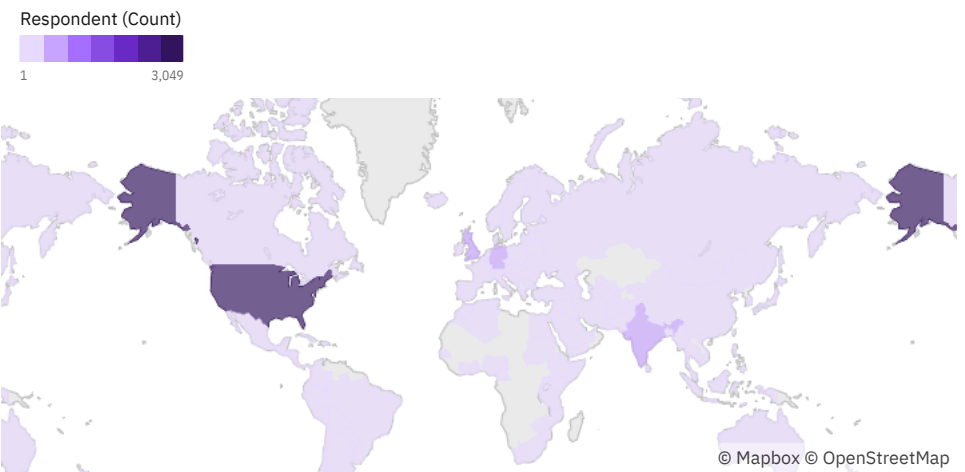
- Woman;Man;Non-binary, genderq...
- Woman;Man
- Woman;Non-binary, genderqueer,...
- Man;Non-binary, genderqueer, or ...
- Non-binary, genderqueer, or gend...
- (no value)
- Woman
- Man



Respondent by Age



Respondent for Country regions



Respondent by Gender and Education Level

