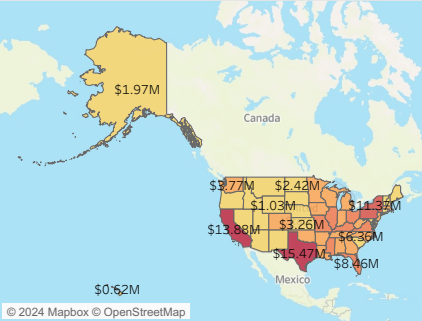
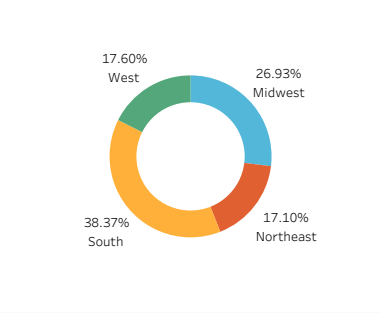


Consumer Data Analysis Dashboard : Europe (2020-2021)

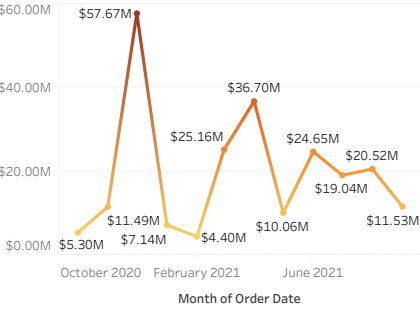
Revenue by State



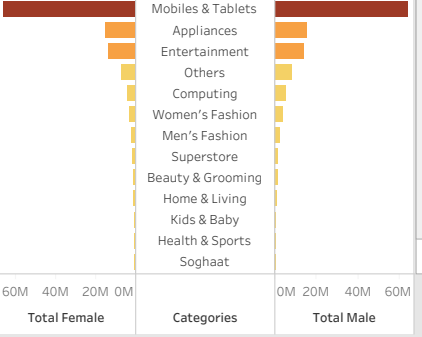
Revenue per Region



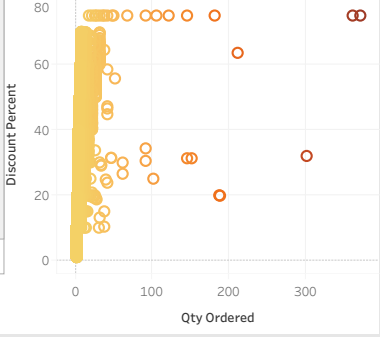
Revenue by Month-Year



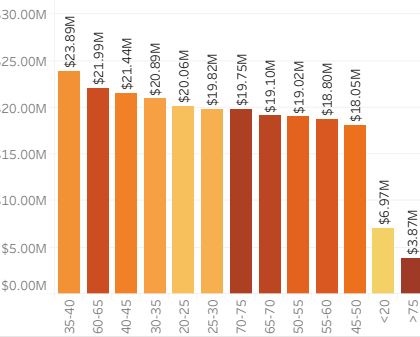
Revenue per Gender-Category



Discount by Order



Revenue by Age



Qty Ordered
1.0 371.0

Total Male
19,382 63,845,135

Total Female
13,035 66,266,859

Region
Midwest
Northeast
South
West

% of Total Total
100.00%

Total
\$0.31M \$15.47M

Age (bin)
35-40
60-65
40-45
30-35
20-25
25-30
70-75
65-70
50-55
55-60
45-50
<20
>75