

Super Store Sales Dashboard

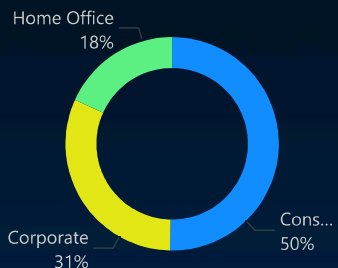
Central

East

South

West

Sum of Sales by Segment



Sales
450.2K

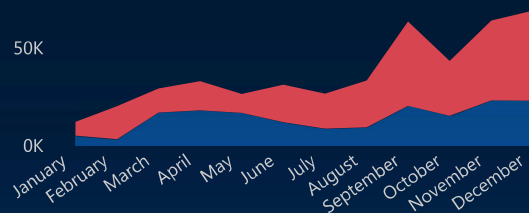
profit
53K

Order
6251


Ship Days
4

Monthly sales by YoY

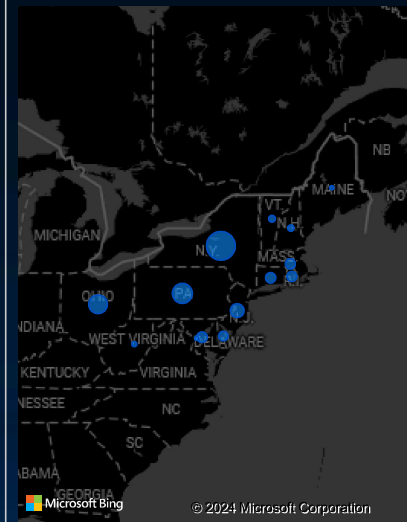
Year ● 2019 ● 2020



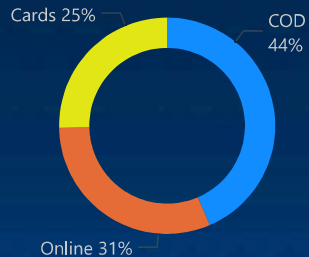
Sales by ShipMode



Profit & Sales by State

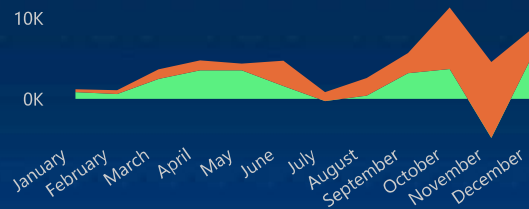


Sum of Sales by Payment Mode

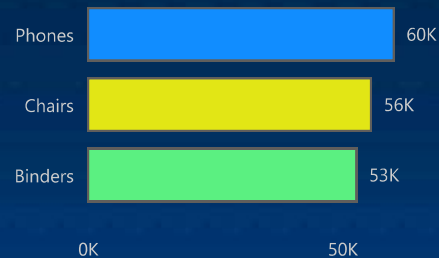


Monthly Profits by YoY

Year ● 2019 ● 2020



Sales by SubCategory



Sales by Category

