

RETAIL SALES
ANALYSIS

883K

Sum of Total Sales

2M

Sum of Units Sold

883K

Sum of Total Sales

103.75

Sum of Price per Unit

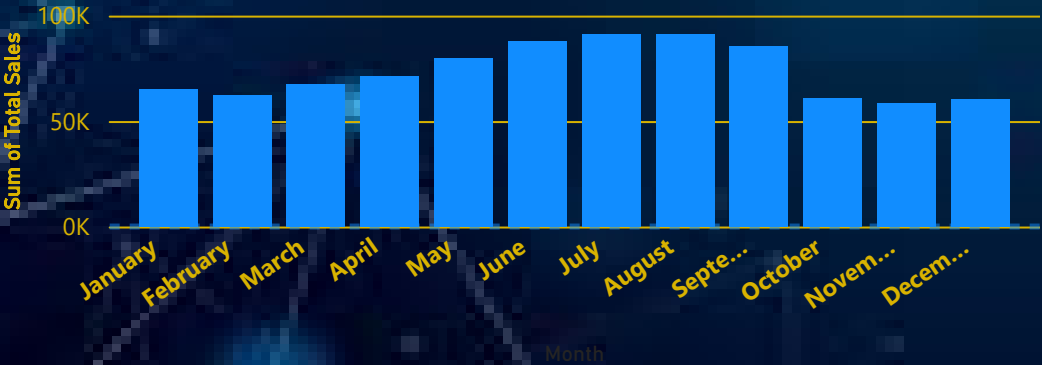
Quarter

Qtr 1	Qtr 3
Qtr 2	Qtr 4

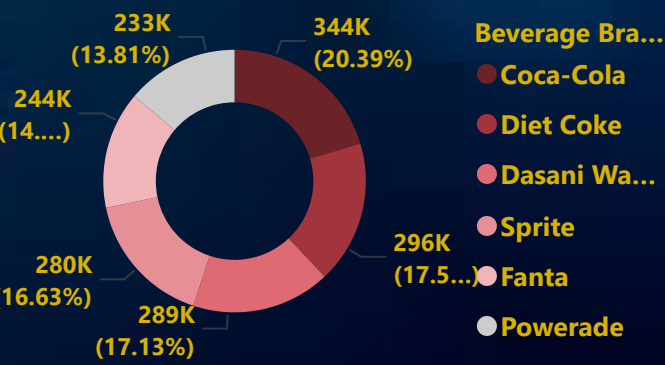
Month

January
February
March
April
May
June
July
August

Sum of Total Sales by Month




Sum of Units Sold by Beverage Brand



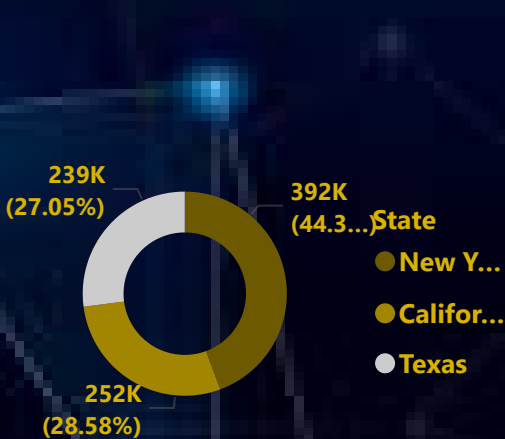
Region

Northeast
South
West


Sum of Total Sales by Retailer



Sum of Total Sales by State



Sum of Units Sold by City



Beverage Brand

All

Retailer

BevCo
FizzySip
Sodapop