

Year, Month, Day

All

hotel

All

country

All

10.23M

Revenue

104.44

Average of adr

367.94K


total nights

0.26

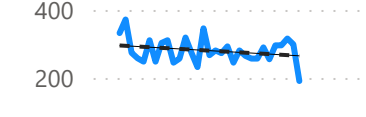

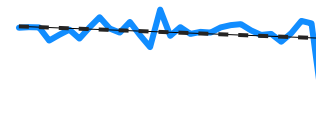
Avg of discount

8.69K

required\_car\_parking\_spaces

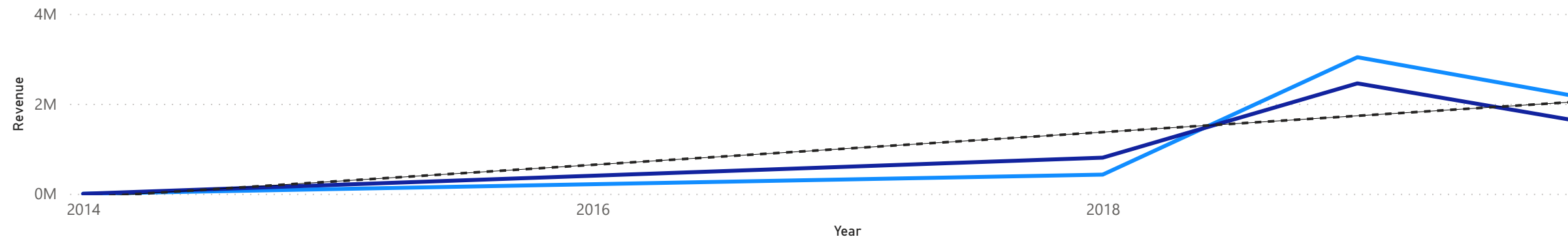


total nights



## Revenue by Year and hotel

hotel ● City Hotel ● Resort Hotel



Year	Parking Percentage	required_car_parking_spaces	Revenue
2014	0.00	0.00	276.32
City Hotel	0.00	0.00	276.32
Resort Hotel	0.00	0.00	0.00
2018	2.49	1,283.00	12,28,662.34
City Hotel	0.95	185.00	4,25,842.50
Resort Hotel	3.43	1,098.00	8,02,819.84
2019	2.50	5,161.00	54,90,161.46
2020	2.05	2,248.00	35,12,222.13
Total	2.36	8,692.00	1,02,31,322.24

## Revenue by hotel

