




Sales Insights





Sales Dashboard



984.81M

Revenue

2M

Sales Qty

2017

2018

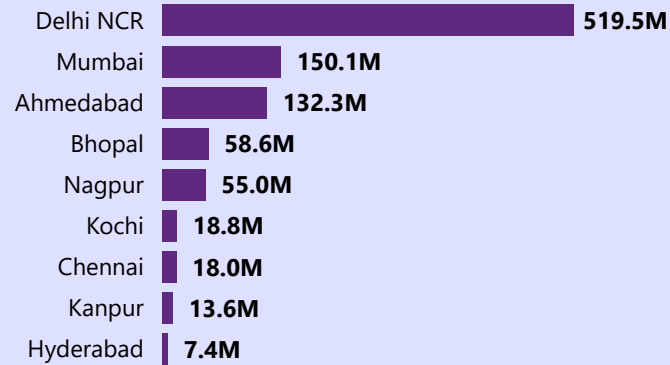
2019

2020

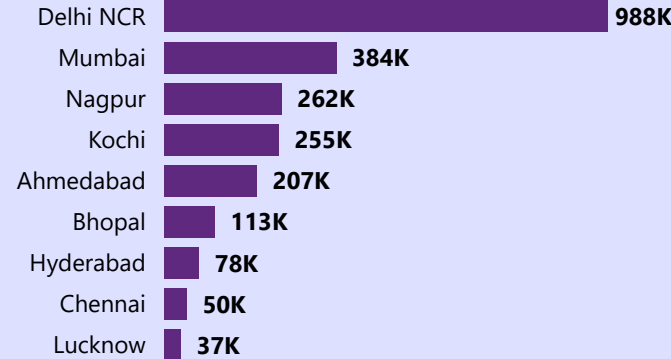
All




Revenue By Markets



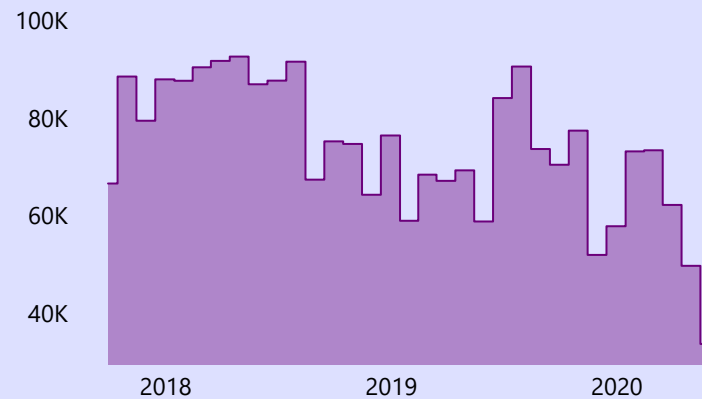
Sales Qty by Markets



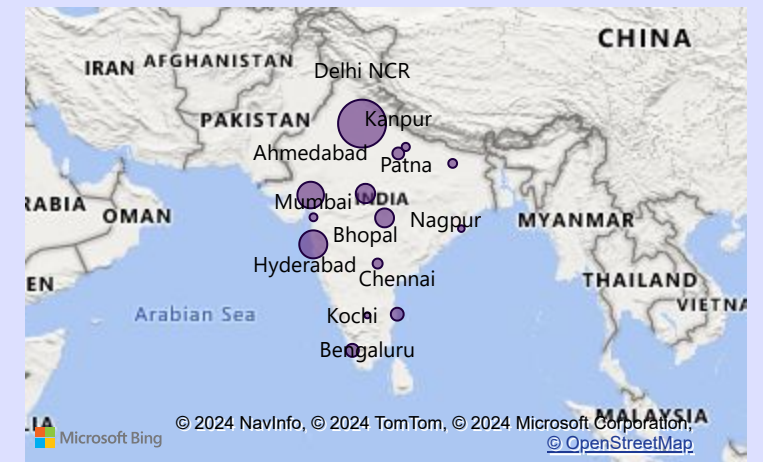
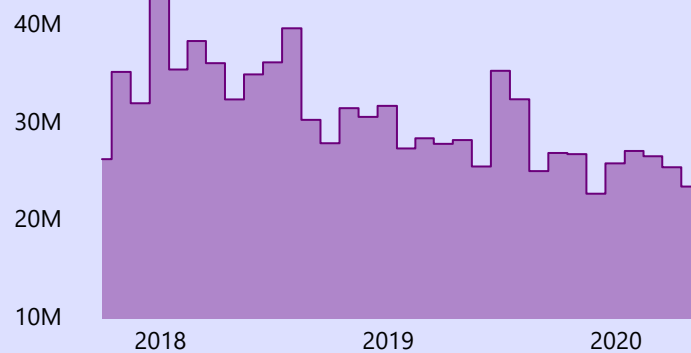
Top 5 Products



Sales Qty Trends



Revenue Trends





Customer Dashboard



984.81M

Revenue

2M

Sales Qty

2017

2018

2019

2020

All



Customer Name

Sales Qty

Electricalsara Stores

Premium Stores

Surge Stores

Excel Stores

Surface Stores

Nixon

Epic Stores

Total

2M

Customer Name

Revenue

Electricalsara Stores

Electricalslytical

Excel Stores

Premium Stores

Nixon

Info Stores

Control

Total

984.81M

Top 5 Customers

Electricalsara Stores

413.33M

Electricalslytical

49.64M

Excel Stores

49.12M

Premium Stores

44.91M

Nixon

43.89M

Sales Qty Trends

100K

80K

60K

40K

2018

2019

2020

Revenue Trends

40M

30M

20M

10M

2018

2019

2020

