

BANK LOAN REPORT | SUMMARY



Summary

Overview

Details

State

All

Purpose

All

Grade

All

Total Loan Application

38.6K

MTD

4.3K

MoM

6.91%

Total Funded

\$435.8M

MTD

\$54.0M

MoM

13.04%

Total Received

\$473.1M

MTD

\$58.1M

MoM

15.84%

Average Interest Rate

12.05%

MTD

12.36%

MoM

3.47%

Average DTI

13.33%

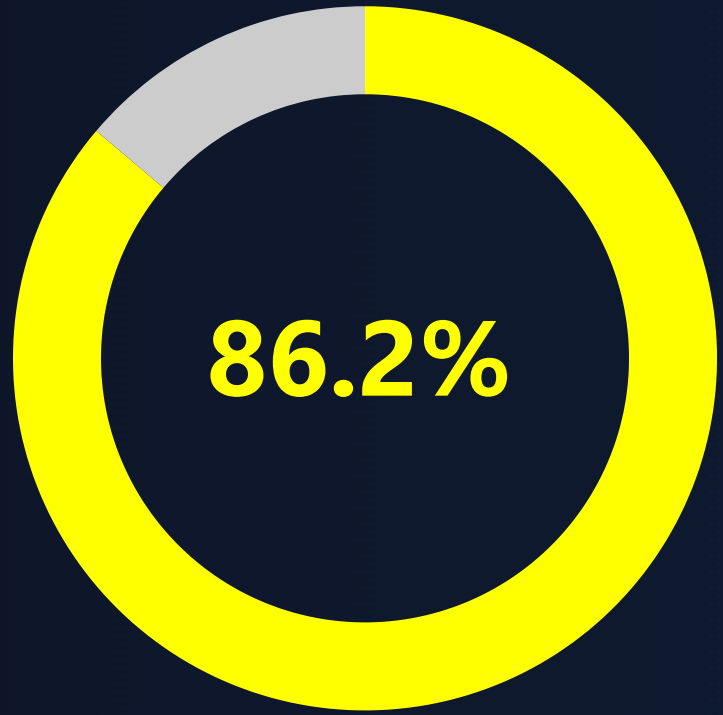
MTD

13.67%

MoM

2.73%

GOOD LOAN ISSUED



Good Loan Application

33.2K

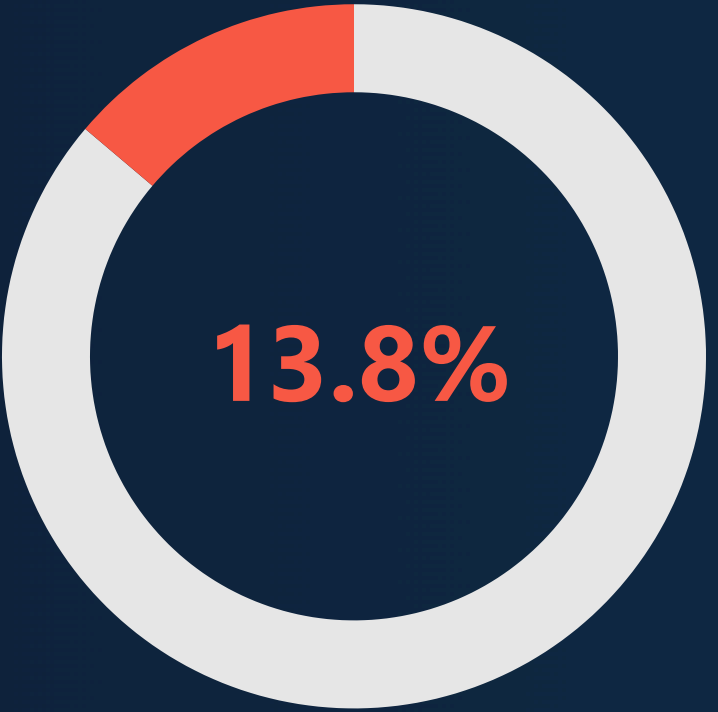
Good Loan Funded

\$370.2M

Good Loan Received

\$435.8M

BAD LOAN ISSUED



Bad Loan Application

5.3K

Bad Loan Funded

\$65.5M

Bad Loan Received

\$37.3M

LOAN STATUS

Loan Status	Total Loan Application	Total Funded	MTD Total Funded	Total Received	MTD Total Received	Average Interest Rate	Average DTI
Fully Paid	32145	\$351,358,350	\$41,302,025	\$411,586,256	\$47,815,851	11.64%	13.17%
Current	1098	\$18,866,500	\$3,946,625	\$24,199,914	\$4,934,318	15.10%	14.72%
Charged Off	5333	\$65,532,225	\$8,732,775	\$37,284,763	\$5,324,211	13.88%	14.00%
Total	38576	\$435,757,075	\$53,981,425	\$473,070,933	\$58,074,380	12.05%	13.33%

BANK LOAN REPORT | OVERVIEW



Summary

Overview

Details

Measure

Total Received

Loan Type

All

State

All

Grade

All

Total Loan Application

38.6K

MTD

4.3K

MoM

6.91%

Total Funded

\$435.8M

MTD

\$54.0M

MoM

13.04%

Total Received

\$473.1M

MTD

\$58.1M

MoM

15.84%

Average Interest Rate

12.05%

MTD

12.36%

MoM

3.47%

Average DTI

13.33%

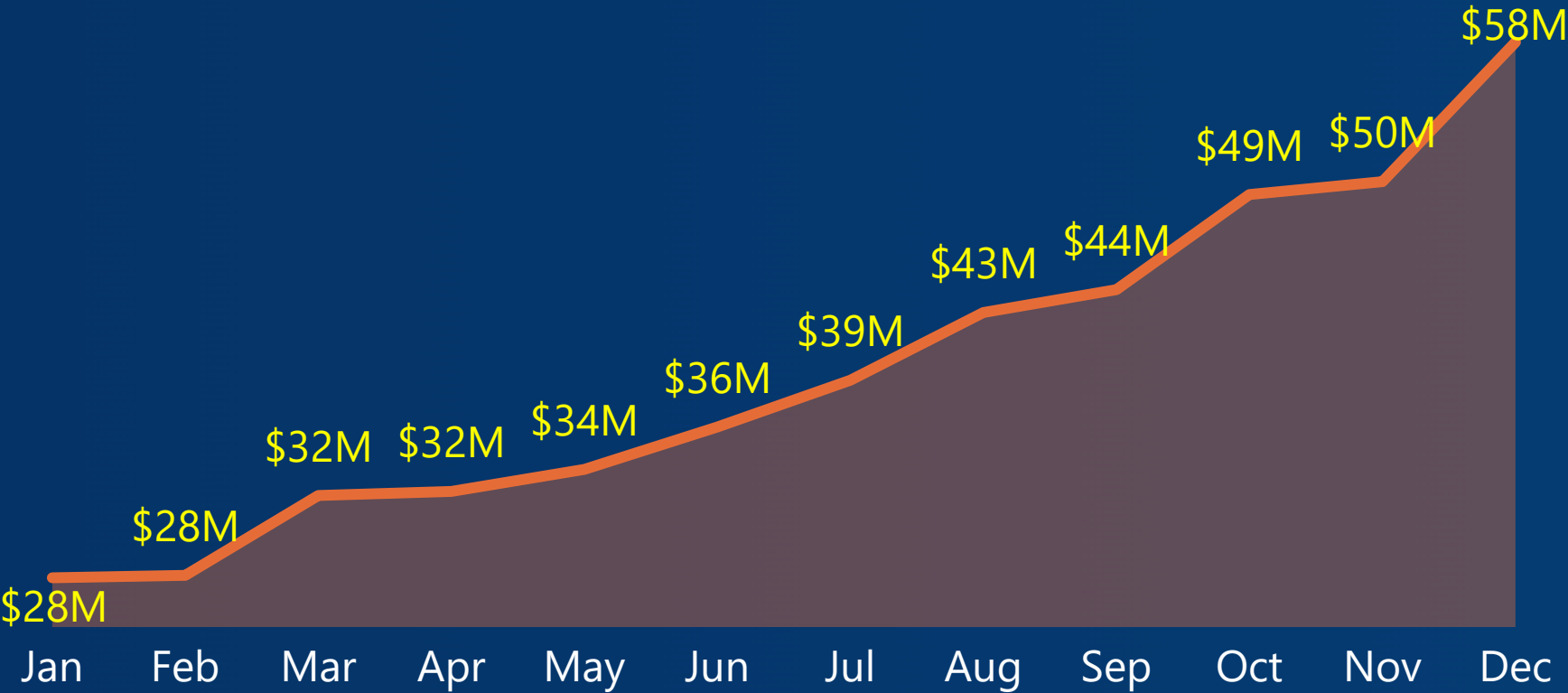
MTD

13.67%

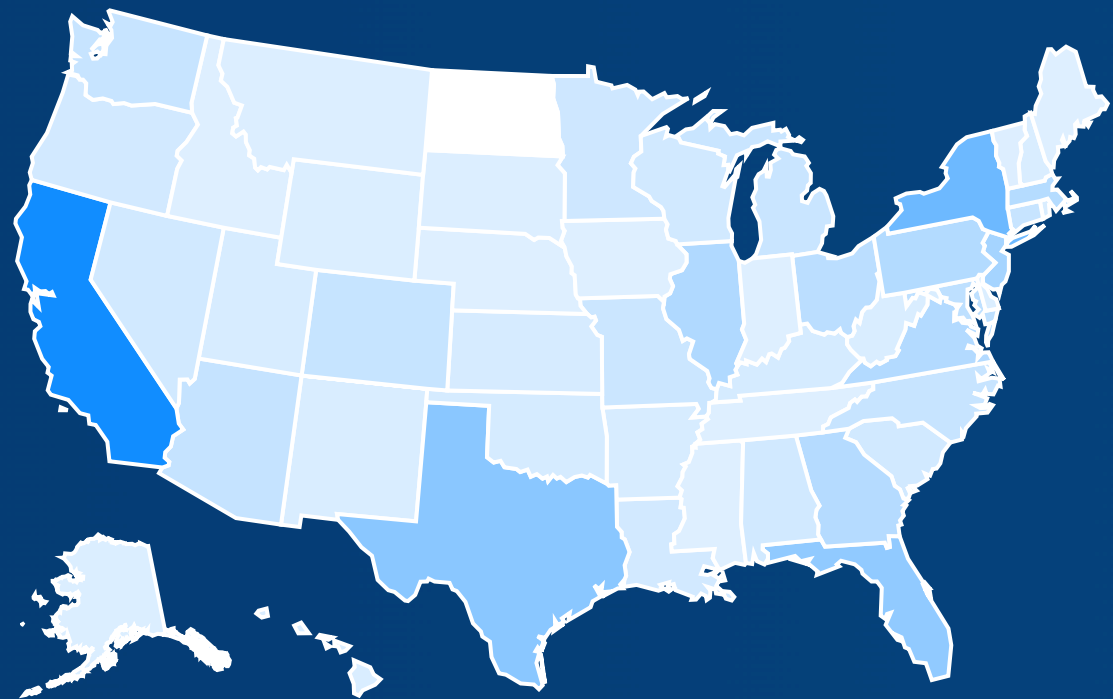
MoM

2.73%

Total Received by Month

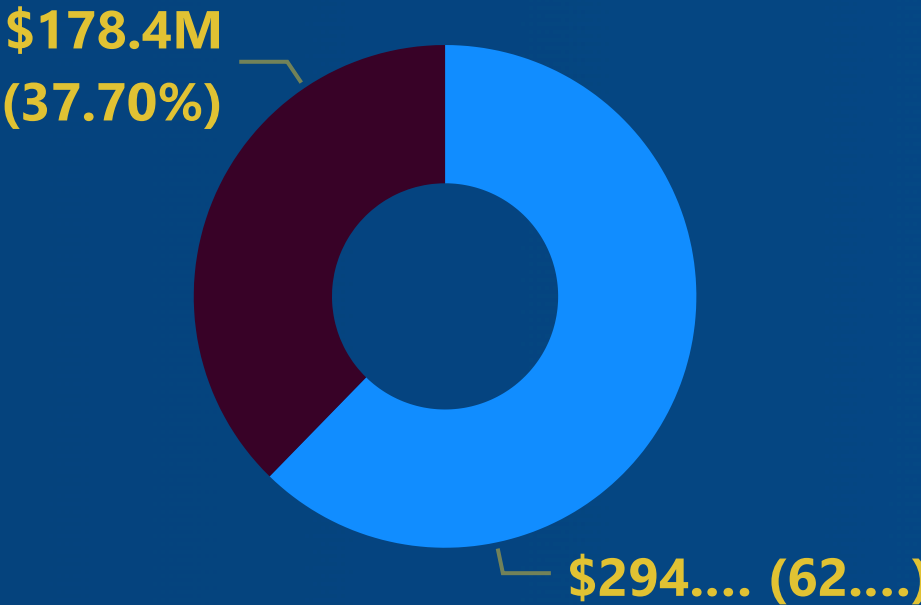


Total Received by State



Total Received by Term

36 months 60 months




Total Received by Employee Length



Total Received by Purpose



Total Received by Home Ownership



BANK LOAN REPORT | DETAILS



Summary

Overview

Details

Total Loan Application

38.6K

MTD

4.3K

MoM

6.91%

Total Funded

\$435.8M

MTD

\$54.0M

MoM

13.04%

Total Received

\$473.1M

MTD

\$58.1M

MoM

15.84%

Average Interest Rate

12.05%

MTD

12.36%

MoM

3.47%

Average DTI

13.33%

MTD

13.67%

MoM

2.73%

ID	Purpose	Home Ownership	Grade	Sub Grade	Issue Date	Total Funded	Interest Rate	Installment	Total Received
1068350	car	MORTGAGE	A	A1	Friday, January 01, 2021	\$3,500	0.06	106.53	\$3,835
472636	car	MORTGAGE	A	A1	Sunday, January 10, 2021	\$8,000	0.07	247.20	\$8,900
1307143	car	MORTGAGE	A	A1	Monday, January 11, 2021	\$12,800	0.11	386.05	\$13,817
4023824	car	MORTGAGE	A	A1	Thursday, February 11, 2021	\$35,525	0.33	1,071.45	\$38,155
388170	car	MORTGAGE	A	A1	Tuesday, March 09, 2021	\$12,000	0.07	372.55	\$13,412
2776461	car	MORTGAGE	A	A1	Thursday, March 11, 2021	\$25,700	0.22	775.12	\$27,350
779719	car	MORTGAGE	A	A1	Friday, April 09, 2021	\$25,500	0.15	791.67	\$21,394
1458372	car	MORTGAGE	A	A1	Sunday, April 11, 2021	\$8,600	0.11	259.38	\$9,107
3031578	car	MORTGAGE	A	A1	Tuesday, May 11, 2021	\$16,600	0.22	500.66	\$17,855
484323	car	MORTGAGE	A	A1	Thursday, June 10, 2021	\$4,800	0.06	146.88	\$5,288
3925865	car	MORTGAGE	A	A1	Friday, June 11, 2021	\$18,850	0.27	568.52	\$19,993
540829	car	MORTGAGE	A	A1	Saturday, July 10, 2021	\$3,500	0.06	107.10	\$3,856
4055008	car	MORTGAGE	A	A1	Sunday, July 11, 2021	\$28,500	0.27	850.56	\$29,455