

BiServer10.vi

C:\USR\1k5\22-23\KSI\IT922\P\TCP\BiServer10.vi

Last modified on 08.10.2010 at 11:20

Printed on 17.12.2022 at 07:22

## Connector Pane

### BiServer10.vi

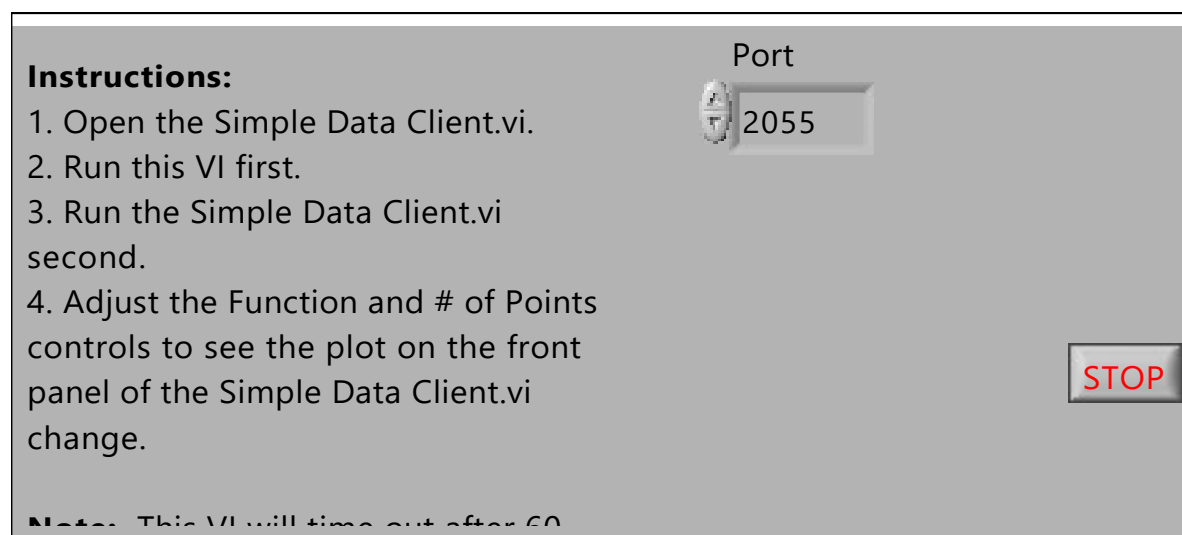


Demonstrates how to set up a basic TCP connection, send data to the specified port once a connection has been established, and terminate the connection once the data has been sent. This VI is designed to stop if the TCP connection is terminated.

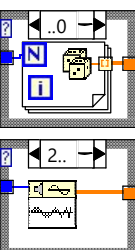
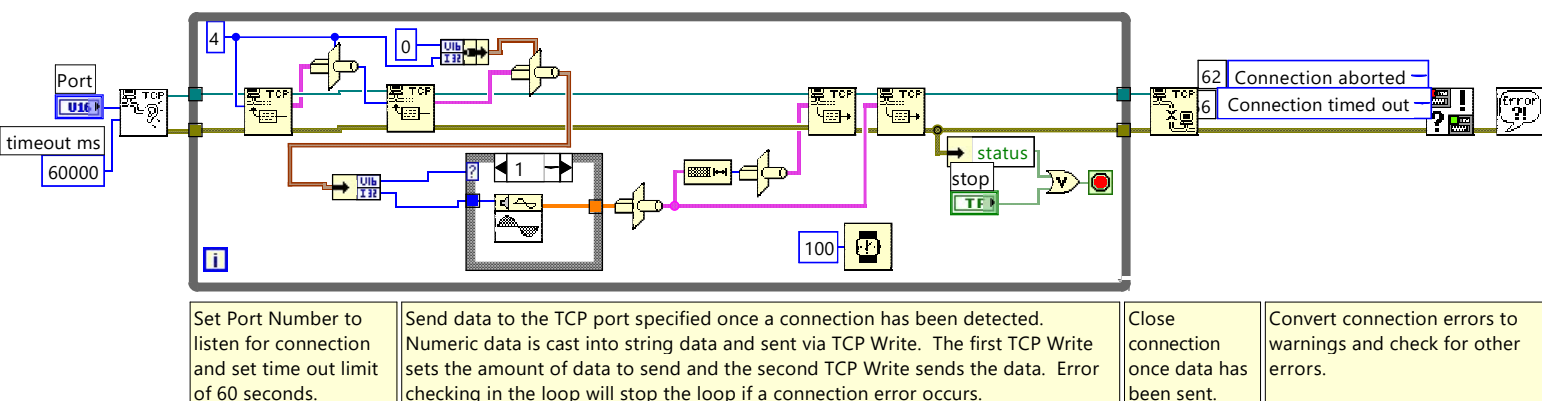
The data sent in this example is an array consisting of one of three user selectable waveforms.

**Note:** Requires the Simple Data Client.vi located in the same library as this VI.

## Front Panel



## Block Diagram





BiServer10.vi

C:\USR\1k5\22-23\KSI\IT922\P\TCP\BiServer10.vi

Last modified on 08.10.2010 at 11:20

Printed on 17.12.2022 at 07:22

---