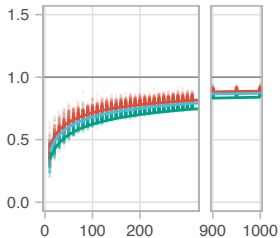
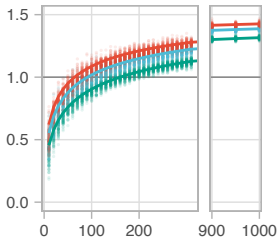


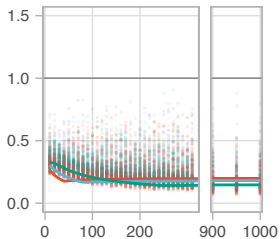
$(\mu, P_A) = (-0.10, 0.00)$



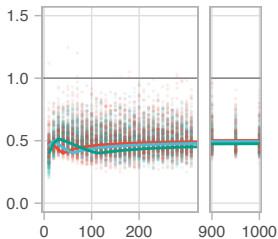
$(\mu, P_A) = (0.00, -0.25)$



$(\mu, P_A) = (0.20, 0.00)$



$(\mu, P_A) = (0.10, 0.25)$



Theoretical γ_{\max}

Community size S