

Name: Somesh Jugalkishor Somani

Enroll No: 1906124

Division: H3 — C Batch

Subject: Web development using JavaScript


Practical No: 10

---

**Aim:** . Develop a program to access height and width properties of browser window

---

**Input: -**

 index.html - Notepad

File Edit Format View Help

<!DOCTYPE html>

<head>

<style>

input {

padding: 5px;

outline: none;

display: grid;

margin-bottom: 10px;

}

button {

padding: 10px;

margin-top: 10px;

background-color: #000;

color: #fff;

transition: ease out;

transition-duration: 200;

}

button:active {

transform: scale(0.98);

}

</style>

</head>

<html>

<body style="padding: 20px">

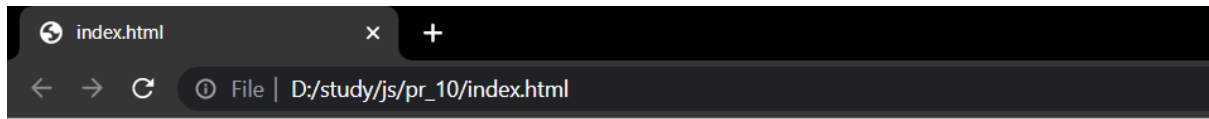
<h1>Practical 10</h1>

<button id="btn" onclick="submit()">Get dimensions</button>

<div id="result"></div>

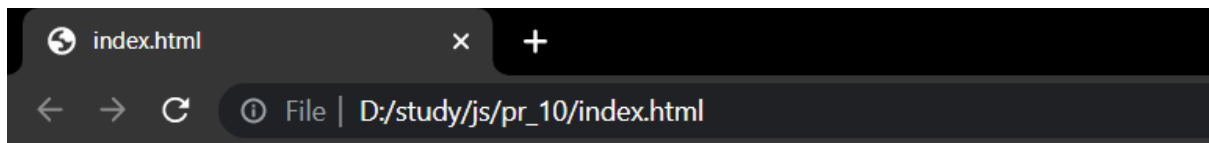
```
<script>
  function submit() {
    var result = document.getElementById("result");
    var p = document.createElement("p");
    p.innerHTML = "The dimesions of window are: ";
    var ol = document.createElement("list");
    var width = document.createElement("li");
    var height = document.createElement("li");
    width.appendChild(
      document.createTextNode("Width of window is: " + window.innerWidth)
    );
    height.appendChild(
      document.createTextNode("Height of window is: " + window.innerHeight)
    );
    ol.appendChild(width);
    ol.appendChild(height);
    result.appendChild(p);
    result.appendChild(ol);
  }
</script>
</body>
</html>
```

**Output: -**



## Practical 10

Get dimesnions



## Practical 10

Get dimesnions

The dimesions of window are:

- Width of window is: 1536
- Height of window is: 754

---

**Conclusion:** In this practical we learnt how to access browser width and height

---