

Week_num2	Previous_week_Revenue	Current_week_revenue	wow_Revenue
53	933134	1201601	28.8%
52	1070439	933134	-12.8%
51	1026549	1070439	4.3%
50	980152	1026549	4.7%
49	1008777	980152	-2.8%
Total	933134	1201601	28.8%

Credit Card Transaction Report

Gold

Silver

Blue

Platinum

Week_Start_Date

All

Total Interest

8M

Amount

46M

Revenue

57M

Count

667K

Q4

Q3

Q2

Q1

F

M

Revenue by Transaction Type

Swipe

36M

Chip

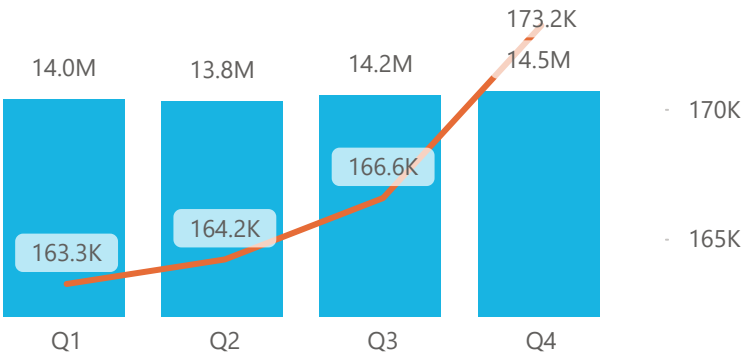
17M

Online

4M

QTR Revenue and Total Transaction Count

Sum of Revenue Sum of total_trans_ct



card_category Sum of Revenue Sum of total_trans_amt Sum of interest_earned

Blue	47188612	37840749	6614173
Gold	2533682	2091362	384755
Platinum	1135608	953314	161629
Silver	5659109	4647596	821923
Total	56517011	45533021	7982480

Revenue by Expenditure Type

Bills

14M

Entertainment

10M

Fuel

10M

Grocery

9M

Food

8M

Travel

6M

Revenue by Job Type

Businessman

18M

White-collar

10M

Selfemployed

9M

Govt

8M

Blue-collar

7M

Retirees

5M

Revenue by Card Category

Blue

47M

Silver

6M

Gold

3M

Platinum

1M

Revenue by Education Type

Graduate

23M

High School

11M

Unknown

9M

Uneducated

8M

Post-Graduate

3M

Doctorate

2M

Credit Card Customer Report

Gold

Silver

Blue

Platinum

Week_Start_Date

All

Total Interest

8M

Income

588M

Revenue

57M

Satisfaction

3.19

Q4

Q3

Q2

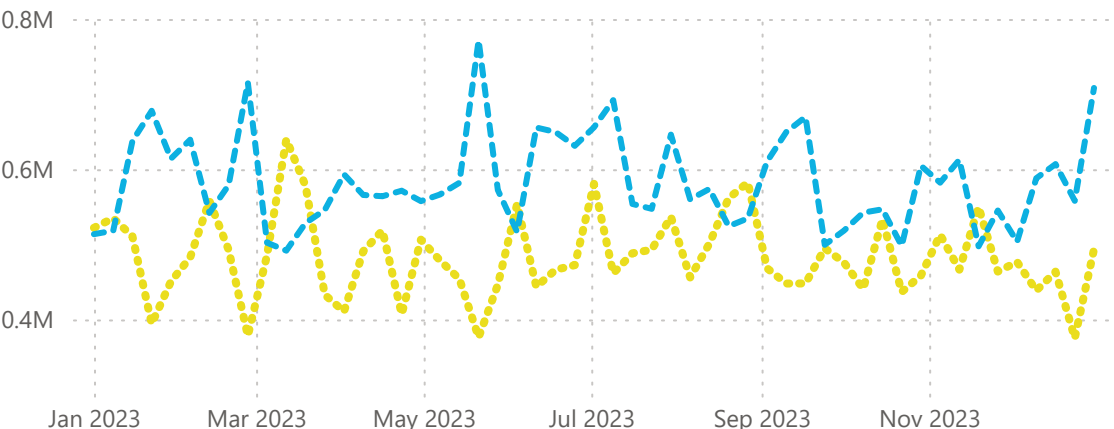
Q1

Swipe

Online

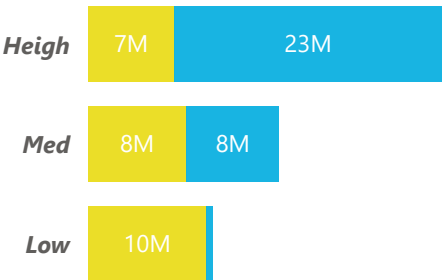
Chip

Revenue on Gender

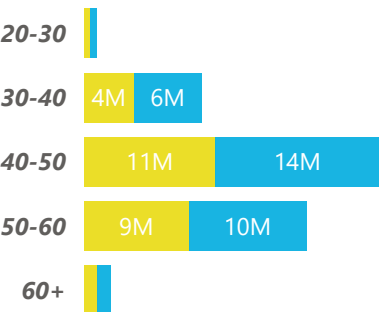


customer_job	Sum of income	Sum of Revenue	Sum of interest_earned
Blue-collar	73516911	7040606	967751
Businessman	190350431	17697472	2584604
Govt	90834727	8335534	1182231
Retirees	49619308	4617448	641692
Selfemployeed	77659931	8542826	1141510
White-collar	105618475	10283124	1464691
Total	587599783	56517011	7982480

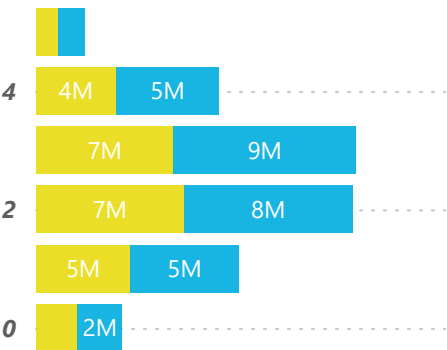
Revenue by Income Group



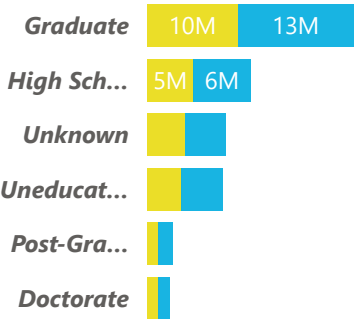
Revenue by Age Group



Revenue by Dependencies



Revenue by Education



Revenue by State

