

Cucumber Report

29-Nov-2023, 10:56:45 pm

Start : Nov 29, 10:56:41.686 pm

End : Nov 29, 10:56:45.026 pm

Duration : 3.340 s

Features

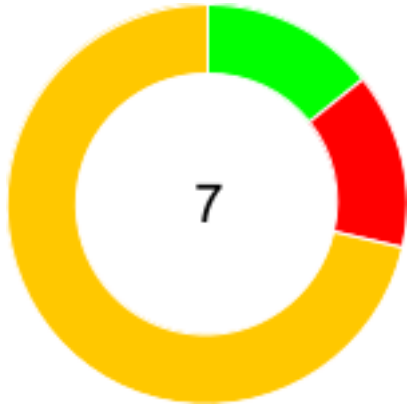
Scenarios

Steps

PASSED - 0
FAILED - 1
SKIPPED - 0

PASSED - 0
FAILED - 1
SKIPPED - 0

PASSED - 1
FAILED - 1
SKIPPED - 5

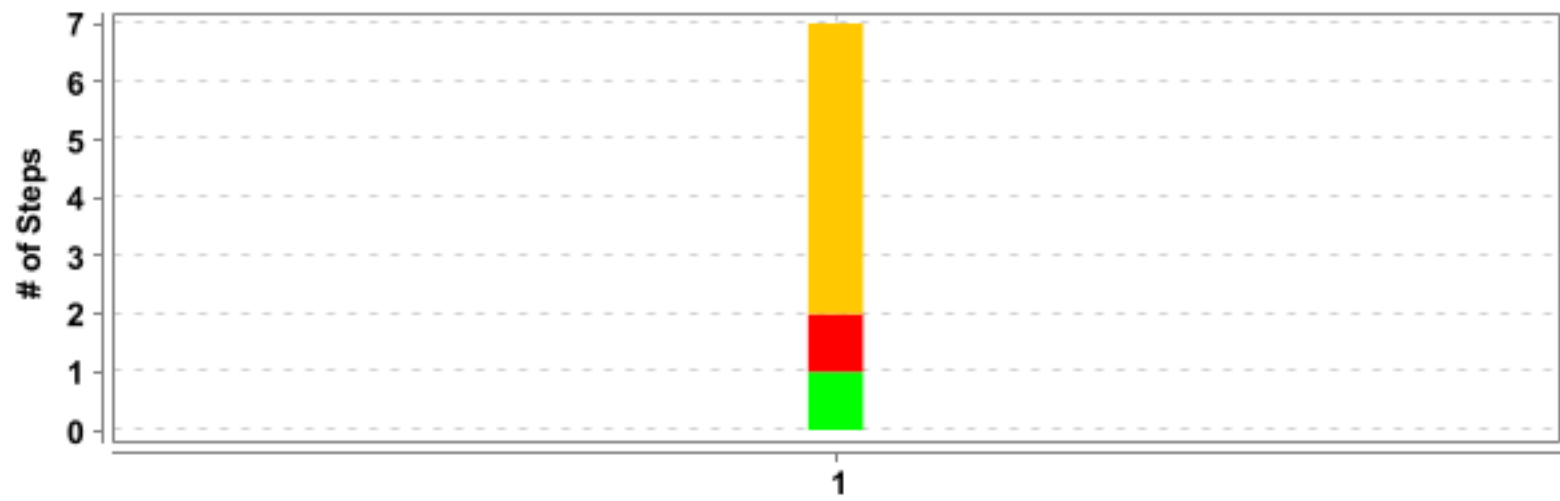


Feature		Scenario				Step			
Name	Duration	T	P	F	S	T	P	F	S
<u>Test Amazon page I want to use this template for my feature file</u>	3.340 s	1	0	1	0	7	1	1	5

<i>Tag</i>	<i>Scenario</i>				<i>Feature</i>			
<i>Name</i>	<i>T</i>	<i>P</i>	<i>F</i>	<i>S</i>	<i>T</i>	<i>P</i>	<i>F</i>	<i>S</i>
<i>@all</i>	1	0	1	0	1	0	1	0





#	Feature Name	T	P	F	S	Duration
1	<u>Test Amazon page I want to use this template for my feature file</u>	1	0	1	0	3.340 s

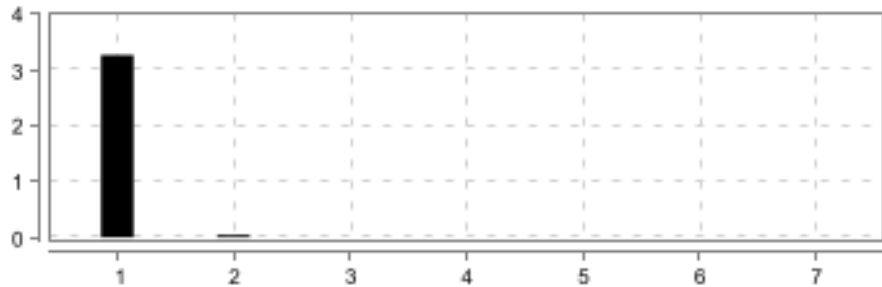



#	Feature Name	Scenario Name	T	P	F	S	Duration
1	Test Amazon page I want to use this template for my feature file	Testing of SignIn Page	7	1	1	5	3.330 s

Test Amazon page I want to use this template for my feature file

FAILED	DURATION - 3.340 s	Scenarios		Steps	
/ 10:56:41.686 pm // 10:56:45.026 pm /		Total - 1		Total - 7	
		Pass - 0		Pass - 1	
		Fail - 1		Fail - 1	
		Skip - 0		Skip - 5	

Testing of SignIn Page

<div>FAILED</div> <div>DURATION - 3.330 s</div>		<div></div>	<div>Steps</div> <div>Total - 7</div> <div>Pass - 1</div> <div>Fail - 1</div> <div>Skip - 5</div>	<div></div>
/ 10:56:41.696 pm // 10:56:45.026 pm /				
Test Amazon page I want to use this template for my feature file				
@all				

#	Step / Hook Details	Status	Duration
1	Given I am on Amazon Homepage	PASSED	3.268 s
2	When I click on signin button	FAILED	0.041 s
	<p>org.openqa.selenium.NoSuchElementException: no such element: Unable to locate element: {"method":"link text","selector":"Sign in"} (Session info: chrome=119.0.6045.160) For documentation on this error, please visit: https://www.selenium.dev/documentation/webdriver/troubleshooting/errors#no-such-element-exception Build info: version: '4.11.0', revision: '040bc5406b' System info: os.name: 'Windows 11', os.arch: 'amd64', os.version: '10.0', java.version: '17.0.9' Driver info: org.openqa.selenium.chrome.ChromeDriver Command: [dd205c3d39bacf11c24cd609cbf38bca, findElement {using=link text, value=Sign in}] Capabilities {acceptInsecureCerts: false, browserName: chrome, browserVersion: 119.0.6045.160, chrome: {chromedriverVersion: 119.0.6045.105 (38c72552c5e..., userDataDir: C:\Users\DELL\AppData\Local..., fedcm:accounts: true, goog:chromeOptions: {debuggerAddress: localhost:64421}, networkConnectionEnabled: false, pageLoadStrategy: normal, platformName: windows, proxy: Proxy(), se:cdp: ws://localhost:64421/devtoo..., se:cdpVersion: 119.0.6045.160, setWindowRect: true, strictFileInteractability: false, timeouts: {implicit: 0, pageLoad: 300000, script: 30000}, unhandledPromptBehavior: dismiss and notify, webauthn:extension:credBlob: true, webauthn:extension:largeBlob: true, webauthn:extension:minPinLength: true, webauthn:extension:prf: true, webauthn:virtualAuthenticators: true} Session ID: dd205c3d39bacf11c24cd609cbf38bca</p> <p>at java.base/jdk.internal.reflect.NativeConstructorAccessorImpl.newInstance0(Native Method) at java.base/jdk.internal.reflect.NativeConstructorAccessorImpl.newInstance(NativeConstructorAccessorImpl.java:77) at java.base/jdk.internal.reflect.DelegatingConstructorAccessorImpl.newInstance(DelegatingConstructorAccessorImpl.java:45) at java.base/java.lang.reflect.Constructor.newInstanceWithCaller(Constructor.java:499) at java.base/java.lang.reflect.Constructor.newInstance(Constructor.java:480)</p>		

#	Step / Hook Details	Status	Duration
	<pre> at org.openqa.selenium.remote.codec.w3c.W3CHttpResponseCodec.createException(W3CHttpResponseCodec.java:200) at org.openqa.selenium.remote.codec.w3c.W3CHttpResponseCodec.decode(W3CHttpResponseCodec.java:133) at org.openqa.selenium.remote.codec.w3c.W3CHttpResponseCodec.decode(W3CHttpResponseCodec.java:52) at org.openqa.selenium.remote.HttpCommandExecutor.execute(HttpCommandExecutor.java:191) at org.openqa.selenium.remote.service.DriverCommandExecutor.invokeExecute(DriverCommandExecutor.java:196) at org.openqa.selenium.remote.service.DriverCommandExecutor.execute(DriverCommandExecutor.java:171) at org.openqa.selenium.remote.RemoteWebDriver.execute(RemoteWebDriver.java:518) at org.openqa.selenium.remote.ElementLocation\$ElementFinder\$2.findElement(ElementLocation.java:165) at org.openqa.selenium.remote.ElementLocation.findElement(ElementLocation.java:59) at org.openqa.selenium.remote.RemoteWebDriver.findElement(RemoteWebDriver.java:355) at org.openqa.selenium.remote.RemoteWebDriver.findElement(RemoteWebDriver.java:349) at steps.amazon_steps.I_click_on_signin_button(amazon_steps.java:24) at ?.I click on signin button(file:///C:/Users/DELL/eclipse-workspace/CucumberProject/Amazon/src/test/java/feature/Amazon.feature:8) </pre> <p>* Not displayable characters are replaced by '?'. </p>		
3	Then I will be on Signin Page and Capture the title of the page	SKIPPED	0.001 s
4	And I entered email id as 'ajthagathan@gmail.com' on the page	SKIPPED	0.000 s
5	Then I clicked on Continue button	SKIPPED	0.000 s
6	And I entered password as 'Amruta@123' on the page	SKIPPED	0.000 s
7	And I click on submit button	SKIPPED	0.001 s