

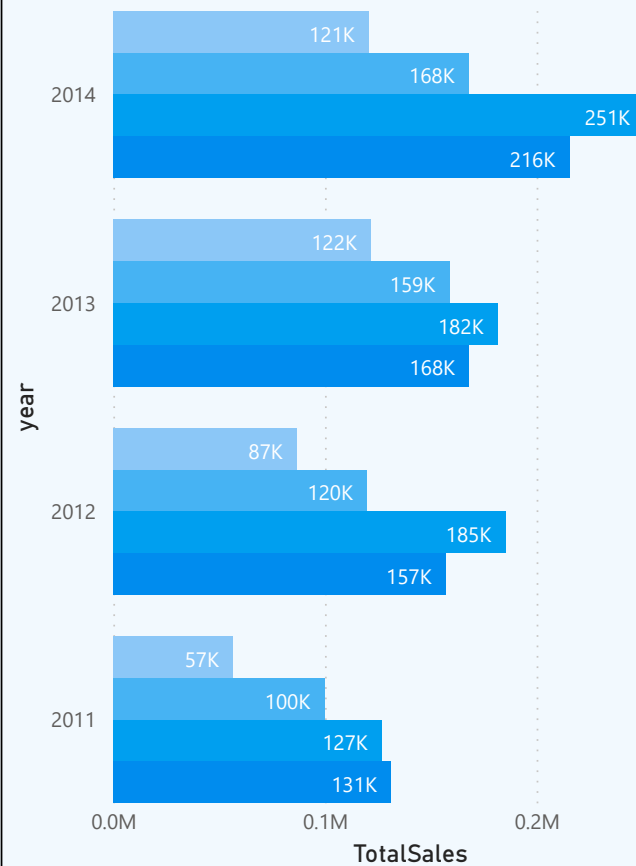


year

SALES DASHBOARD

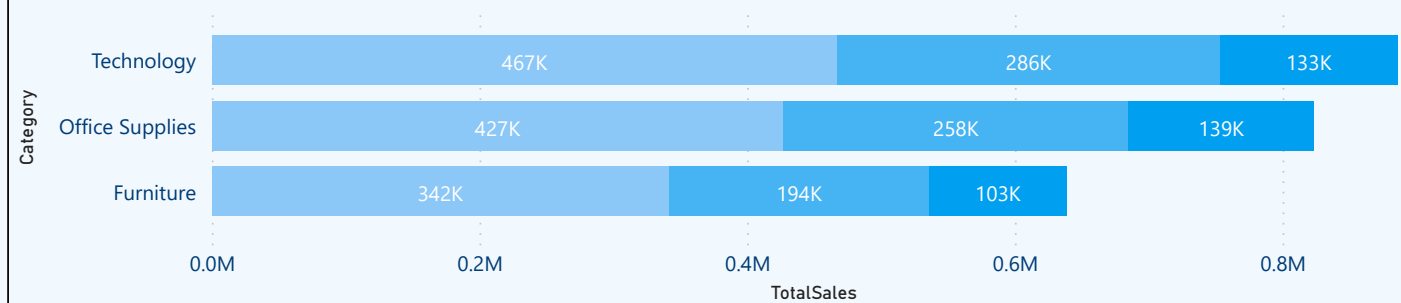
Sales By Year

quater Q1 Q2 Q3 Q4

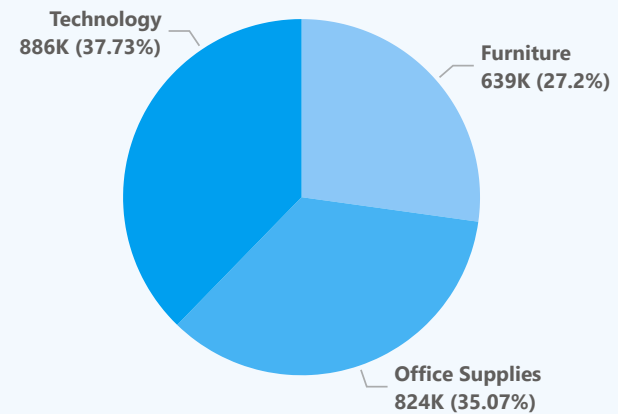


Sales By Category & Segment

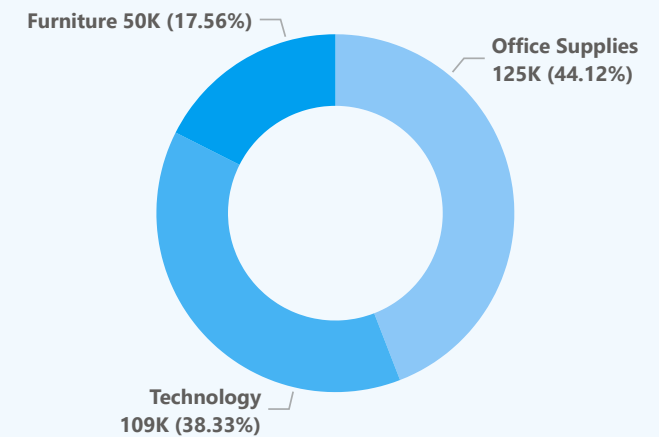
Segment Consumer Corporate Home Office



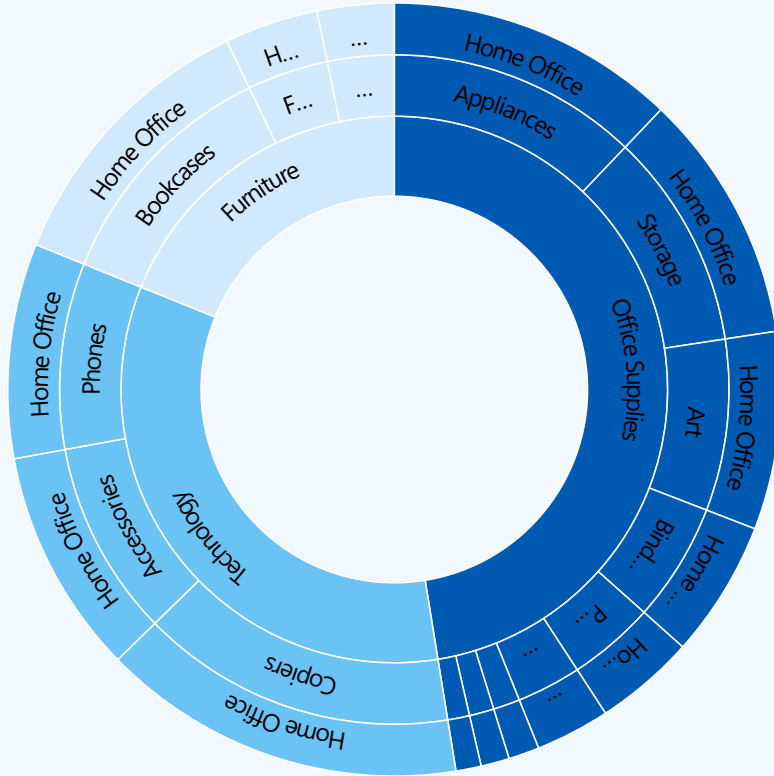
Sales Split By Category



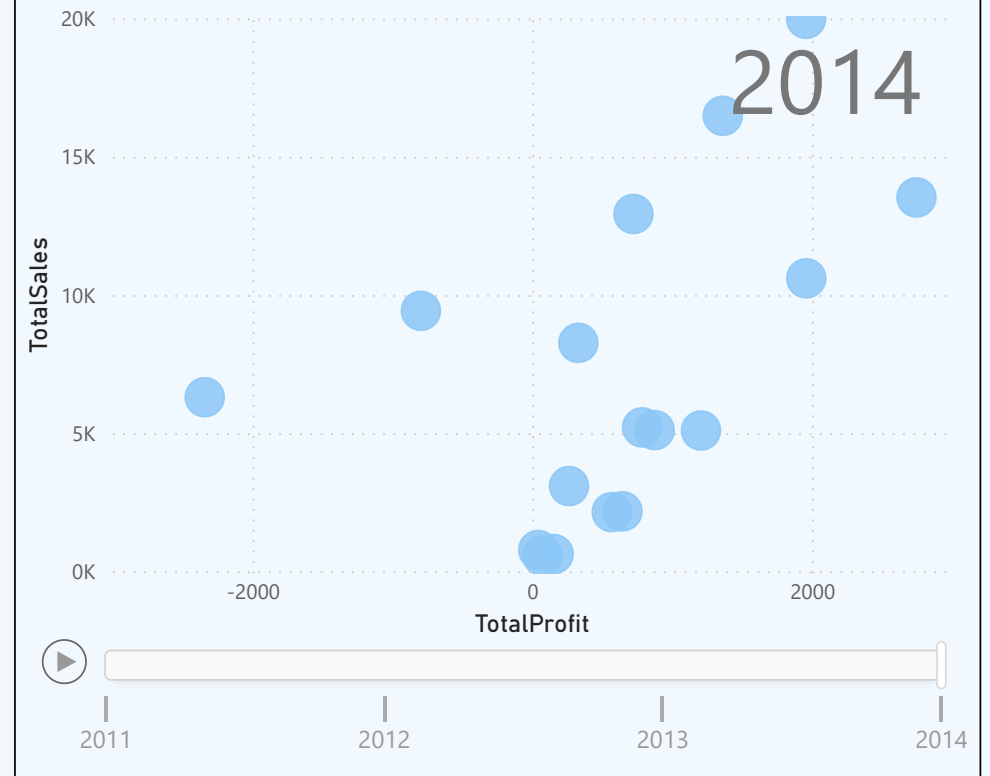
Profit Split By Category



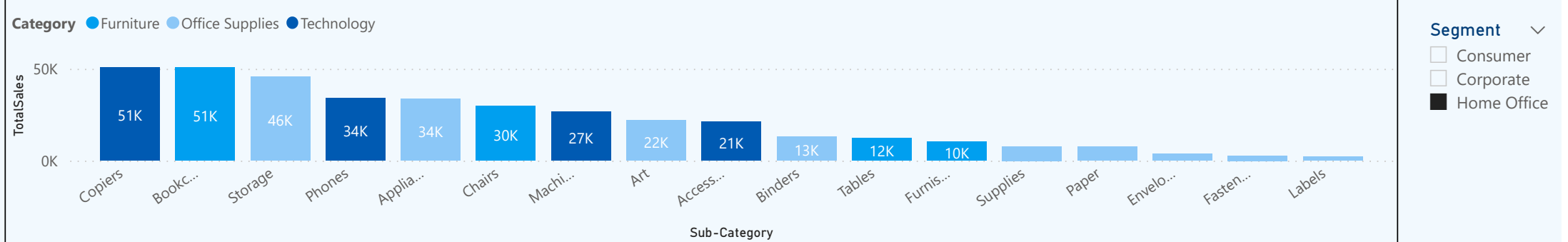
Profit by Category, Sub-Category and Segment



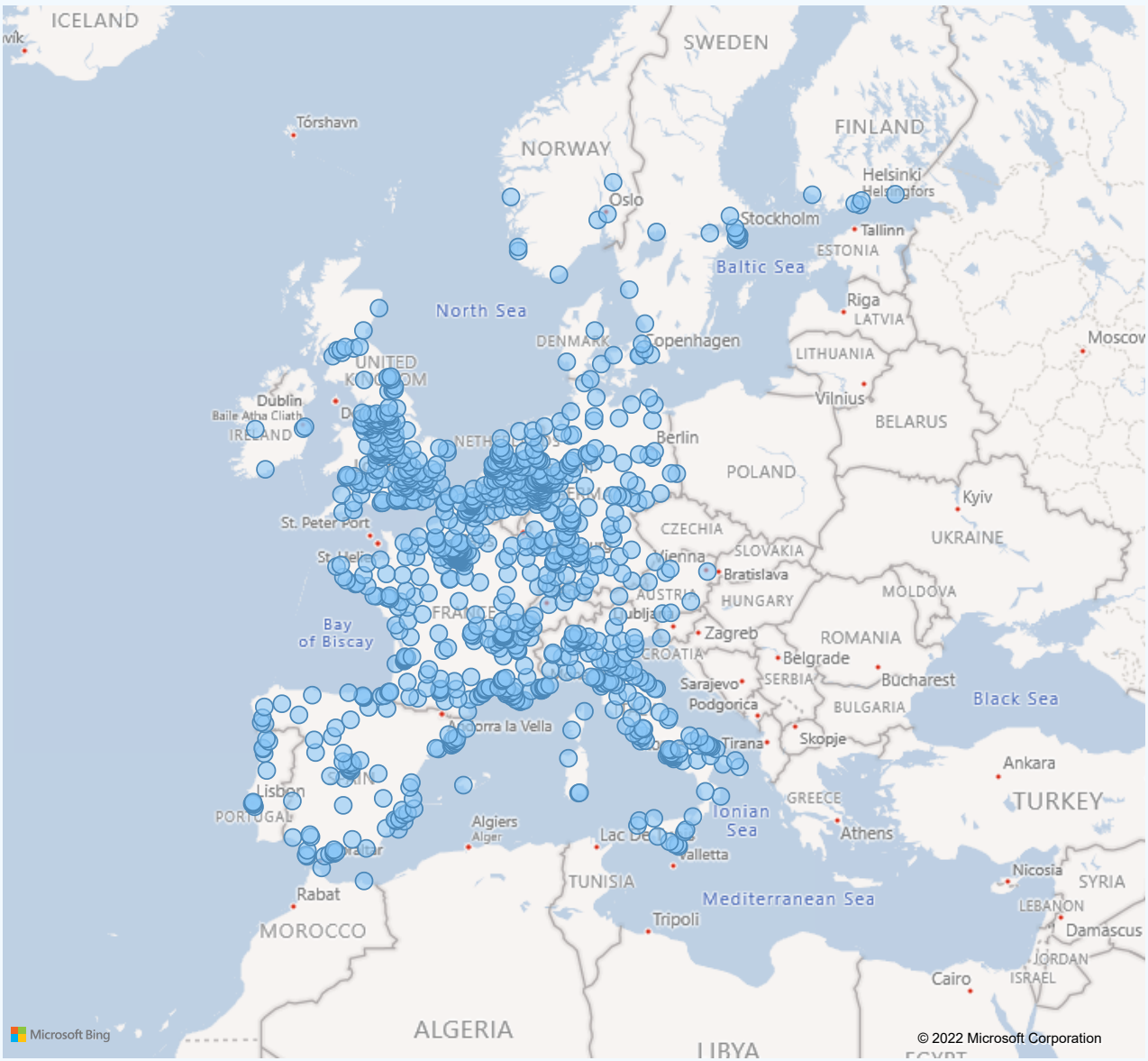
Profit and TotalSales by Sub-Category and year



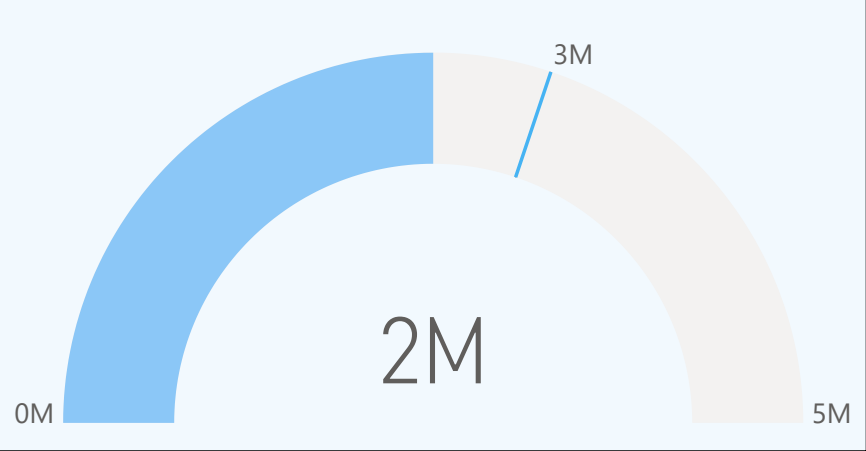
TotalSales by Sub-Category and Category



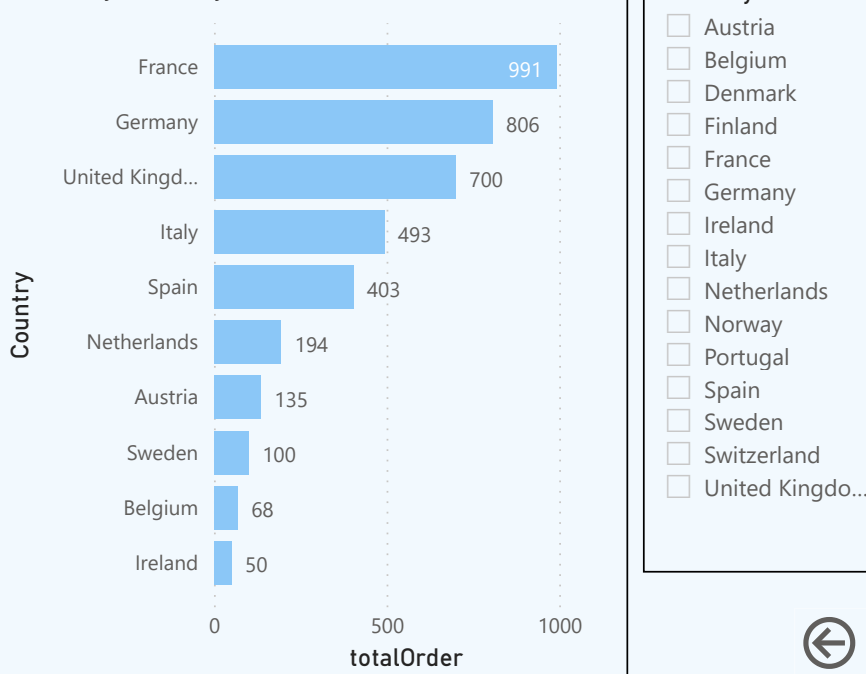
Map By Lat & Long



Total Sales and Target



Order by Country



Category	Ship Mode	year	quarter	TotalSales	TotalProfit	ProfitMargin
Furniture	Economy	2011	Q1	18296	-832	-4.55
Furniture	Economy	2011	Q2	14640	2591	17.70
Furniture	Economy	2011	Q3	19951	2205	11.05
Furniture	Economy	2011	Q4	29405	5821	19.80
Furniture	Economy	2012	Q1	9628	-381	-3.96
Furniture	Economy	2012	Q2	20290	2253	11.10
Furniture	Economy	2012	Q3	31579	4361	13.81
Furniture	Economy	2012	Q4	27250	1782	6.54
Furniture	Economy	2013	Q1	19905	2936	14.75
Furniture	Economy	2013	Q2	23896	652	2.73
Furniture	Economy	2013	Q3	28922	330	1.14
Furniture	Economy	2013	Q4	31663	4993	15.77
Furniture	Economy	2014	Q1	20679	803	3.88
Furniture	Economy	2014	Q2	22197	565	2.55
Furniture	Economy	2014	Q3	39764	4760	11.97
Furniture	Economy	2014	Q4	32936	2562	7.78
Furniture	Economy Plus	2011	Q1	5827	2152	36.93
Furniture	Economy Plus	2011	Q2	4352	572	13.14
Furniture	Economy Plus	2011	Q3	3877	830	21.41
Furniture	Economy Plus	2011	Q4	8213	-436	-5.31
Furniture	Economy Plus	2012	Q1	5567	490	8.80
Furniture	Economy Plus	2012	Q2	12792	-926	-7.24
Furniture	Economy Plus	2012	Q3	12620	642	5.09
Furniture	Economy Plus	2012	Q4	10093	-979	-9.70
Furniture	Economy Plus	2013	Q1	6004	815	13.57
Furniture	Economy Plus	2013	Q2	4843	619	12.78
Furniture	Economy Plus	2013	Q3	10315	1945	18.86
Furniture	Economy Plus	2013	Q4	8335	-480	-5.76
Furniture	Economy Plus	2014	Q1	1496	429	28.68
Furniture	Economy Plus	2014	Q2	12891	-500	-3.88
Furniture	Economy Plus	2014	Q3	14163	-1085	-7.66
Furniture	Economy Plus	2014	Q4	7681	929	12.09
Total				2348482	283240	12.06

Ask a question about your data



Try one of these to get started

top states by total order

top states by total sales

top states by total profit

top countries by total order

top countries by total sales

top countries by total profit

top states by target

top regions by total profit

top segments by total order

show target profit

Show fewer suggestions